# CT05 Series Molded Switch



#### CT05 Series

The CT05 is a molded dry reed switch. It is single-pole, single throw (SPST) type, having normally open ruthenium contacts.

The sensor is a double-ended type and may be actuated with an electromagnet, a permanent magnet or a combination of both.

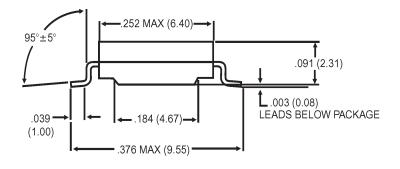
The device is designed for SMD mounting and is available in Gull Wing or J-lead configurations.

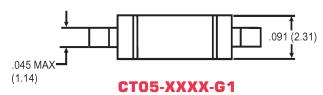
#### **CT05** Series Features

- ◆ Ideal for SMD pick and place
- ◆ Tape and reel packaging
- ♦ 5W rating
- Rugged encapsulation
- Excellent life and reliability

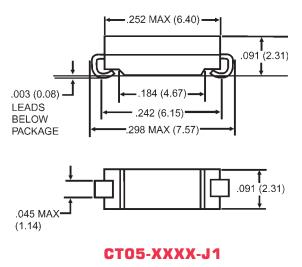
## **Applications:**

- ♦ Proximity Sensor
- Medical Applications
- Hearing Aids
- Pulse Counter





#### Dimensions in Inches (Millimeters)



#### **Test Coil**

The Magnetic sensitivity of the CT05 sensors is defined in a special test coil.

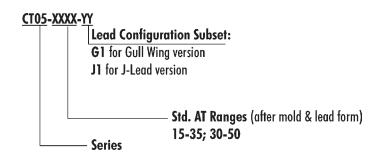
Consult factory for details.

#### **ORDERING INFORMATION**

A complete part number is represented by the digits to the right of the CT05 series prefix followed by a suffix as shown below.

### **Example:** CT05-3050-G1 is

- -- a CT05 sensor (5mm encapsulated switch)
- -- with a sensitivity range from 30 to 50AT
- -- lead ends are formed according the the G1 version
- \* CT05XXXX (0001-1999) without a suffix is a customer special.



# CT05 Series Molded Switch

<b>Model Number</b>		CT05-XXXX-G1	CT05-XXXX-J1
Parameters	Units		
OPERATING CHARACTERISTICS			
Operate Range	AT	15-50	15-50
Release Range	АТ	5-45	5-45
ELECTRICAL CHARACTERISTICS			
Switched Power (max)	W	5	5
Switched Voltage DC (max)	V	140	140
Switched Voltage AC, RMS value (max)	V	100	100
Switched Current DC (max)	mA	350	350
Switched Current AC, RMS value (max)	mA	250	250
Carry Current DC (max)	A	0.5	0.5
Breakdown Voltage (min)	V	230	230
Contact Resistance (initial max)	m $\Omega$	160	160
Contact Resistance (initial typ.)	m $\Omega$	140	140
Insulation Resistance (min)	$M\Omega$	10 <sup>6</sup>	10 <sup>6</sup>
ENVIRONMENTAL RATINGS			
Storage Temperature	°C	-40 to +125	-40 to +125
Operating Temperature	°C	-40 to +125	-40 to +125
Soldering Temperature <sup>1</sup>	°C	260	260
Vibration	G	10	10
Shock	G	100	100

<sup>\*</sup> Specifications are based on standard switch. Contact factory for other possibilities.

# Notes:

<sup>1</sup>Surface mount component processing temperature: 500°F(260°C) max for 1 minute dwell time. Temperature measured on leads where lead exits molded package.