Radial Leaded CapGuard™



Varistor/Capacitor Combination for EMI/Surge Suppression



GENERAL DESCRIPTION

AVX's radial leaded CapGuard™ products are designed to provide both transient voltage protection and EMI/RFI suppression for electronic circuits. CapGuards™ are ideally suited to filter out EMI/RFI noise generated by switch mode power supplies or motors on DC lines or I/O lines in electronic circuits. With multilayer varistor (MLV) utilized in CapGuard product, effective transient voltage protection is achieved to protect sensitive electronics from high voltage transients. The capacitor, on the other hand, absorbs high frequency noise on the line. The MLCC capacitors are designed with temperature stable X7R dielectric, allowing for wide temperature use with good capacitance stability.

GENERAL CHARACTERISTICS

- Operating Temperature: -55 to +125°C
- Working Voltage: 26Vdc, 45Vdc
- Capacitance: 0.47µF, 1µF

FEATURES

- High Capacitance / EMI Filtering
- Bi-Directional Protection
- AEC Q200 qualified
- Multiple Strike Capability
- · Radial, epoxy encapsulated

APPLICATIONS

- EMI filtering with surge protection
- DC motors
- Inductive switching
- Relays
- Power supplies
- I/O Ports
- and more

HOW TO ORDER



21 Size 20

21



Automotive Series

Voltage 26 = 26Vdc45 = 45 Vdc



Energy K = 0.6JF = 0.7J

Capacitance $474 = 0.47 \mu F$ $105 = 1.0 \mu F$

474

M **Tolerance** $M = \pm 20\%$

Leads R = RoHS Compliant

R



Blank = Bulk TR1 = T&R Standard 1 TR2 = T&R Standard 2



ELECTRICAL CHARACTERISTICS

AVX Part Number	V _{W DC}	V _{W AC}	V_{B}	Vc	I _{vc}	ار	E _T	E _{LD}	I _P	Cap	Tol	V_{JUMP}
CG21AS26F474MR	26.0	18.0	33.0±10%	54	1	15	0.7	1.5	200	0.47	±20%	27.5
CG21AS26F105MR	26.0	18.0	33.0±10%	54	1	15	0.7	1.5	200	1	±20%	27.5
CG21AS45K474MR	45.0	35.0	56.0±10%	90	1	15	0.6	1.25	200	0.47	±20%	48
CG21AS45K105MR	45.0	35.0	56.0±10%	90	1	15	0.6	1.25	200	1	±20%	48

V_w(DC) DC Working Voltage [V] $V_w(AC)$ AC Working Voltage [V]

Typical Breakdown Votage [V @ 1mA_{DC}]

Clamping Voltage [V @ I_{IV}] Test Current for V_c

Maximum leakage current at the working voltage [µA]

Transient Energy Rating [J, 10x1000µS] E_{LD}

Load Dump Energy (x10) [J] Peak Current Rating [A, 8x20µS]

Cap Typical capacitance [pF] @ frequency specified and 0.5V_{BMS} Tol

Capacitance tolerance [%] from Typ value

 V_{Jump} Jump Start (V)



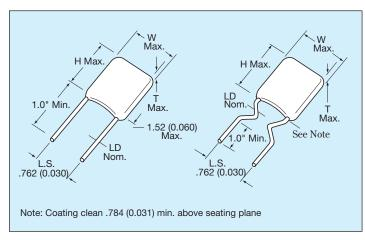
Radial Leaded CapGuard™



mm (inches)

Varistor/Capacitor Combination for EMI/Surge Suppression

PHYSICAL DIMENSIONS

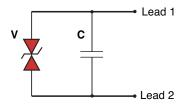


Drawings are for illustrative purposes only.

Actual lead form shape could vary within stated tolerances based on body size.

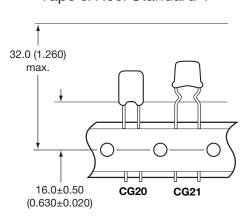
AVX Style Width Height Thickness Lead Lead (W (H) Spacing Diameter (T) 5.99 Max. 7.49 Max. 4.5 Max. (0.177) 0.508 CG20 (0.236) (0.295)(0.100)(0.020)7.49 Max (0.295) 5.99 Max 4.5 Max 0.508 (0.020) 5.08 (0.200) CG21 (0.236)(0.177)

Schematic Diagram



TAPE & REEL PACKAGING OPTIONS

Tape & Reel Standard 1



TR2Tape & Reel Standard 2

