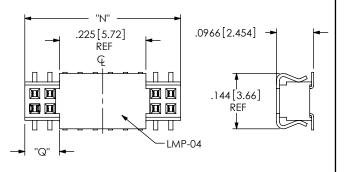



## revision bf

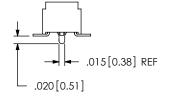
FIG 3
-P: PICK & PLACE PAD
AVAILABLE ON POSITIONS 7 THRU 50 ONLY



NOTE: "N" = USED MEASURED DIMENSION (REF) "Q" =  $\{("N" - .225[5.72]) / 2\} \pm .020[.51]$ 

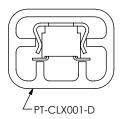
### FIG 5 -A: MOLDED ALIGNMENT PIN

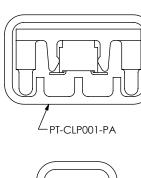


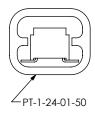


### -PACKAGING (SEE NOTE 4)

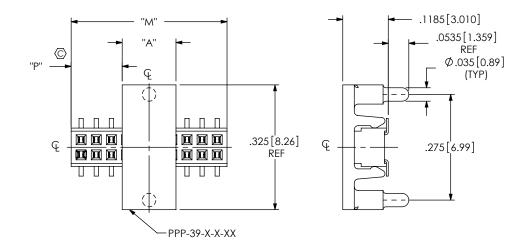
| TABLE 2<br>(INCLUDES -D & -D-BE) |               |       |  |
|----------------------------------|---------------|-------|--|
| OPTION                           | TUBE          | PLUG  |  |
|                                  |               |       |  |
| -P, -A-P                         | PT-CLX001-D   | TP-33 |  |
| -PA                              | PT-CLP001-PA  | TP-09 |  |
| -NONE<br>-A, -A-K,<br>-K         | PT-1-24-01-50 | TP-33 |  |







# -PA: PICK & PLACE PAD WITH ALIGNMENT PINS

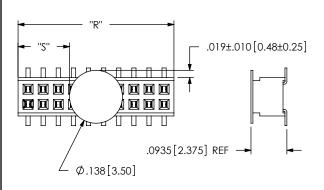


| TABLE 1   |                |                               |                             |  |
|-----------|----------------|-------------------------------|-----------------------------|--|
| POS / ROW | "A"            | "M"                           | "P"                         |  |
|           |                |                               |                             |  |
| 4-15      | .140[3.58] REF | LISED MEASURED DIMENSION/BEE  | (/"\A" "A") / 2) + 010[ 25] |  |
| 16-50     | .280[7.11] REF | USED MEASURED DIMENSION (REF) | {("M" - "A") / 2}±.010[.25] |  |

| TABLE 3   |       |                |  |
|-----------|-------|----------------|--|
| POSITIONS |       | PAD            |  |
| EVEN      | 4-14  | PPP-39-E-4-15  |  |
|           | 16-50 | PPP-39-E-16-50 |  |
| ODD       | 5-15  | PPP-39-O-4-15  |  |
|           | 17-49 | PPP-39-0-16-50 |  |

F:\DWG\MISC\MKTG\CLM-1XX-XX-D-XX-MKT.SLDDRW

### FIG 6 -K: POLYAMIDE FILM PAD AVAILABLE ON POSITIONS 7 THRU 50 ONLY



NOTE: "R" = USED MEASURED DIMENSION (REF)
"S" = {("R" - .138[3.50]) / 2} ±.020[.51]

#### PROPRIETARY NOTE

THIS DOCUMENT CONTAINS INFORMATION CONFIDENTIAL AND PROPRIETARY 10 SAMTEC, INC. AND SHALL NOT BE REPRODUCED OR TRANSFERRED TO OTHER DOCUMENTS OR DISCLOSED TO OTHERS OR USED FOR ANY PURPOSE OTHER THAN THAT WHICH IT WAS OBTAINED WITHOUT THE EXPRESSED WRITTEN CONSENT OF SAMTEC, INC.

DO NOT SCALE DRAWING

SHEET SCALE: 4:1



520 PARK EAST BLVD, NEW ALBANY, IN 47150 PHONE: 812-944-6733 FAX: 812-948-5047 e-Mail info@SAMTEC.com code 55322

DESCRIPTION:

LOW PROFILE 1MM x 1MM DOUBLE ROW BODY

WG. NO.

CLM-1XX-XX-XX-D-XX

BY: G. PURVIS 08/10/94 SHEET 2 OF 2