Cree® XLamp® CXA1820 LED



PRODUCT DESCRIPTION

The XLamp®CXA1820LED array expands Cree's family of high-flux, multi-die arrays, offering high performance in an easy-to-use platform. With XLamp LED lighting-class reliability, the CXA1820's uniform emitting surface enables both directional and non-directional lighting applications and luminaire designs. Available in 2-step, 3-step and 4-step color consistency, and featuring a 12-mm optical source, the CXA1820 brings new levels of flux and efficacy to this form factor.

The CX Family LED Design Guide

provides basic information on the requirements to use the CXA1820 LED successfully in luminaire designs.

FEATURES

- Available in 4-step, 3-step and 2-step EasyWhite[®] bins at 2700 K, 3000 K, 3500 K, 4000 K & 5000 K CCT and 4-step EasyWhite bins at 5700 K & 6500 K CCT
- Available in ANSI white bins at 4000 K, 5000 K, 5700 K & 6500 K CCT
- Available in 70-, 80-, 90- and 93-minimum CRI options
- Forward voltage option: 36-V class
- 85 °C binning and characterization
- Maximum drive current: 1050 mA
- 115° viewing angle, uniform chromaticity profile
- Top-side solder connections
- Thermocouple attach point
- NEMA SSL-3 2011 standard flux bins

- RoHS- and REACh-compliant
- UL[®] recognized component (E349212)

TABLE OF CONTENTS

Characteristics	2
Operating Limits	2
Flux Characteristics, EasyWhite® Order	
Codes and Bins	3
Flux Characteristics, ANSI White Order	
Codes and Bins	6
Relative Spectral Power Distribution	7
Electrical Characteristics	7
Relative Luminous Flux	8
Typical Spatial Distribution	9
Performance Groups - Brightness	9
Performance Groups - Chromaticity	10
Cree EasyWhite® Bins Plotted on the	
1931 CIE Color Space	13
Cree ANSI White Bins Plotted on the	
1931 CIE Color Space	13
Bin and Order Code Formats	. 14
Mechanical Dimensions	. 14
Thermal Design	15
Notes	16
Packaging	. 17

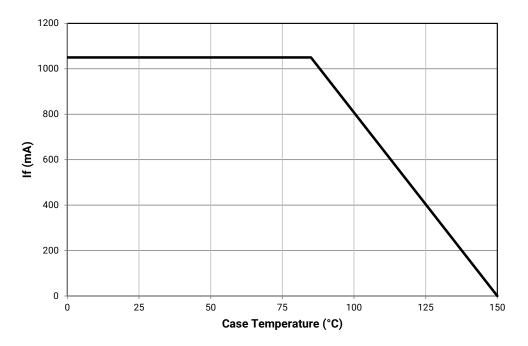
CHARACTERISTICS

Characteristics	Unit	Minimum	Typical	Maximum
Viewing angle (FWHM)	degrees		115	
ESD withstand voltage (HBM per Mil-Std-883D)	V			8000
DC forward current	mA			1050*
Reverse current	mA			0.1
Forward voltage (@ 550 mA, 85 °C)	V		36.2	
Forward voltage (@ 550 mA, 25 °C)	V			42

* Refer to the Operating Limits section.

OPERATING LIMITS

The maximum current rating of the CXA1820 is dependent on the case temperature (Tc) when the LED has reached thermal equilibrium under steady-state operation. The graph shown below assumes that the system design employs good thermal management (thermal interface material and heat sink) and may vary when poor thermal management is employed. Please refer to the Mechanical Dimensions section on page 14 for the location of the Tc measurement point.





FLUX CHARACTERISTICS, EASYWHITE[®] ORDER CODES AND BINS (I_F = 550 mA, T_J = 85 °C)

The following table provides order codes for XLamp CXA1820 LEDs. For a complete description of the order code nomenclature, please see the Bin and Order Code Formats section (page 13).

Nominal	С	RI	Minin	num Lumino	ous Flux		2-Step		3-Step	4-Step				
CCT	Min	Тур	Group	Flux (lm) @ 85 °C	Flux (lm) @ 25 °C*	Group	Order Code	Group	Order Code	Group	Order Code			
			Q4	2260	2560						CXA1820-0000- 000N00Q465F			
	70 75	70 75	R2	2420	2741					65F	CXA1820-0000- 000N00R265F			
(500 K			R4	2600	2916						CXA1820-0000- 000N00R465F			
6500 K				Q2	2100	2379						CXA1820-0000- 000N0HQ265F		
	80		Q4	2260	2560					65F	CXA1820-0000- 000N0HQ465F			
			R2	2420	2741						CXA1820-0000- 000N0HR265F			
	70 75	70 75			Q4	2260	2560						CXA1820-0000- 000N00Q457F	
			75	R2	2420	2741					57F	CXA1820-0000- 000N00R257F		
5700 K			R4	2600	2916						CXA1820-0000- 000N00R457F			
5700 K			Q2	2100	2379						CXA1820-0000- 000N0HQ257F			
	80		Q4	2260	2560					57F	CXA1820-0000- 000N0HQ457F			
			R2	2420	2741						CXA1820-0000- 000N0HR257F			
						Q4	2260	2560		CXA1820-0000- 000N00Q450H				CXA1820-0000- 000N00Q450F
	70	75	R2	2420	2741	50H	CXA1820-0000- 000N00R250H			50F	CXA1820-0000- 000N00R250F			
			R4	2600	2916		CXA1820-0000- 000N00R450H				CXA1820-0000- 000N00R450F			
			Q2	2100	2379		CXA1820-0000- 000N0HQ250H		CXA1820-0000- 000N0HQ250G		CXA1820-0000- 000N0HQ250F			
5000 K	80		Q4	2260	2560	50H	CXA1820-0000- 000N0HQ450H	50G	CXA1820-0000- 000N0HQ450G	50F	CXA1820-0000- 000N0HQ450F			
			R2	2420	2741		CXA1820-0000- 000N0HR250H		CXA1820-0000- 000N0HR250G		CXA1820-0000- 000N0HR250F			
			P2	1830	2073		CXA1820-0000- 000N0UP250H				CXA1820-0000- 000N0UP250F			
	90	95	P4	1965	2226	50H	CXA1820-0000- 000N0UP450H	50G	CXA1820-0000- 000N0UP450G	50F	CXA1820-0000- 000N0UP450F			
		90 95	Q2	2100	2379		CXA1820-0000- 000N0UQ250H		CXA1820-0000- 000N0UQ250G		CXA1820-0000- 000N0UQ250F			

Notes

Cree maintains a tolerance of ±7% on flux and power measurements, ±0.005 on chromaticity (CCx, CCy) measurements and a tolerance of ±2 on CRI measurements. See the Measurements section (page 16).

• Cree XLamp CXA1820 LED order codes specify only a minimum flux bin and not a maximum. Cree may ship reels in flux bins higher than the minimum specified by the order code without advance notice. Shipments will always adhere to the chromaticity bin restrictions specified by the order code.

* Flux values @ 25 °C are calculated and for reference only.

Nominal	С	RI	Minin	num Lumino	ous Flux		2-Step	3-Step		4-Step	
CCT	Min	Тур	Group	Flux (lm) @ 85 °C	Flux (lm) @ 25 °C*	Group	Order Code	Group	Order Code	Group	Order Code
	70 75		Q4	2260	2560		CXA1820-0000- 000N00Q440H				CXA1820-0000- 000N00Q440F
		75	R2	2420	2741	40H	CXA1820-0000- 000N00R240H			40F	CXA1820-0000- 000N00R240F
			R4	2600	2916		CXA1820-0000- 000N00R440H				CXA1820-0000- 000N00R440F
			Q2	2100	2379		CXA1820-0000- 000N0HQ240H		CXA1820-0000- 000N0HQ240G		CXA1820-0000- 000N0HQ240F
4000 K	80		Q4	2260	2560	40H	CXA1820-0000- 000N0HQ440H	40G	CXA1820-0000- 000N0HQ440G	40F	CXA1820-0000- 000N0HQ440F
			R2	2420	2741		CXA1820-0000- 000N0HR240H		CXA1820-0000- 000N0HR240G		CXA1820-0000- 000N0HR240F
			N4	1710	1937		CXA1820-0000- 000N0UN440H				CXA1820-0000- 000N0UN440F
	90	95	P2	1830	2073 40H 2226	40H	CXA1820-0000- 000N0UP240H	40G	CXA1820-0000- 000N0UP240G	40F	CXA1820-0000- 000N0UP240F
			P4	1965		CXA1820-0000- 000N0UP440H		CXA1820-0000- 000N0UP440G		CXA1820-0000- 000N0UP440F	
		80	Q2	2100	2379		CXA1820-0000- 000N00Q235H	35G			CXA1820-0000- 000N00Q235F
	80		Q4	2260	2560	35H	CXA1820-0000- 000N00Q435H		CXA1820-0000- 000N00Q435G	35F	CXA1820-0000- 000N00Q435F
3500 K			R2	2420	2741		CXA1820-0000- 000N00R235H		CXA1820-0000- 000N00R235G		CXA1820-0000- 000N00R235F
3300 K			N2	1590	1801		CXA1820-0000- 000N0YN235H				CXA1820-0000- 000N0YN235F
	93	95	N4	1710	1937	35H	CXA1820-0000- 000N0YN435H	35G	CXA1820-0000- 000N0YN435G	35F	CXA1820-0000- 000N0YN435F
			P2	1830	2073		CXA1820-0000- 000N0YP235H		CXA1820-0000- 000N0YP235G		CXA1820-0000- 000N0YP235F
			P4	1965	2226		CXA1820-0000- 000N00P430H		CXA1820-0000- 000N00P430G		CXA1820-0000- 000N00P430F
	80		Q2	2100	2379	30H	CXA1820-0000- 000N00Q230H	30G	CXA1820-0000- 000N00Q230G	30F	CXA1820-0000- 000N00Q230F
3000 K			Q4	2260	2535		CXA1820-0000- 000N00Q430H		CXA1820-0000- 000N00Q430G		CXA1820-0000- 000N00Q430F
3000 K			M4	1485	1682		CXA1820-0000- 000N0YM430H				CXA1820-0000- 000N0YM430F
	93	95	N2	1590	1801	30H	CXA1820-0000- 000N0YN230H	30G	CXA1820-0000- 000N0YN230G	30F	CXA1820-0000- 000N0YN230F
			N4	1710	1937		CXA1820-0000- 000N0YN430H		CXA1820-0000- 000N0YN430G		CXA1820-0000- 000N0YN430F

FLUX CHARACTERISTICS, EASYWHITE[®] ORDER CODES AND BINS (I_F = 550 mA, T₁ = 85 °C) - CONTINUED

Notes

- Cree maintains a tolerance of ±7% on flux and power measurements, ±0.005 on chromaticity (CCx, CCy) measurements and a tolerance of ±2 on CRI measurements. See the Measurements section (page 16).
- Cree XLamp CXA1820 LED order codes specify only a minimum flux bin and not a maximum. Cree may ship reels in flux bins higher than the minimum specified by the order code without advance notice. Shipments will always adhere to the chromaticity bin restrictions specified by the order code.
- * Flux values @ 25 °C are calculated and for reference only.

Nominal	С	RI	Minimum Luminous Flux			2-Step		3-Step		4-Step												
COT	Min	Тур	Group	Flux (lm) @ 85 °C	Flux (lm) @ 25 °C*	Group	Order Code	Group	Order Code	Group	Order Code											
	80		P4	1965	2226		CXA1820-0000- 000N00P427H		CXA1820-0000- 000N00P427G		CXA1820-0000- 000N00P427F											
		80	80	80	80	80		Q2	2100	2379	27H	CXA1820-0000- 000N00Q227H	27G	CXA1820-0000- 000N00Q227G	27F	CXA1820-0000- 000N00Q227F						
0700 //			Q4	2260	2535		CXA1820-0000- 000N00Q427H		CXA1820-0000- 000N00Q427G		CXA1820-0000- 000N00Q427F											
2700 K	93 95	93 95	93 95	93 9										M2	1380	1563		CXA1820-0000- 000N0YM227H				CXA1820-0000- 000N0YM227F
					93 95	M4	1485	1682	27H	CXA1820-0000- 000N0YM427H	27G	CXA1820-0000- 000N0YM427G	27F	CXA1820-0000- 000N0YM427F								
			N2	N2	1590	1801		CXA1820-0000- 000N0YN227H		CXA1820-0000- 000N0YN227G		CXA1820-0000- 000N0YN227F										

FLUX CHARACTERISTICS, EASYWHITE[®] ORDER CODES AND BINS (I_F = 550 mA, T₁ = 85 °C) - CONTINUED

Notes

- Cree maintains a tolerance of ±7% on flux and power measurements, ±0.005 on chromaticity (CCx, CCy) measurements and a tolerance of ±2 on CRI measurements. See the Measurements section (page 16).
- Cree XLamp CXA1820 LED order codes specify only a minimum flux bin and not a maximum. Cree may ship reels in flux bins higher than the minimum specified by the order code without advance notice. Shipments will always adhere to the chromaticity bin restrictions specified by the order code.
- * Flux values @ 25 °C are calculated and for reference only.



FLUX CHARACTERISTICS, ANSI WHITE ORDER CODES AND BINS (I_F = 550 mA, T_J = 85 °C)

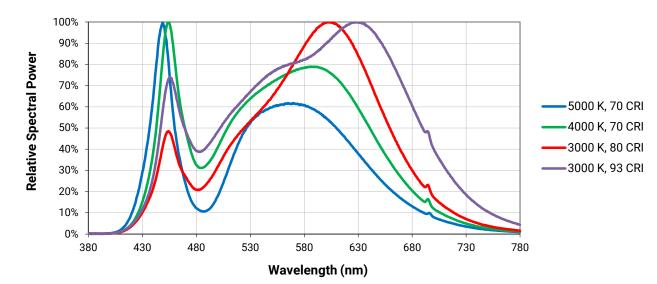
The following table provides order codes for XLamp CXA1820 LEDs. For a complete description of the order code nomenclature, please see the Bin and Order Code Formats section (page 13).

Nominal	C	RI	М	inimum Luminous	Flux		
CCT	Min	Тур	Group	Flux (lm) @ 85 °C	Flux (lm) @ 25 °C*	Chromaticity Regions	Order Code
			Q4	2260	2560		CXA1820-0000-000N00Q40E1
	70	75	R2	2420	2741	1A0, 1B0, 1C0, 1D0, 65F	CXA1820-0000-000N00R20E1
6500 K			R4	2600	2916		CXA1820-0000-000N00R40E1
0500 K			Q2	2100	2379		CXA1820-0000-000N0HQ20E1
	80		Q4	2260	2560	1A0, 1B0, 1C0, 1D0, 65F	CXA1820-0000-000N0HQ40E1
			R2	2420	2741		CXA1820-0000-000N0HR20E1
			Q4	2260	2560		CXA1820-0000-000N00Q40E2
	70	75	R2	2420	2741	2A0, 2B0, 2C0, 2D0, 57F	CXA1820-0000-000N00R20E2
5700 K			R4	2600	2916		CXA1820-0000-000N00R40E2
5700 K			Q2	2100	2379		CXA1820-0000-000N0HQ20E2
	80		Q4	2260	2560	2A0, 2B0, 2C0, 2D0, 57F	CXA1820-0000-000N0HQ40E2
			R2	2420	2741		CXA1820-0000-000N0HR20E2
			Q4	2260	2560		CXA1820-0000-000N00Q40E3
	70	75	R2	2420	2741	3A0, 3B0, 3C0, 3D0, 50F	CXA1820-0000-000N00R20E3
5000 K			R4	2600	2916		CXA1820-0000-000N00R40E3
5000 K			Q2	2100	2379		CXA1820-0000-000N0HQ20E3
	80		Q4	2260	2560	3A0, 3B0, 3C0, 3D0, 50F	CXA1820-0000-000N0HQ40E3
			R2	2420	2741		CXA1820-0000-000N0HR20E3
			Q4	2260	2560		CXA1820-0000-000N00Q40E5
4000 K	K 70	ок 70 75	R2	2420	2741	5A0, 5B0, 5C0, 5D0, 40F	CXA1820-0000-000N00R20E5
			R4	2600	2916		CXA1820-0000-000N00R40E5

Notes

- Cree maintains a tolerance of ±7% on flux and power measurements, ±0.005 on chromaticity (CCx, CCy) measurements and a tolerance of ±2 on CRI measurements. See the Measurements section (page 16).
- Cree XLamp CXA1820 LED order codes specify only a minimum flux bin and not a maximum. Cree may ship reels in flux bins higher than the minimum specified by the order code without advance notice. Shipments will always adhere to the chromaticity bin restrictions specified by the order code.
- * Flux values @ 25 °C are calculated and for reference only.

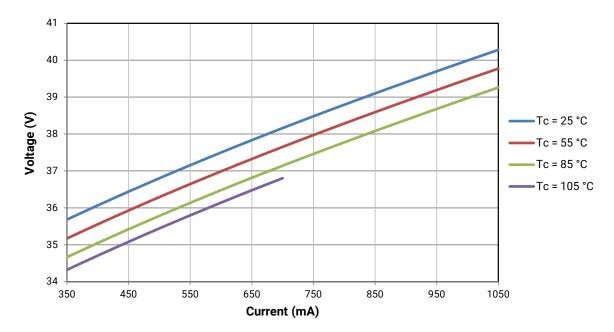
RELATIVE SPECTRAL POWER DISTRIBUTION



The following graph is the result of a series of pulsed measurements at 550 mA and TJ = 85 °C.

ELECTRICAL CHARACTERISTICS

The following graph is the result of a series of steady-state measurements.



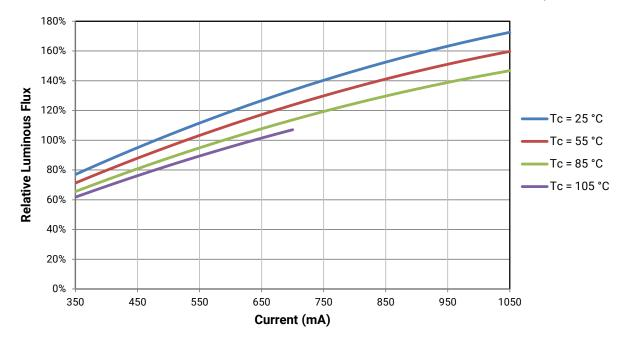


RELATIVE LUMINOUS FLUX

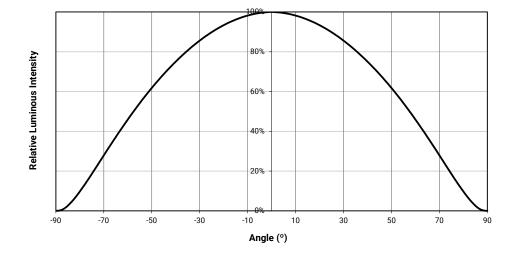
The relative luminous flux values provided below are the ratio of:

- · Measurements of CXA1820 at steady-state operation at the given conditions, divided by
- Flux measured during binning, which is a pulsed measurement at 550 mA at T₁ = 85 °C.

For example, at steady-state operation of Tc = 55 °C, I_F = 850 mA, the relative luminous flux ratio is 140% in the chart below. A CXA1820 LED that measures 2100 Im during binning will deliver 2940 Im (2100 * 1.4) at steady-state operation of Tc = 55 °C, I_F = 850 mA.



TYPICAL SPATIAL DISTRIBUTION



PERFORMANCE GROUPS - BRIGHTNESS (I_F = 550 mA, T_J = 85 °C)

XLamp CXA1820 LEDs are tested for luminous flux and placed into one of the following bins.

Group Code	Minimum Luminous Flux	Maximum Luminous Flux
M2	1380	1485
M4	1485	1590
N2	1590	1710
N4	1710	1830
P2	1830	1965
P4	1965	2100
Q2	2100	2260
Q4	2260	2420
R2	2420	2600
R4	2600	2780
S2	2780	2990



PERFORMANCE GROUPS - CHROMATICITY (T_J = 85 °C)

XLamp CXA1820 LEDs are tested for chromaticity and placed into one of the regions defined by the following bounding coordinates.

EasyV	Vhite Color Ter	nperatures – 2	-Step
Code	ССТ	x	у
		0.3429	0.3507
50H	5000 K	0.3434	0.3571
50H	2000 K	0.3475	0.3604
		0.3469	0.3539
		0.3784	0.3741
40H	4000 K	0.3804	0.3818
40⊓	4000 K	0.3867	0.3857
		0.3844	0.3778
		0.4030	0.3857
35H	3500 K	0.4061	0.3941
300	3200 K	0.4132	0.3976
		0.4099	0.3890
		0.4291	0.3973
30H	3000 K	0.4333	0.4062
3011	3000 K	0.4395	0.4084
		0.4351	0.3994
		0.4528	0.4046
27H	2700 K	0.4578	0.4138
2/H	2700 K	0.4638	0.4152
		0.4586	0.4060

	EasyWhite Color Temperatures – 3-Step Ellipse								
Din Cada	OOT	Center	Point	Major Axis	Minor Axis	Rotation Angle			
Bin Code	ССТ	x	у	а	b	(°)			
50G	5000 K	0.3447	0.3553	0.00840	0.00312	65.0			
40G	4000 K	0.3818	0.3797	0.00939	0.00402	53.7			
35G	3500 K	0.4073	0.3917	0.00927	0.00414	54.0			
30G	3000 K	0.4338	0.4030	0.00834	0.00408	53.2			
27G	2700 K	0.4577	0.4099	0.00834	0.00420	48.5			



PERFORMANCE GROUPS - CHROMATICITY (T_J = 85 °C) - CONTINUED

EasyV	Vhite Color Ten	nperatures – 4	-Step
Code	ССТ	x	y
		0.3097	0.3196
		0.3079	0.3297
65F	6500 K	0.3164	0.3382
		0.3176	0.3275
		0.3253	0.3325
F7F	5700 K	0.3249	0.3439
57F	5700 K	0.3331	0.3514
		0.3330	0.3393
		0.3407	0.3459
50F	5000 K	0.3415	0.3586
30F	3000 K	0.3499	0.3654
		0.3484	0.3521
		0.3744	0.3685
40F	4000 K	0.3782	0.3837
401	4000 K	0.3912	0.3917
		0.3863	0.3758
		0.3981	0.3800
35F	3500 K	0.4040	0.3966
551	5500 K	0.4186	0.4037
		0.4116	0.3865
		0.4242	0.3919
30F	3000 K	0.4322	0.4096
501	5000 IX	0.4449	0.4141
		0.4359	0.3960
		0.4475	0.3994
27F	2700 K	0.4573	0.4178
2/1	270010	0.4695	0.4207
		0.4589	0.4021

Copyright © 2013-2016 Cree, Inc. All rights reserved. The information in this document is subject to change without notice. Cree®, XLamp® and EasyWhite® are registered trademarks and the Cree logo is a trademark of Cree, Inc. UL® and the UR logo are registered trademarks of UL LLC.



PERFORMANCE GROUPS - CHROMATICITY (T_J = 85 °C) - CONTINUED

	ANSI White Bins							
Code	ССТ	Bin Code	x	у				
				0.3048	0.3207			
		1A0	0.3130	0.3290				
		TAU	0.3144	0.3186				
			0.3068	0.3113				
		1B0	0.3028	0.3304				
	(500.1/		0.3115	0.3391				
			0.3130	0.3290				
0E1			0.3048	0.3207				
UET	6500 K		0.3115	0.3391				
		1C0	0.3205	0.3481				
		100	0.3213	0.3373				
			0.3130	0.3290				
			0.3130	0.3290				
		100	0.3213	0.3373				
		1D0	0.3221	0.3261				
			0.3144	0.3186				

ANSI White Bins								
Code	ССТ	Bin Code	x	у				
			.3670	.3578				
		5A0	.3702	.3722				
			.3825	.3798				
			.3783	.3646				
		5B0	.3702	.3722				
			.3736	.3874				
			.3869	.3958				
0E5	4000 K		.3825	.3798				
UE5	4000 K		.3825	.3798				
		5C0	.3869	.3958				
		500	.4006	.4044				
			.3950	.3875				
			.3783	.3646				
		EDO	.3825	.3798				
		5D0	.3950	.3875				
			.3898	.3716				

ANSI White Bins Bin Code

2A0

2B0

2C0

2D0

х

0.3215

0.3290

0.3290

0.3222

0.3207

0.3290

0.3290

0.3215

0.3290

0.3376

0.3371

0.3290

0.3290

0.3371

0.3366

у

0.3350

0.3417

0.3300

0.3243

0.3462

0.3538

0.3417

0.3350

0.3538

0.3616

0.3490

0.3417

0.3417

0.3490

0.3369

0.3290 0.3300

Code

0E2

ССТ

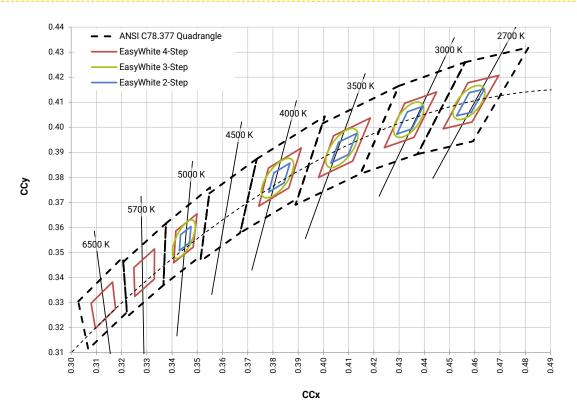
5700 K

ANSI White Bins				
Code	ССТ	Bin Code	x	у
0E3	5000 K	3A0	.3371	.3490
			.3451	.3554
			.3440	.3427
			.3366	.3369
		3B0	.3376	.3616
			.3463	.3687
			.3451	.3554
			.3371	.3490
		3C0	.3463	.3687
			.3551	.3760
			.3533	.3620
			.3451	.3554
		3D0	.3451	.3554
			.3533	.3620
			.3515	.3487
			.3440	.3427

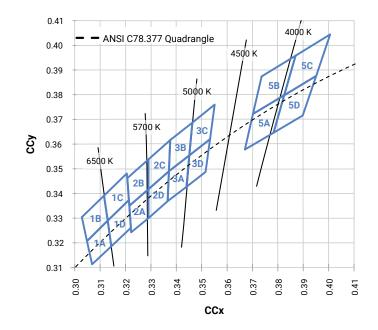
XLAMP[®] CXA1820 LED



CREE EASYWHITE® BINS PLOTTED ON THE 1931 CIE COLOR SPACE (T_j = 85 °C)



CREE ANSI WHITE BINS PLOTTED ON THE 1931 CIE COLOR SPACE (T, = 85 °C)

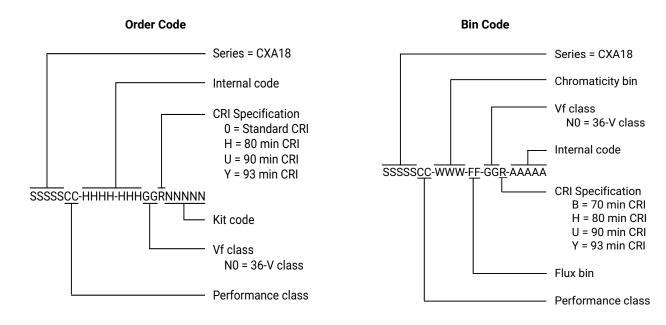


Copyright © 2013-2016 Cree, Inc. All rights reserved. The information in this document is subject to change without notice. Cree®, XLamp® and EasyWhite® are registered trademarks and the Cree logo is a trademark of Cree, Inc. UL® and the UR logo are registered trademarks of UL LLC.

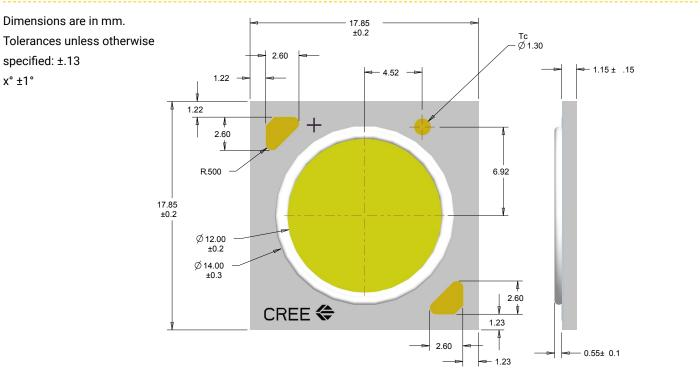
CREE 🚖

BIN AND ORDER CODE FORMATS

Bin codes and order codes are configured as follows:



MECHANICAL DIMENSIONS

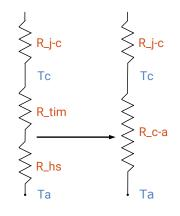


THERMAL DESIGN

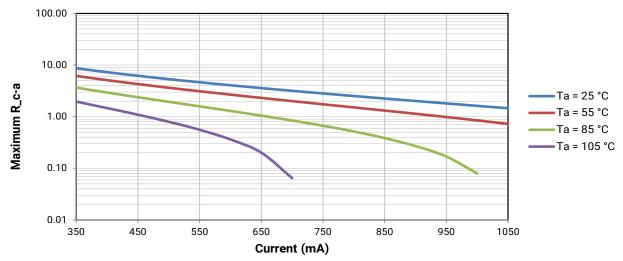
The CXA family of LED arrays can include over a hundred different LED die inside one package, and thus over a hundred different junction temperatures (T_j). Cree has intentionally removed junction-temperature-based operating limits and replaced the commonplace maximum T_j calculations with maximum ratings based on forward current (I_F) and case temperature (Tc). No additional calculations are required to ensure the CXA LED is being operated within its designed limits. Please refer to page 2 for the Operating Limit specification.

There is no need to calculate for T_J inside the package, as the thermal management design process, specifically from solder point (T_{sp}) to ambient (T_a), remains identical to any other LED component. For more information on thermal management of Cree XLamp LEDs, please refer to the Thermal Management application note. For CXA soldering recommendations and more information on thermal interface materials (TIM) and connection methods, please refer to the Cree XLamp CX Family LEDs soldering and handling document. The CX Family LED besign Guide provides basic information on the requirements to use Cree XLamp CXA LEDs successfully in luminaire designs.

To keep the CXA1820 LED at or below the maximum rated Tc, the case to ambient temperature thermal resistance (R_c-a) must be at or below the maximum R_c-a value shown on the following graph, depending on the operating environment. The y-axis in the graph is a base 10 logarithmic scale.



As the figure at right shows, the R_c-a value is the sum of the thermal resistance of the TIM (R_tim) plus the thermal resistance of the heat sink (R_hs).



NOTES

Measurements

The luminous flux, radiant power, chromaticity and CRI measurements in this document are binning specifications only and solely represent product measurements as of the date of shipment. These measurements will change over time based on a number of factors that are not within Cree's control and are not intended or provided as operational specifications for the products. Calculated values are provided for informational purposes only and are not intended as specifications.

Pre-Release Qualification Testing

Please read the LED Reliability Overview for details of the qualification process Cree applies to ensure long-term reliability for XLamp LEDs and details of Cree's pre-release qualification testing for XLamp LEDs.

Lumen Maintenance

Cree now uses standardized IES LM-80-08 and TM-21-11 methods for collecting long-term data and extrapolating LED lumen maintenance. For information on the specific LM-80 data sets available for this LED, refer to the public LM-80 results document.

Please read the Long-Term Lumen Maintenance application note for more details on Cree's lumen maintenance testing and forecasting. Please read the Thermal Management application note for details on how thermal design, ambient temperature, and drive current affect the LED junction temperature.

RoHS Compliance

The levels of RoHS restricted materials in this product are below the maximum concentration values (also referred to as the threshold limits) permitted for such substances, or are used in an exempted application, in accordance with EU Directive 2011/65/EC (RoHS2), as implemented January 2, 2013. RoHS Declarations for this product can be obtained from your Cree representative or from the Product Documentation sections of www.cree.com.

REACh Compliance

REACh substances of very high concern (SVHCs) information is available for this product. Since the European Chemical Agency (ECHA) has published notice of their intent to frequently revise the SVHC listing for the foreseeable future, please contact a Cree representative to insure you get the most up-to-date REACh SVHC Declaration. REACh banned substance information (REACh Article 67) is also available upon request.

UL® Recognized Component

Level 4 enclosure consideration. The LED package or a portion thereof has been investigated as a fire and electrical enclosure per ANSI/ UL 8750.

Vision Advisory

WARNING: Do not look at an exposed lamp in operation. Eye injury can result. For more information about LEDs and eye safety, please refer to the LED Eye Safety application note.

PACKAGING

Cree CXA1820 LEDs are packaged in trays of 20. Five trays are sealed in an anti-static bag and placed inside a carton, for a total of 100 LEDs per carton. Each carton contains 100 LEDs from the same performance bin.

Dimensions are in inches. Tolerances: \pm .13 x° \pm 1°

