# Cree® XLamp® CXA1510 LED



#### PRODUCT DESCRIPTION

The XLamp® CXA1510 LED array expands Cree's family of high-flux, multi-die arrays in a smaller, easy-to-use platform. With XLamp LED lighting-class reliability, the CXA1510's small, uniform emitting surface enables both directional and non-directional lighting applications including lamp retrofit and luminaire designs. Available in 2-step, 3-step and 4-step color consistency, and featuring a 9-mm optical source, the CXA1510 brings new levels of flux and efficacy to this form factor.

The CX LED Design Guide provides basic information on the requirements to use the CXA1510 LED successfully in luminaire designs.

#### **FEATURES**

- Available in 4-step, 3-step and 2-step EasyWhite® bins at 2700 K, 3000 K, 3500 K, 4000 K & 5000 K CCT and 4-step EasyWhite bins at 5700 K & 6500 K CCT
- Available in ANSI white bins at 4000 K, 5000 K, 5700 K & 6500 K
- Available in 70-, 80-, 90- and
   93-minimum CRI options
- Forward voltage options: 18-V class & 36-V class
- 85 °C binning and characterization
- Maximum drive current: 900 mA (18 V), 450 mA (36 V)
- 115° viewing angle, uniform chromaticity profile
- Top-side solder connections
- · Thermocouple attach point
- NEMA SSL-3 2011 standard flux bins
- · RoHS compliant
- UL® recognized component (E349212)

## **TABLE OF CONTENTS**

Characteristics	2
Operating Limits	3
Flux Characteristics, EasyWhite® Order	
Codes and Bins - 18 V	4
Flux Characteristics, ANSI White Order	
Codes and Bins - 18 V	8
Flux Characteristics, EasyWhite® Order	
Codes and Bins - 36 V	9
Flux Characteristics, ANSI White Order	
Codes and Bins - 36 V	. 13
Relative Spectral Power Distribution	. 14
Electrical Characteristics	. 15
Relative Luminous Flux	. 16
Typical Spatial Distribution	. 18
Performance Groups - Brightness	. 18
Performance Groups - Chromaticity	. 19
Cree EasyWhite® Bins Plotted on the	
1931 CIE Color Space	. 22
Cree ANSI White Bins Plotted on the	
1931 CIE Color Space	. 22
Bin and Order Code Formats	. 23
Mechanical Dimensions	. 23
Thermal Design	. 24
Notes	. 26
Packaging	27





## **CHARACTERISTICS**

Characteristics	Unit	Minimum	Typical	Maximum
Viewing angle (FWHM)	degrees		115	
ESD withstand voltage (HBM per Mil-Std-883D)	V			8000
DC forward current (18 V)	mA			900*
DC forward current (36 V)	mA			450*
Reverse current (18 V, 36V)	mA			0.1
Forward voltage (18 V, 500 mA, 85 °C)	V		17.5	
Forward voltage (18 V, 500 mA, 25 °C)	V			21
Forward voltage (36 V, 250 mA, 85 °C)	V		35	
Forward voltage (36 V, 250 mA, 25 °C)	V			42

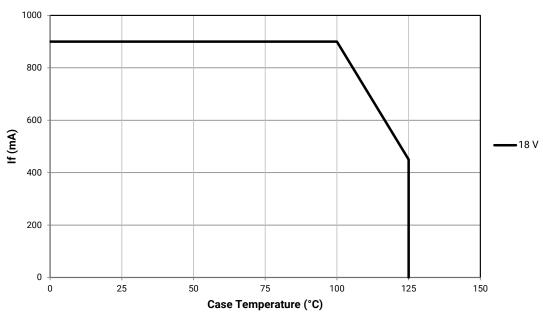
<sup>\*</sup> Refer to the Operating Limits section.

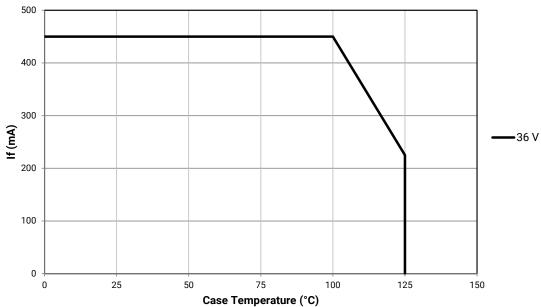


## **OPERATING LIMITS**

The maximum current rating of the CXA1510 depends on the case temperature (Tc) when the LED has reached thermal equilibrium under steady-state operation. The graphs shown below assume that the system design employs good thermal management (thermal interface material and heat sink) and may vary when poor thermal management is employed. Please refer to the Mechanical Dimensions section on page 23 for the location of the Tc measurement point.

Another important factor in good thermal management is the temperature of the Light Emitting Surface (LES). Cree recommends a maximum LES temperature of 135 °C to ensure optimal LED lifetime. Please refer to the Thermal Design section on page 24 for more information on LES temperature measurement.







# FLUX CHARACTERISTICS, EASYWHITE® ORDER CODES AND BINS - 18 V (I<sub>E</sub> = 500 mA, T<sub>I</sub> = 85 °C)

The following table provides order codes for XLamp CXA1510 LEDs. For a complete description of the order code nomenclature, please see the Bin and Order Code Formats section (page 23).

Nominal	С	RI	Minin	num Lumino	ous Flux		2-Step		3-Step		4-Step
CCT	Min	Тур	Group	Flux (lm) @ 85 °C	Flux (lm) @ 25 °C*	Group	Order Code	Group	Order Code	Group	Order Code
			H4	970	1076						CXA1510-0000- 000F00H465F
	70	75	J2	1040	1154					65F	CXA1510-0000- 000F00J265F
6500 K			J4	1120	1243						CXA1510-0000- 000F00J465F
0500 K			H4	970	1076						CXA1510-0000- 000F0HH465F
	80		J2	1040	1154					65F	CXA1510-0000- 000F0HJ265F
			J4	1120	1243						CXA1510-0000- 000F0HJ465F
			H4	970	1076						CXA1510-0000- 000F00H457F
	70	75	J2	1040	1154					57F	CXA1510-0000- 000F00J257F
			J4	1120	1243						CXA1510-0000- 000F00J457F
			H4	970	1076						CXA1510-0000- 000F0HH457F
5700 K	80		J2	1040	1154					57F	CXA1510-0000- 000F0HJ257F
			J4	1120	1243						CXA1510-0000- 000F0HJ457F
			G2	780	866						CXA1510-0000- 000F0UG257F
	90	95	G4	840	932					57F	CXA1510-0000- 000F0UG457F
			H2	900	999						CXA1510-0000- 000F0UH257F

- Cree maintains a tolerance of ±7% on flux and power measurements, ±0.005 on chromaticity (CCx, CCy) measurements and a tolerance of ±2 on CRI measurements. See the Measurements section (page 26).
- Cree XLamp CXA1510 LED order codes specify only a minimum flux bin and not a maximum. Cree may ship reels in flux bins higher than the minimum specified by the order code without advance notice. Shipments will always adhere to the chromaticity bin restrictions specified by the order code.
- \* Flux values @ 25 °C are calculated and for reference only.



# FLUX CHARACTERISTICS, EASYWHITE® ORDER CODES AND BINS - 18 V ( $I_F = 500$ mA, $T_I = 85$ °C) - CONTINUED

Nominal	С	RI	Minin	num Lumino	ous Flux		2-Step		3-Step		4-Step
CCT	Min	Тур	Group	Flux (lm) @ 85 °C	Flux (lm) @ 25 °C*	Group	Order Code	Group	Order Code	Group	Order Code
			H4	970	1076		CXA1510-0000- 000F00H450H				CXA1510-0000- 000F00H450F
	70	75	J2	1040	1154	50H	CXA1510-0000- 000F00J250H			50F	CXA1510-0000- 000F00J250F
			J4	1120	1243		CXA1510-0000- 000F00J450H				CXA1510-0000- 000F00J450F
			H4	970	1076		CXA1510-0000- 000F0HH450H		CXA1510-0000- 000F0HH450G		CXA1510-0000- 000F0HH450F
5000 K	80		J2	1040	1154	50H	CXA1510-0000- 000F0HJ250H	50G	CXA1510-0000- 000F0HJ250G	50H	CXA1510-0000- 000F0HJ250F
			J4	1120	1243		CXA1510-0000- 000F0HJ450H		CXA1510-0000- 000F0HJ450G		CXA1510-0000- 000F0HJ450F
			G2	780	866		CXA1510-0000- 000F0UG250H		CXA1510-0000- 000F0UG250G		CXA1510-0000- 000F0UG250F
	90	95	G4	840	932	50H	CXA1510-0000- 000F0UG450H	50G	CXA1510-0000- 000F0UG450G	50F	CXA1510-0000- 000F0UG450F
			H2	900	999		CXA1510-0000- 000F0UH250H		CXA1510-0000- 000F0UH250G		CXA1510-0000- 000F0UH250F
			H4	970	1076		CXA1510-0000- 000F00H440H				CXA1510-0000- 000F00H440F
	70	75	J2	1040	1154	40H	CXA1510-0000- 000F00J240H			40F	CXA1510-0000- 000F00J240F
			J4	1120	1243		CXA1510-0000- 000F00J440H				CXA1510-0000- 000F00J440F
			H4	970	1076		CXA1510-0000- 000F0HH440H		CXA1510-0000- 000F0HH440G		CXA1510-0000- 000F0HH440F
4000 K	80		J2	1040	1154	40H	CXA1510-0000- 000F0HJ240H	40G	CXA1510-0000- 000F0HJ240G	40F	CXA1510-0000- 000F0HJ240F
			J4	1120	1243		CXA1510-0000- 000F0HJ440H		CXA1510-0000- 000F0HJ440G		CXA1510-0000- 000F0HJ440F
			G2	780	866		CXA1510-0000- 000F0UG240H		CXA1510-0000- 000F0UG240G		CXA1510-0000- 000F0UG240F
	90	95	G4	840	932	40H	CXA1510-0000- 000F0UG440H	40G	CXA1510-0000- 000F0UG440G	40F	CXA1510-0000- 000F0UG440F
			H2	900	999		CXA1510-0000- 000F0UH240H		CXA1510-0000- 000F0UH240G		CXA1510-0000- 000F0UH240F

- Cree maintains a tolerance of ±7% on flux and power measurements, ±0.005 on chromaticity (CCx, CCy) measurements and a tolerance of ±2 on CRI measurements. See the Measurements section (page 26).
- Cree XLamp CXA1510 LED order codes specify only a minimum flux bin and not a maximum. Cree may ship reels in flux bins higher than the minimum specified by the order code without advance notice. Shipments will always adhere to the chromaticity bin restrictions specified by the order code.
- \* Flux values @ 25 °C are calculated and for reference only.



# FLUX CHARACTERISTICS, EASYWHITE® ORDER CODES AND BINS - 18 V ( $I_F = 500$ mA, $T_I = 85$ °C) - CONTINUED

Nominal	С	RI	Minin	num Lumino	us Flux		2-Step		3-Step		4-Step
CCT	Min	Тур	Group	Flux (lm) @ 85 °C	Flux (lm) @ 25 °C*	Group	Order Code	Group	Order Code	Group	Order Code
			H2	900	999		CXA1510-0000- 000F00H235H		CXA1510-0000- 000F00H235G		CXA1510-0000- 000F00H235F
	80		H4	970	1076	35H	CXA1510-0000- 000F00H435H	35G	CXA1510-0000- 000F00H435G	35F	CXA1510-0000- 000F00H435F
			J2	1040	1154		CXA1510-0000- 000F00J235H		CXA1510-0000- 000F00J235G		CXA1510-0000- 000F00J235F
			F2	680	755		CXA1510-0000- 000F0UF235H		CXA1510-0000- 000F0UF235G		CXA1510-0000- 000F0UF235F
3500 K	90	95	F4	730	810	35H	CXA1510-0000- 000F0UF435H	35G	CXA1510-0000- 000F0UF435G	35F	CXA1510-0000- 000F0UF435F
			G2	780	866		CXA1510-0000- 000F0UG235H		CXA1510-0000- 000F0UG235G		CXA1510-0000- 000F0UG235F
			F2	680	755		CXA1510-0000- 000F0YF235H		CXA1510-0000- 000F0YF235G		CXA1510-0000- 000F0YF235F
	93	95	F4	730	810	35H	CXA1510-0000- 000F0YF435H	35G	CXA1510-0000- 000F0YF435G	35F	CXA1510-0000- 000F0YF435F
			G2	780	866		CXA1510-0000- 000F0YG235H		CXA1510-0000- 000F0YG235G		CXA1510-0000- 000F0YG235F
			H2	900	999		CXA1510-0000- 000F00H230H		CXA1510-0000- 000F00H230G		CXA1510-0000- 000F00H230F
	80		H4	970	1076	30H	CXA1510-0000- 000F00H430H	30G	CXA1510-0000- 000F00H430G	30F	CXA1510-0000- 000F00H430F
			J2	1040	1154		CXA1510-0000- 000F00J230H		CXA1510-0000- 000F00J230G		CXA1510-0000- 000F00J230F
			F2	680	755		CXA1510-0000- 000F0UF230H		CXA1510-0000- 000F0UF230G		CXA1510-0000- 000F0UF230F
3000 K	90	95	F4	730	810	30H	CXA1510-0000- 000F0UF430H	30G	CXA1510-0000- 000F0UF430G	30F	CXA1510-0000- 000F0UF430F
			G2	780	866		CXA1510-0000- 000F0UG230H		CXA1510-0000- 000F0UG230G		CXA1510-0000- 000F0UG230F
			F2	680	755		CXA1510-0000- 000F0YF230H		CXA1510-0000- 000F0YF230G		CXA1510-0000- 000F0YF230F
	93	93 95	F4	730	810	30H	CXA1510-0000- 000F0YF430H	30G	CXA1510-0000- 000F0YF430G	30F	CXA1510-0000- 000F0YF430F
			G2	780	866		CXA1510-0000- 000F0YG230H		CXA1510-0000- 000F0YG230G		CXA1510-0000- 000F0YG230F

- Cree maintains a tolerance of ±7% on flux and power measurements, ±0.005 on chromaticity (CCx, CCy) measurements and a tolerance of ±2 on CRI measurements. See the Measurements section (page 26).
- Cree XLamp CXA1510 LED order codes specify only a minimum flux bin and not a maximum. Cree may ship reels in flux bins higher than the minimum specified by the order code without advance notice. Shipments will always adhere to the chromaticity bin restrictions specified by the order code.
- \* Flux values @ 25 °C are calculated and for reference only.



# FLUX CHARACTERISTICS, EASYWHITE® ORDER CODES AND BINS - 18 V ( $I_F = 500$ mA, $T_I = 85$ °C) - CONTINUED

Nominal	С	RI	Minin	num Lumino	ous Flux		2-Step		3-Step		4-Step
CCT	Min	Тур	Group	Flux (lm) @ 85 °C	Flux (lm) @ 25 °C*	Group	Order Code	Group	Order Code	Group	Order Code
			G4	840	932		CXA1510-0000- 000F00G427H		CXA1510-0000- 000F00G427G		CXA1510-0000- 000F00G427F
	80		H2	900	999	27H	CXA1510-0000- 000F00H227H	27G	CXA1510-0000- 000F00H227G	27F	CXA1510-0000- 000F00H227F
			H4	970	1076		CXA1510-0000- 000F00H427H		CXA1510-0000- 000F00H427G		CXA1510-0000- 000F00H427F
			E4	635	707		CXA1510-0000- 000F0UE427H		CXA1510-0000- 000F0UE427G		CXA1510-0000- 000F0UE427F
2700 K	90	95	F2	680	755	27H	CXA1510-0000- 000F0UF227H	27G	CXA1510-0000- 000F0UF227G	27F	CXA1510-0000- 000F0UF227F
			F4	730	810		CXA1510-0000- 000F0UF427H		CXA1510-0000- 000F0UF427G		CXA1510-0000- 000F0UF427F
			E4	635	707		CXA1510-0000- 000F0YE427H		CXA1510-0000- 000F0YE427G		CXA1510-0000- 000F0YE427F
	93	95	F2	680	755	27H	CXA1510-0000- 000F0YF227H	27G	CXA1510-0000- 000F0YF227G	27F	CXA1510-0000- 000F0YF227F
			F4	730	810		CXA1510-0000- 000F0YF427H		CXA1510-0000- 000F0YF227G		CXA1510-0000- 000F0YF427F

- Cree maintains a tolerance of ±7% on flux and power measurements, ±0.005 on chromaticity (CCx, CCy) measurements and a tolerance of ±2 on CRI measurements. See the Measurements section (page 26).
- Cree XLamp CXA1510 LED order codes specify only a minimum flux bin and not a maximum. Cree may ship reels in flux bins higher than the minimum specified by the order code without advance notice. Shipments will always adhere to the chromaticity bin restrictions specified by the order code.
- \* Flux values @ 25 °C are calculated and for reference only.



# FLUX CHARACTERISTICS, ANSI WHITE ORDER CODES AND BINS - 18 V ( $I_F$ = 500 mA, $T_J$ = 85 °C)

The following table provides order codes for XLamp CXA1510 LEDs. For a complete description of the order code nomenclature, please see the Bin and Order Code Formats section (page 23).

Naminal	С	RI	N	linimum Luminous	Flux		
Nominal CCT	Min	Тур	Group	Flux (lm) @ 85 °C	Flux (lm) @ 25 °C*	Chromaticity Regions	Order Code
			H4	970	1076		CXA1510-0000-000F00H40E1
	70	75	J2	1040	1154	1A0, 1B0, 1C0, 1D0, 65F	CXA1510-0000-000F00J20E1
(F00 K			J4	1120	1243		CXA1510-0000-000F00J40E1
6500 K			H4	970	1076		CXA1510-0000-000F0HH40E1
	80		J2 1040 1154 1A0, 1B0, 1C0, 1D0, 65F		1A0, 1B0, 1C0, 1D0, 65F	CXA1510-0000-000F0HJ20E1	
			J4	1120	1243		CXA1510-0000-000F0HJ40E1
			H4	970	1076		CXA1510-0000-000F00H40E2
	70	75	J2	1040	1154	2A0, 2B0, 2C0, 2D0, 57F	CXA1510-0000-000F00J20E2
			J4	1120	1243		CXA1510-0000-000F00J40E2
			H4	970	1076		CXA1510-0000-000F0HH40E2
5700 K	80		J2 1040 1154 2A0, 2B0, 2C0, 2D0, 57F		2A0, 2B0, 2C0, 2D0, 57F	CXA1510-0000-000F0HJ20E2	
			J4	1120	1243		CXA1510-0000-000F0HJ40E2
			G2	780	866		CXA1510-0000-000F0UG20E2
	90	95	G4	840	932	2A0, 2B0, 2C0, 1D0, 57F	CXA1510-0000-000F0UG40E2
			H2	900	999		CXA1510-0000-000F0UH20E2
			H4	970	1076		CXA1510-0000-000F00H40E3
	70	75	J2	1040	1154	3A0, 3B0, 3C0, 3D0, 50F	CXA1510-0000-000F00J20E3
5000 K			J4	1120	1243		CXA1510-0000-000F00J40E3
3000 K			H4	970	1076		CXA1510-0000-000F0HH40E3
	80		J2	1040	1154	3A0, 3B0, 3C0, 3D0, 50F	CXA1510-0000-000F0HJ20E3
			J4	1120	1243		CXA1510-0000-000F0HJ40E3
			H4	970	1076	5A0, 5B0, 5C0, 5D0, 40F	CXA1510-0000-000F00H40E5
4000 K	70	75	J2	1040	1154		CXA1510-0000-000F00J20E5
			J4 1120 1243			CXA1510-0000-000F00J40E5	

- Cree maintains a tolerance of ±7% on flux and power measurements, ±0.005 on chromaticity (CCx, CCy) measurements and a tolerance of ±2 on CRI measurements. See the Measurements section (page 26).
- Cree XLamp CXA1510 LED order codes specify only a minimum flux bin and not a maximum. Cree may ship reels in flux bins higher than the minimum specified by the order code without advance notice. Shipments will always adhere to the chromaticity bin restrictions specified by the order code.
- \* Flux values @ 25 °C are calculated and for reference only.



# FLUX CHARACTERISTICS, EASYWHITE® ORDER CODES AND BINS - 36 V (I<sub>E</sub> = 250 mA, T<sub>I</sub> = 85 °C)

The following table provides order codes for XLamp CXA1510 LEDs. For a complete description of the order code nomenclature, please see the Bin and Order Code Formats section (page 23).

Nominal	С	RI	Minin	num Lumino	ous Flux		2-Step		3-Step		4-Step
CCT	Min	Тур	Group	Flux (lm) @ 85 °C	Flux (lm) @ 25 °C*	Group	Order Code	Group	Order Code	Group	Order Code
			H4	970	1076						CXA1510-0000- 000N00H465F
	70	75	J2	1040	1154					65F	CXA1510-0000- 000N00J265F
6500 K			J4	1120	1243						CXA1510-0000- 000N00J465F
0500 K			H4	970	1076						CXA1510-0000- 000N0HH465F
	80		J2	1040	1154					65F	CXA1510-0000- 000N0HJ265F
			J4	1120	1243						CXA1510-0000- 000N0HJ465F
			H4	970	1076						CXA1510-0000- 000N00H457F
	70	75	J2	1040	1154					57F	CXA1510-0000- 000N00J257F
			J4	1120	1243						CXA1510-0000- 000N00J457F
			H4	970	1076						CXA1510-0000- 000N0HH457F
5700 K	80		J2	1040	1154					57F	CXA1510-0000- 000N0HJ257F
			J4	1120	1243						CXA1510-0000- 000N0HJ457F
			G2	780	866						CXA1510-0000- 000N0UG257F
	90	95	G4	840	932					57F	CXA1510-0000- 000N0UG457F
			H2	900	999						CXA1510-0000- 000N0UH257F

- Cree maintains a tolerance of ±7% on flux and power measurements, ±0.005 on chromaticity (CCx, CCy) measurements and a tolerance of ±2 on CRI measurements. See the Measurements section (page 26).
- Cree XLamp CXA1510 LED order codes specify only a minimum flux bin and not a maximum. Cree may ship reels in flux bins higher than the minimum specified by the order code without advance notice. Shipments will always adhere to the chromaticity bin restrictions specified by the order code.
- \* Flux values @ 25 °C are calculated and for reference only.



# FLUX CHARACTERISTICS, EASYWHITE® ORDER CODES AND BINS - 36 V ( $I_F$ = 250 mA, $T_I$ = 85 °C) - CONTINUED

Nominal	С	RI	Minin	num Lumino	ous Flux		2-Step		3-Step		4-Step
CCT	Min	Тур	Group	Flux (lm) @ 85 °C	Flux (lm) @ 25 °C*	Group	Order Code	Group	Order Code	Group	Order Code
			H4	970	1076		CXA1510-0000- 000N00H450H				CXA1510-0000- 000N00H450F
	70	75	J2	1040	1154	50H	CXA1510-0000- 000N00J250H			50F	CXA1510-0000- 000N00J250F
			J4	1120	1243		CXA1510-0000- 000N00J450H				CXA1510-0000- 000N00J450F
			H4	970	1076		CXA1510-0000- 000N0HH450H		CXA1510-0000- 000N0HH450G		CXA1510-0000- 000N0HH450F
5000 K	80		J2	1040	1154	50H	CXA1510-0000- 000N0HJ250H	50G	CXA1510-0000- 000N0HJ250G	50H	CXA1510-0000- 000N0HJ250F
			J4	1120	1243		CXA1510-0000- 000N0HJ450H		CXA1510-0000- 000N0HJ450G		CXA1510-0000- 000N0HJ450F
			G2	780	866		CXA1510-0000- 000N0UG250H		CXA1510-0000- 000N0UG250G		CXA1510-0000- 000N0UG250F
	90	95	G4	840	932	50H	CXA1510-0000- 000N0UG450H	50G	CXA1510-0000- 000N0UG450G	50F	CXA1510-0000- 000N0UG450F
			H2	900	999		CXA1510-0000- 000N0UH250H		CXA1510-0000- 000N0UH250G		CXA1510-0000- 000N0UH250F
			H4	970	1076		CXA1510-0000- 000N00H440H				CXA1510-0000- 000N00H440F
	70	75	J2	1040	1154	40H	CXA1510-0000- 000N00J240H			40F	CXA1510-0000- 000N00J240F
			J4	1120	1243		CXA1510-0000- 000N00J440H				CXA1510-0000- 000N00J440F
			H4	970	1076		CXA1510-0000- 000N0HH440H		CXA1510-0000- 000N0HH440G		CXA1510-0000- 000N0HH440F
4000 K	80		J2	1040	1154	40H	CXA1510-0000- 000N0HJ240H	40G	CXA1510-0000- 000N0HJ240G	40F	CXA1510-0000- 000N0HJ240F
			J4	1120	1243		CXA1510-0000- 000N0HJ440H		CXA1510-0000- 000N0HJ440G		CXA1510-0000- 000N0HJ440F
			G2	780	866		CXA1510-0000- 000N0UG240H		CXA1510-0000- 000N0UG240G		CXA1510-0000- 000N0UG240F
	90	95	G4	840	932	40H	CXA1510-0000- 000N0UG440H	40G	CXA1510-0000- 000N0UG440G	40F	CXA1510-0000- 000N0UG440F
			H2	900	999		CXA1510-0000- 000N0UH240H		CXA1510-0000- 000N0UH240G		CXA1510-0000- 000N0UH240F

- Cree maintains a tolerance of ±7% on flux and power measurements, ±0.005 on chromaticity (CCx, CCy) measurements and a tolerance of ±2 on CRI measurements. See the Measurements section (page 26).
- Cree XLamp CXA1510 LED order codes specify only a minimum flux bin and not a maximum. Cree may ship reels in flux bins higher than the minimum specified by the order code without advance notice. Shipments will always adhere to the chromaticity bin restrictions specified by the order code.
- \* Flux values @ 25 °C are calculated and for reference only.



# FLUX CHARACTERISTICS, EASYWHITE® ORDER CODES AND BINS - 36 V ( $I_F$ = 250 mA, $T_I$ = 85 °C) - CONTINUED

Nominal	С	RI	Minin	num Lumino	us Flux		2-Step		3-Step		4-Step
CCT	Min	Тур	Group	Flux (lm) @ 85 °C	Flux (lm) @ 25 °C*	Group	Order Code	Group	Order Code	Group	Order Code
			H2	900	999		CXA1510-0000- 000N00H235H		CXA1510-0000- 000N00H235G		CXA1510-0000- 000N00H235F
	80		H4	970	1076	35H	CXA1510-0000- 000N00H435H	35G	CXA1510-0000- 000N00H435G	35F	CXA1510-0000- 000N00H435F
			J2	1040	1154		CXA1510-0000- 000N00J235H		CXA1510-0000- 000N00J235G		CXA1510-0000- 000N00J235F
			F2	680	755		CXA1510-0000- 000N0UF235H		CXA1510-0000- 000N0UF235G		CXA1510-0000- 000N0UF235F
3500 K	90	95	F4	730	810	35H	CXA1510-0000- 000N0UF435H	35G	CXA1510-0000- 000N0UF435G	35F	CXA1510-0000- 000N0UF435F
			G2	780	866		CXA1510-0000- 000N0UG235H		CXA1510-0000- 000N0UG235G		CXA1510-0000- 000N0UG235F
			F2	680	755		CXA1510-0000- 000N0YF235H		CXA1510-0000- 000N0YF235G		CXA1510-0000- 000N0YF235F
	93	95	F4	730	810	35H	CXA1510-0000- 000N0YF435H	35G	CXA1510-0000- 000N0YF435G	35F	CXA1510-0000- 000N0YF435F
			G2	780	866		CXA1510-0000- 000N0YG235H		CXA1510-0000- 000N0YG235G		CXA1510-0000- 000N0YG235F
			H2	900	999		CXA1510-0000- 000N00H230H		CXA1510-0000- 000N00H230G		CXA1510-0000- 000N00H230F
	80		H4	970	1076	30H	CXA1510-0000- 000N00H430H	30G	CXA1510-0000- 000N00H430G	30F	CXA1510-0000- 000N00H430F
			J2	1040	1154		CXA1510-0000- 000N00J230H		CXA1510-0000- 000N00J230G		CXA1510-0000- 000N00J230F
			F2	680	755		CXA1510-0000- 000N0UF230H		CXA1510-0000- 000N0UF230G		CXA1510-0000- 000N0UF230F
3000 K	90	95	F4	730	810	30H	CXA1510-0000- 000N0UF430H	30G	CXA1510-0000- 000N0UF430G	30F	CXA1510-0000- 000N0UF430F
			G2	780	866		CXA1510-0000- 000N0UG230H		CXA1510-0000- 000N0UG230G		CXA1510-0000- 000N0UG230F
			F2	680	755		CXA1510-0000- 000N0YF230H		CXA1510-0000- 000N0YF230G		CXA1510-0000- 000N0YF230F
	93	93 95	F4	730	810	30H	CXA1510-0000- 000N0YF430H	30G	CXA1510-0000- 000N0YF430G	30F	CXA1510-0000- 000N0YF430F
			G2	780	866		CXA1510-0000- 000N0YG230H		CXA1510-0000- 000N0YG230G		CXA1510-0000- 000N0YG230F

- Cree maintains a tolerance of ±7% on flux and power measurements, ±0.005 on chromaticity (CCx, CCy) measurements and a tolerance of ±2 on CRI measurements. See the Measurements section (page 26).
- Cree XLamp CXA1510 LED order codes specify only a minimum flux bin and not a maximum. Cree may ship reels in flux bins higher than the minimum specified by the order code without advance notice. Shipments will always adhere to the chromaticity bin restrictions specified by the order code.
- \* Flux values @ 25 °C are calculated and for reference only.



# FLUX CHARACTERISTICS, EASYWHITE® ORDER CODES AND BINS - 36 V ( $I_F$ = 250 mA, $T_I$ = 85 °C) - CONTINUED

Nominal	С	RI	Minin	num Lumino	ous Flux		2-Step		3-Step		4-Step
CCT	Min	Тур	Group	Flux (lm) @ 85 °C	Flux (lm) @ 25 °C*	Group	Order Code	Group	Order Code	Group	Order Code
			G4	840	932		CXA1510-0000- 000N00G427H		CXA1510-0000- 000N00G427G		CXA1510-0000- 000N00G427F
	80		H2	900	999	27H	CXA1510-0000- 000N00H227H	27G	CXA1510-0000- 000N00H227G	27F	CXA1510-0000- 000N00H227F
			H4	970	1076		CXA1510-0000- 000N00H427H		CXA1510-0000- 000N00H427G		CXA1510-0000- 000N00H427F
			E4	635	707		CXA1510-0000- 000N0UE427H		CXA1510-0000- 000N0UE427G		CXA1510-0000- 000N0UE427F
2700 K	90	95	F2	680	755	27H	CXA1510-0000- 000N0UF227H	27G	CXA1510-0000- 000N0UF227G	27F	CXA1510-0000- 000N0UF227F
			F4	730	810		CXA1510-0000- 000N0UF427H		CXA1510-0000- 000N0UF427G		CXA1510-0000- 000N0UF427F
			E4	635	707		CXA1510-0000- 000N0YE427H		CXA1510-0000- 000N0YE427G		CXA1510-0000- 000N0YE427F
	93	95	F2	680	755	27H	CXA1510-0000- 000N0YF227H	27G	CXA1510-0000- 000N0YF227G	27F	CXA1510-0000- 000N0YF227F
			F4	730	810		CXA1510-0000- 000N0YF427H		CXA1510-0000- 000N0YF227G		CXA1510-0000- 000N0YF427F

- Cree maintains a tolerance of ±7% on flux and power measurements, ±0.005 on chromaticity (CCx, CCy) measurements and a tolerance of ±2 on CRI measurements. See the Measurements section (page 26).
- Cree XLamp CXA1510 LED order codes specify only a minimum flux bin and not a maximum. Cree may ship reels in flux bins higher than the minimum specified by the order code without advance notice. Shipments will always adhere to the chromaticity bin restrictions specified by the order code.
- \* Flux values @ 25 °C are calculated and for reference only.



# FLUX CHARACTERISTICS, ANSI WHITE ORDER CODES AND BINS - 36 V ( $I_F$ = 250 mA, $T_J$ = 85 °C)

The following table provides order codes for XLamp CXA1510 LEDs. For a complete description of the order code nomenclature, please see the Bin and Order Code Formats section (page 23).

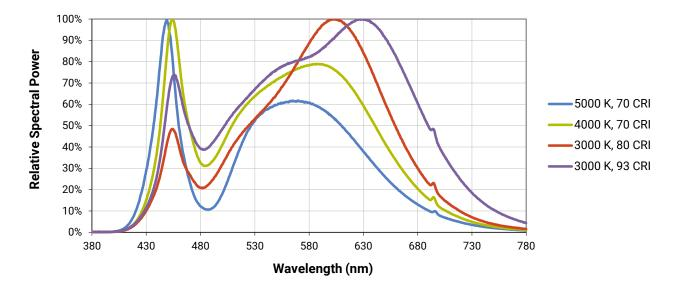
Naminal	С	RI	M	inimum Luminous	Flux		
Nominal CCT	Min	Тур	Group	Flux (lm) @ 85 °C	Flux (lm) @ 25 °C*	Chromaticity Regions	Order Code
			H4	970	1076		CXA1510-0000-000N00H40E1
	70	75	J2	1040	1154	1A0, 1B0, 1C0, 1D0, 65F	CXA1510-0000-000N00J20E1
(F00 K			J4	1120	1243		CXA1510-0000-000N00J40E1
6500 K			H4	970	1076		CXA1510-0000-000N0HH40E1
	80		J2	1040	1154	1A0, 1B0, 1C0, 1D0, 65F	CXA1510-0000-000N0HJ20E1
			J4	1120	1243		CXA1510-0000-000N0HJ40E1
			H4	970	1076		CXA1510-0000-000N00H40E2
	70	75	J2	1040	1154	2A0, 2B0, 2C0, 2D0, 57F	CXA1510-0000-000N00J20E2
			J4	1120	1243		CXA1510-0000-000N00J40E2
			H4	970	1076		CXA1510-0000-000N0HH40E2
5700 K	80		J2	1040	1154	2A0, 2B0, 2C0, 2D0, 57F	CXA1510-0000-000N0HJ20E2
			J4	1120	1243		CXA1510-0000-000N0HJ40E2
			G2	780	866		CXA1510-0000-000N0UG20E2
	90	95	G4	840	932	2A0, 2B0, 2C0, 1D0, 57F	CXA1510-0000-000N0UG40E2
			H2	900	999		CXA1510-0000-000N0UH20E2
			H4	970	1076		CXA1510-0000-000N00H40E3
	70	75	J2	1040	1154	3A0, 3B0, 3C0, 3D0, 50F	CXA1510-0000-000N00J20E3
5000 K			J4	1120	1243		CXA1510-0000-000N00J40E3
5000 K			H4	970	1076		CXA1510-0000-000N0HH40E3
	80		J2	1040	1154	3A0, 3B0, 3C0, 3D0, 50F	CXA1510-0000-000N0HJ20E3
			J4	1120	1243		CXA1510-0000-000N0HJ40E3
			H4	970	1076	5A0, 5B0, 5C0, 5D0, 40F	CXA1510-0000-000N00H40E5
4000 K	70	75	J2	1040	1154		CXA1510-0000-000N00J20E5
			J4	J4 1120 1243			CXA1510-0000-000N00J40E5

- Cree maintains a tolerance of ±7% on flux and power measurements, ±0.005 on chromaticity (CCx, CCy) measurements and a tolerance of ±2 on CRI measurements. See the Measurements section (page 26).
- Cree XLamp CXA1510 LED order codes specify only a minimum flux bin and not a maximum. Cree may ship reels in flux bins higher than the minimum specified by the order code without advance notice. Shipments will always adhere to the chromaticity bin restrictions specified by the order code.
- \* Flux values @ 25 °C are calculated and for reference only.



## **RELATIVE SPECTRAL POWER DISTRIBUTION**

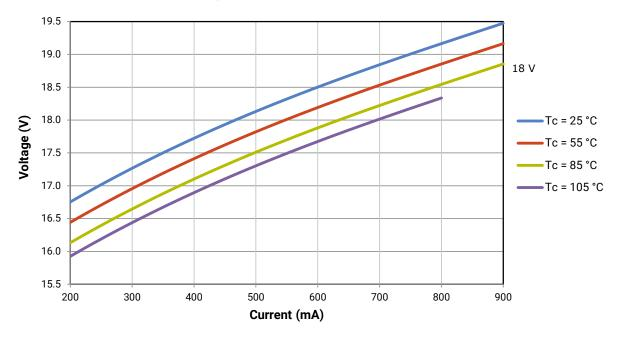
The following graph is the result of a series of pulsed measurements at 500 mA for the 18-V CXA1510 LED and 250 mA for the 36-V CXA1510 LED and  $T_1 = 85 \,^{\circ}$ C.

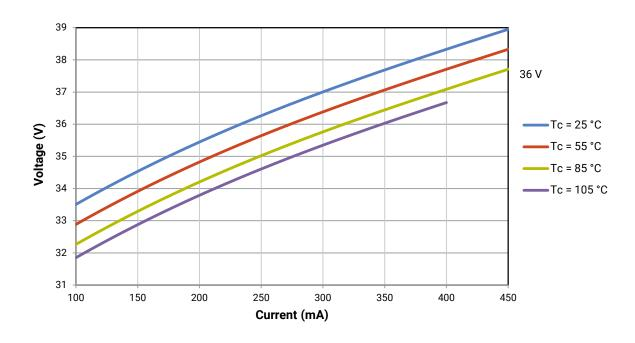




## **ELECTRICAL CHARACTERISTICS**

The following graphs are the result of a series of steady-state measurements.





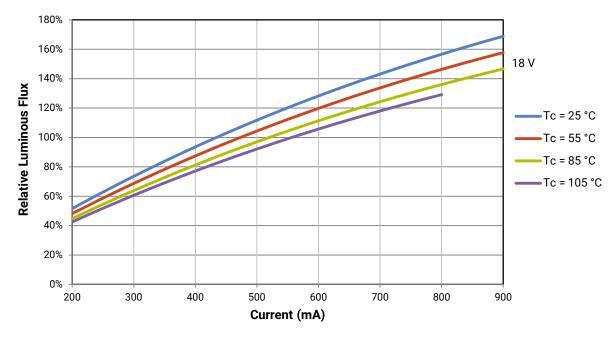


## **RELATIVE LUMINOUS FLUX**

The relative luminous flux values provided below are the ratio of:

- · Measurements of CXA1510 at steady-state operation at the given conditions, divided by
- Flux measured during binning, which is a pulsed measurement at 500 mA at T<sub>1</sub> = 85 °C.

Using the 18-V CXA1510 LED as an example, at steady-state operation of Tc = 55 °C, I $_F$  = 600 mA, the relative luminous flux ratio is 120% in the chart below. A CXA1510 LED that measures 1120 lm during binning will deliver 1344 lm (1120 \* 1.2) at steady-state operation of Tc = 55 °C, I $_F$  = 600 mA.



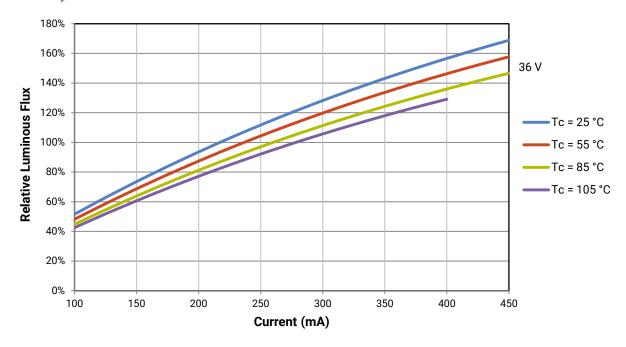


## **RELATIVE LUMINOUS FLUX - CONTINUED**

The relative luminous flux values provided below are the ratio of:

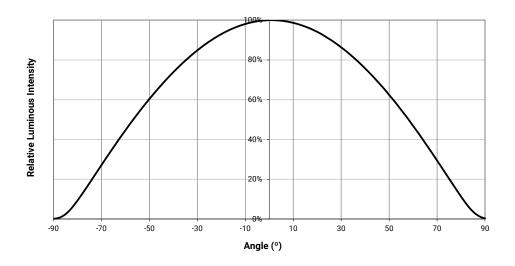
- · Measurements of CXA1510 at steady-state operation at the given conditions, divided by
- Flux measured during binning, which is a pulsed measurement at 250 mA at T<sub>1</sub> = 85 °C.

Using the 36-V CXA1510 LED as an example, or example, at steady-state operation of Tc = 55 °C,  $I_F$  = 300 mA, the relative luminous flux ratio is 120% in the chart below. A CXA1510 LED that measures 1120 lm during binning will deliver 1344 lm (1120 \* 1.2) at steady-state operation of Tc = 55 °C,  $I_F$  = 300 mA.





## **TYPICAL SPATIAL DISTRIBUTION**



## PERFORMANCE GROUPS - BRIGHTNESS (18 V, $I_e$ = 500 mA; 36 V, $I_e$ = 250 mA, $T_i$ = 85 °C)

XLamp CXA1510 LEDs are tested for luminous flux and placed into one of the following bins.

Group Code	Minimum Luminous Flux	Maximum Luminous Flux
E4	635	680
F2	680	730
F4	730	780
G2	780	840
G4	840	900
H2	900	970
H4	970	1040
J2	1040	1120
J4	1120	1200
K2	1200	1290



# PERFORMANCE GROUPS - CHROMATICITY (T<sub>1</sub> = 85 °C)

XLamp CXA1510 LEDs are tested for chromaticity and placed into one of the regions defined by the following bounding coordinates.

EasyWhite Color Temperatures – 2-Step				
Code	ССТ	х	у	
	5000 K	0.3429	0.3507	
50H		0.3434	0.3571	
3011	3000 K	0.3475	0.3604	
		0.3469	0.3539	
		0.3784	0.3741	
40H	4000 K	0.3804	0.3818	
<del>4</del> 0П	4000 K	0.3867	0.3857	
		0.3844	0.3778	
	3500 K	0.4030	0.3857	
35H		0.4061	0.3941	
ээп		0.4132	0.3976	
		0.4099	0.3890	
	3000 K	0.4291	0.3973	
30H		0.4333	0.4062	
зип		0.4395	0.4084	
		0.4351	0.3994	
	2700 K	0.4528	0.4046	
27H		0.4578	0.4138	
2/П		0.4638	0.4152	
		0.4586	0.4060	

EasyWhite Color Temperatures – 3-Step Ellipse						
Dir O. J.		Center Point		Major Axis	Minor Axis	Rotation Angle
Bin Code	ССТ	х	у	а	b	(°)
50G	5000 K	0.3447	0.3553	0.00840	0.00312	65.0
40G	4000 K	0.3818	0.3797	0.00939	0.00402	53.7
35G	3500 K	0.4073	0.3917	0.00927	0.00414	54.0
30G	3000 K	0.4338	0.4030	0.00834	0.00408	53.2
27G	2700 K	0.4577	0.4099	0.00834	0.00420	48.5



# PERFORMANCE GROUPS - CHROMATICITY ( $T_J = 85$ °C) - CONTINUED

EasyWhite Color Temperatures – 4-Step				
Code	CCT	х	у	
		0.3097	0.3196	
655		0.3079	0.3297	
65F	6500 K	0.3164	0.3382	
		0.3176	0.3275	
		0.3253	0.3325	
57F	5700 K	0.3249	0.3439	
37F	3700 K	0.3331	0.3514	
		0.3330	0.3393	
		0.3407	0.3459	
50F	5000 K	0.3415	0.3586	
301		0.3499	0.3654	
		0.3484	0.3521	
	4000 K	0.3744	0.3685	
40F		0.3782	0.3837	
401		0.3912	0.3917	
		0.3863	0.3758	
		0.3981	0.3800	
35F	3500 K	0.4040	0.3966	
331	3300 K	0.4186	0.4037	
		0.4116	0.3865	
		0.4242	0.3919	
30F	3000 K	0.4322	0.4096	
301	3000 K	0.4449	0.4141	
		0.4359	0.3960	
		0.4475	0.3994	
27F	2700 K	0.4573	0.4178	
2/1	2700 K	0.4695	0.4207	
		0.4589	0.4021	



# PERFORMANCE GROUPS - CHROMATICITY ( $T_J = 85$ °C) - CONTINUED

ANSI White Bins				
Code	ССТ	Bin Code	х	у
			0.3048	0.3207
		1A0	0.3130	0.3290
		IAU	0.3144	0.3186
			0.3068	0.3113
			0.3028	0.3304
	6500 K	1B0	0.3115	0.3391
		IRO	0.3130	0.3290
051			0.3048	0.3207
0E1		0.3115 1C0 0.3205 0.3213 0.3130	0.3115	0.3391
			0.3205	0.3481
			0.3213	0.3373
			0.3130	0.3290
			0.3130	0.3290
		100	0.3213	0.3373
		1D0	0.3221	0.3261
			0.3144	0.3186

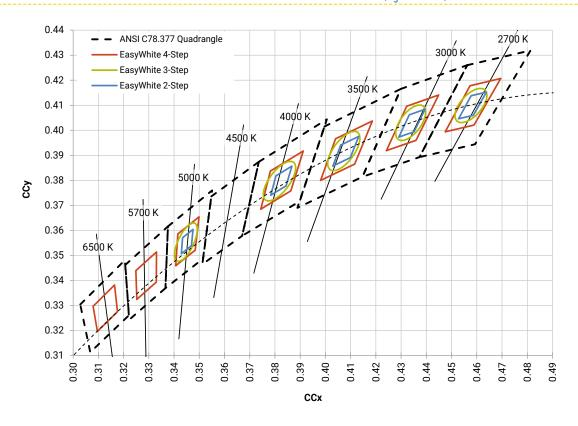
ANSI White Bins				
Code	сст	Bin Code	х	у
			0.3215	0.3350
		2A0	0.3290	0.3417
		ZAU	0.3290	0.3300
			0.3222	0.3243
			0.3207	0.3462
	5700 K	2B0	0.3290	0.3538
		2B0	0.3290	0.3417
050			0.3215	0.3350
0E2		0.3290 0.3376 2C0 0.3371	0.3290	0.3538
			0.3376	0.3616
			0.3490	
			0.3290	0.3417
			0.3290	0.3417
		2D0	0.3371	0.3490
			0.3366	0.3369
			0.3290	0.3300

ANSI White Bins				
Code	ССТ	Bin Code	х	у
			.3371	.3490
		3A0	.3451	.3554
		SAU	.3440	.3427
			.3366	.3369
	5000 K		.3376	.3616
		3B0	.3463	.3687
		360	.3451	.3554
0E3			.3371	.3490
UES		3C0	.3463	.3687
			.3551	.3760
			.3533	.3620
			.3451	.3554
		.3451 .3533 3D0 .3515	.3554	
			.3533	.3620
			.3515	.3487
			.3440	.3427

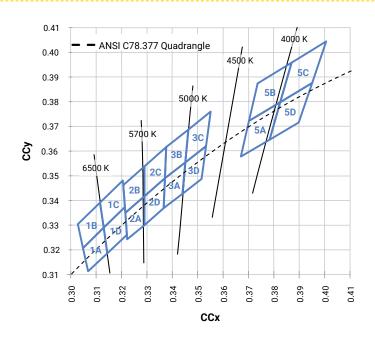
ANSI White Bins				
Code	ССТ	Bin Code	х	у
			.3670	.3578
		5A0	.3702	.3722
		SAU	.3825	.3798
			.3783	.3646
			.3702	.3722
	4000 K	5B0	.3736	.3874
		360	.3869	.3958
0E5			.3825	.3798
UES		.38	.3825	.3798
			.3869	.3958
		300	.4006	.4044
			.3950	.3875
			.3783	.3646
		500	.3825	.3798
		5D0	.3950	.3875
			.3898	.3716

# CREE 💠

# CREE EASYWHITE® BINS PLOTTED ON THE 1931 CIE COLOR SPACE (T, = 85 °C)



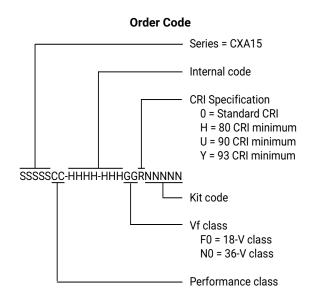
## CREE ANSI WHITE BINS PLOTTED ON THE 1931 CIE COLOR SPACE (T, = 85 °C)

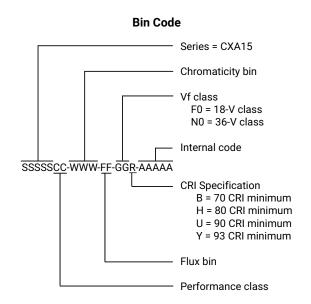




## **BIN AND ORDER CODE FORMATS**

Bin codes and order codes are configured as follows:





## **MECHANICAL DIMENSIONS**

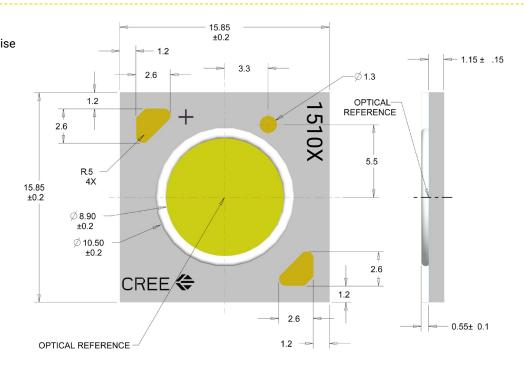
Dimensions are in mm.
Tolerances unless otherwise

specified: ±.13

x° <u>+</u>1°

## Meaning of 1510X

1510F = 18-V CXA1510 1510N = 36-V CXA1510





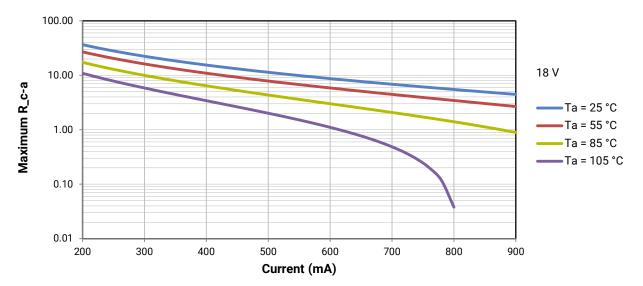
#### THERMAL DESIGN

The CXA family of LED arrays can include over a hundred different LED die inside one package, and thus over a hundred different junction temperatures  $(T_j)$ . Cree has intentionally removed junction-temperature-based operating limits and replaced the commonplace maximum  $T_j$  calculations with maximum ratings based on forward current  $(I_F)$  and case temperature  $(T_C)$ . No additional calculations are required to ensure that the CXA LED is being operated within its designed limits. LES temperature measurement provides additional verification of good thermal design. Please refer to page 3 for the Operating Limit specifications.

There is no need to calculate for  $T_J$  inside the package, as the thermal management design process, specifically from  $T_{SP}$  to ambient  $(T_a)$ , remains identical to any other LED component. For more information on thermal management of Cree XLamp LEDs, please refer to the Thermal Management application note. For CXA soldering recommendations and more information on thermal interface materials (TIM), LES temperature measurement, and connection methods, please refer to the Cree XLamp CX Family LEDs soldering and handling document. The CX Family LED besign Guide provides basic information on the requirements to use Cree XLamp CXA LEDs successfully in luminaire designs.

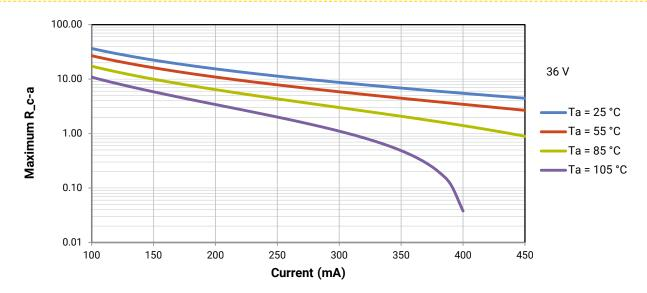
To keep the CXA1510 LED at or below the maximum rated Tc, the case to ambient temperature thermal resistance (R\_c-a) must be at or below the maximum R\_c-a value shown on the following graphs, depending on the operating environment. The y-axis in the graphs is a base 10 logarithmic scale.

As the figure at right shows, the R\_c-a value is the sum of the thermal resistance of the TIM (R\_tim) plus the thermal resistance of the heat sink (R\_hs).





## **THERMAL DESIGN - CONTINUED**





#### **NOTES**

#### Measurements

The luminous flux, radiant power, chromaticity, forward voltage and CRI measurements in this document are binning specifications only and solely represent product measurements as of the date of shipment. These measurements will change over time based on a number of factors that are not within Cree's control and are not intended or provided as operational specifications for the products. Calculated values are provided for informational purposes only and are not intended as specifications.

## **Pre-Release Qualification Testing**

Please read the LED Reliability Overview for details of the qualification process Cree applies to ensure long-term reliability for XLamp LEDs and details of Cree's pre-release qualification testing for XLamp LEDs.

#### **Lumen Maintenance**

Cree now uses standardized IES LM-80-08 and TM-21-11 methods for collecting long-term data and extrapolating LED lumen maintenance. For information on the specific LM-80 data sets available for this LED, refer to the public LM-80 results document.

Please read the Long-Term Lumen Maintenance application note for more details on Cree's lumen maintenance testing and forecasting. Please read the Thermal Management application note for details on how thermal design, ambient temperature, and drive current affect the LED junction temperature.

## **RoHS Compliance**

The levels of RoHS restricted materials in this product are below the maximum concentration values (also referred to as the threshold limits) permitted for such substances, or are used in an exempted application, in accordance with EU Directive 2011/65/EC (RoHS2), as implemented January 2, 2013. RoHS Declarations for this product can be obtained from your Cree representative or from the Product Ecology section of the Cree website..

## **UL® Recognized Component**

Level 4 enclosure consideration. The LED package or a portion thereof has been investigated as a fire and electrical enclosure per ANSI/ UL 8750.

## **Vision Advisory**

WARNING: Do not look at an exposed lamp in operation. Eye injury can result. For more information about LEDs and eye safety, please refer to the LED Eye Safety application note.



## **PACKAGING**

Cree CXA1510 LEDs are packaged in trays of 20. Five trays are sealed in an anti-static bag and placed inside a carton, for a total of 100 LEDs per carton. Each carton contains 100 LEDs from the same performance bin.

