

# Cascadable Amplifier 2000 to 6000 MHz

Rev. V5

#### **Features**

- Low Noise Figure: 1.5 dB
- Medium Output Power: +18 dBm
- High Efficiency: 58 mA @ +5 V<sub>DC</sub>
- pHEMT Amplifier


### **Description**

The A6011 RF amplifier is a discrete hybrid design, which uses thin film manufacturing processes for accurate performance and high reliability.

This single stage GaAs FET feedback amplifier design displays impressive performance characteristics over a broadband frequency range. An RF choke is used for DC power supply decoupling.

Both the TO-8 and surface mount packages are hermetically sealed, and environmental screening is available per MIL-STD-883.

#### **Product Image**



#### **Ordering Information**

Part Number	Package	
A6011	TO-8	
SMA6011	Surface Mount	
CA6011 **	SMA Connectorized	

<sup>\*\*</sup> The connectorized version is not RoHS compliant.

### Electrical Specifications: $Z_0 = 50 \Omega$ , $V_{CC} = +5 V_{DC}$

Davamatan	Units	lluita	lluita	Typical	Guara	ınteed
Parameter		25°C	0° to 50°C	-54° to +85°C*		
Frequency	GHz	1.5 - 6.0	2.0 - 6.0	2.0 - 6.0		
Small Signal Gain (min.)	dB	14.8	13.5	12.5		
Gain Flatness (max.)	dB	±0.6	±0.9	±1.1		
Reverse Isolation	dB	16	_	_		
Noise Figure (max.)	dB	1.5	2.5	3.0		
Power Output @ 1 dB comp. (min.)	dBm	18.0	16.5	16.0		
IP3	dBm	+30	_	_		
IP2	dBm	+45	_	_		
Second Order Harmonic IP	dBm	+50	_	_		
VSWR Input / Output (max.)	Ratio	1.9:1 / 1.9:1	2.1:1 / 2.1:1	2.2:1 / 2.2:1		
DC Current @ 5 Volts (max.)	mA	58	65	70		

 $<sup>^{\</sup>star}$  Over temperature performance limits for part number CA6011, guaranteed from 0°C to +50°C only.

1



Cascadable Amplifier 2000 to 6000 MHz

Rev. V5

### **Absolute Maximum Ratings**

Parameter	Absolute Maximum
Storage Temperature	-62°C to +150°C
Case Temperature	125°C
DC Voltage	+7 V
Continuous Input Power	+13 dBm
Short Term Input power (1 minute max.)	100 mW
Peak Power (3 µsec max.)	0.25 W
"S" Series Burn-In Temperature (case)	125°C

### Thermal Data: $V_{CC} = +5 V_{DC}$

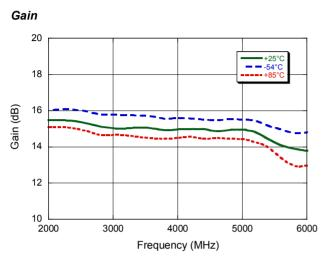
Parameter	Rating
Thermal Resistance θ <sub>jc</sub>	47°C/W
Transistor Power Dissipation P <sub>d</sub>	0.2 W
Junction Temperature Rise Above Case T <sub>jc</sub>	+9.4°C



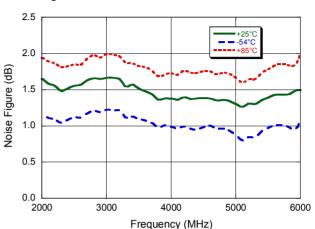
# Cascadable Amplifier 2000 to 6000 MHz

Rev. V5

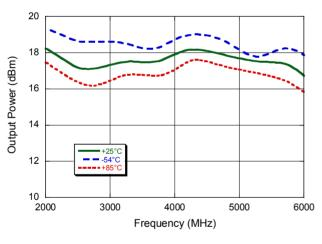
### **Typical Performance Curves**



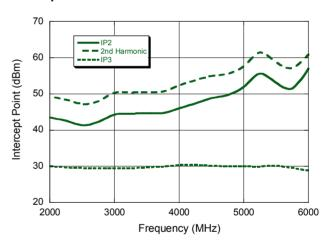
#### Noise Figure



#### Pout @ 1 dB Gain Compression

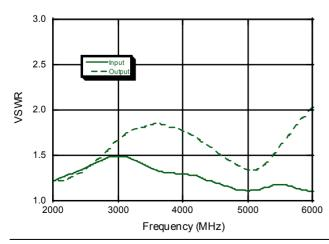


#### Intercept Points



#### **VSWR**

3



MACOM Technology Solutions Inc. (MACOM) and its affiliates reserve the right to make changes to the product(s) or information contained herein without notice.

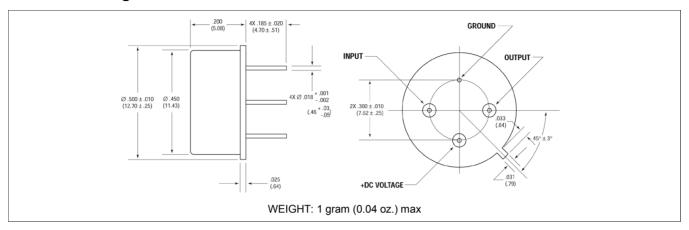
Visit <a href="https://www.macom.com">www.macom.com</a> for additional data sheets and product information.



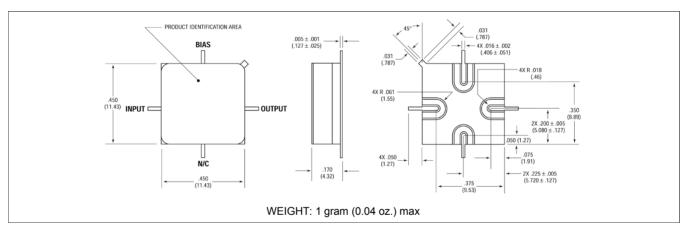
# Cascadable Amplifier 2000 to 6000 MHz

Rev. V5

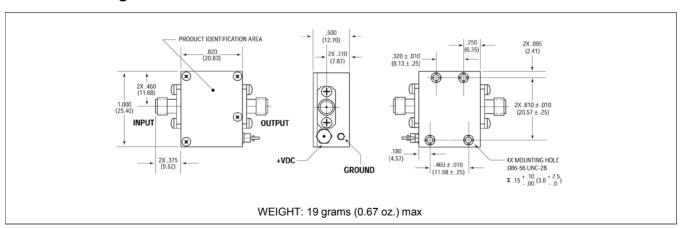
## Outline Drawing: TO-8 \*



## Outline Drawing: Surface Mount \*



### Outline Drawing: SMA Connectorized \*



\* Dimensions are inches (millimeters) ±0.015 (0.38) unless otherwise specified.

4



Cascadable Amplifier 2000 to 6000 MHz

Rev. V5

#### MACOM Technology Solutions Inc. All rights reserved.

Information in this document is provided in connection with MACOM Technology Solutions Inc ("MACOM") products. These materials are provided by MACOM as a service to its customers and may be used for informational purposes only. Except as provided in MACOM's Terms and Conditions of Sale for such products or in any separate agreement related to this document, MACOM assumes no liability whatsoever. MACOM assumes no responsibility for errors or omissions in these materials. MACOM may make changes to specifications and product descriptions at any time, without notice. MACOM makes no commitment to update the information and shall have no responsibility whatsoever for conflicts or incompatibilities arising from future changes to its specifications and product descriptions. No license, express or implied, by estoppels or otherwise, to any intellectual property rights is granted by this document.

THESE MATERIALS ARE PROVIDED "AS IS" WITHOUT WARRANTY OF ANY KIND, EITHER EXPRESS OR IMPLIED, RELATING TO SALE AND/OR USE OF MACOM PRODUCTS INCLUDING LIABILITY OR WARRANTIES RELATING TO FITNESS FOR A PARTICULAR PURPOSE, CONSEQUENTIAL OR INCIDENTAL DAMAGES, MERCHANTABILITY, OR INFRINGEMENT OF ANY PATENT, COPYRIGHT OR OTHER INTELLECTUAL PROPERTY RIGHT. MACOM FURTHER DOES NOT WARRANT THE ACCURACY OR COMPLETENESS OF THE INFORMATION, TEXT, GRAPHICS OR OTHER ITEMS CONTAINED WITHIN THESE MATERIALS. MACOM SHALL NOT BE LIABLE FOR ANY SPECIAL, INDIRECT, INCIDENTAL, OR CONSEQUENTIAL DAMAGES, INCLUDING WITHOUT LIMITATION, LOST REVENUES OR LOST PROFITS, WHICH MAY RESULT FROM THE USE OF THESE MATERIALS.

MACOM products are not intended for use in medical, lifesaving or life sustaining applications. MACOM customers using or selling MACOM products for use in such applications do so at their own risk and agree to fully indemnify MACOM for any damages resulting from such improper use or sale.

## **Mouser Electronics**

**Authorized Distributor** 

Click to View Pricing, Inventory, Delivery & Lifecycle Information:

MACOM: