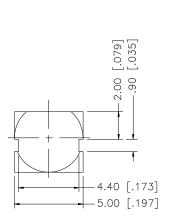
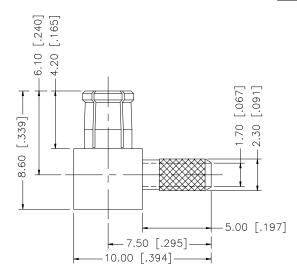
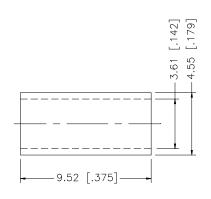
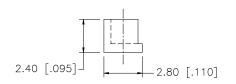
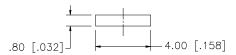
REV.	DATE	DESCRIPTION							
Α	01/13/99	ADD CRIMP NOTES / CHANGE FERRULE DIMS.							
В	05/01/04	UPDATE DRAWING FORMAT							

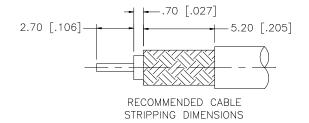












## NOTE:

- 1. CRIMPED FERRULE HEX CRIMP SIZE .151"
- 2. CONTACT PIN TO SOLDER

8					IN MILLIMETERS. DIMENSIONS IN [ ] ARE IN INCHES AND FOR CUSTOMER REFERANCE ONLY.	APPROVALS		DATE	Δ <b></b>	Amphonal Connov				
7			UNLESS OTHERWISE SPECIFIED TOLERANCES FOR MILLIMETERS ARE:	DRAWN	G.R.S.	05/01/04	Amphenol Connex							
6	FERRULE	COPPER	GOLD	1		CHECKED	ı		PART DESCRIPTION	DT DESCRIPTION				
5	COVER	BRASS	GOLD	1	8 - 30mm ± 0.40mm 30 - 120mm ± 0.50mm	ISSUED SHEET 4 OF 4			MCX R/A CRIMP PLUG (FOR RG-316U/D)					
4	INSULATOR	DELRIN	NATURAL	1										
3	CONTACT PIN	BRASS	GOLD	1	UNLESS OTHERWISE SPECIFIED TOLERANCES FOR INCHES ARE:									
2	INSULATOR	TEFLON	NATURAL	1	$.020315 = \pm 0.007$ "	15 - 1.180 = ± 0.015" 80 - 4.724 = ± 0.020"  CAD FILE		PART NO.						
1	BODY	BER. COPPER	GOLD	1	1 .315 - 1.180 = ± 0.015 1.180 - 4.724 = ± 0.020"			252119						
	DESCRIPTION	MATERIAL	FINISH	QTY					DWG. NO.		REV.	SIZE .	SCALE	
	DESCRIPTION	MATERIAL			DO NOT SCALE DRAWING			119.DWG	252	2119.DWG	REV. B	A	NA NA	

## **Mouser Electronics**

**Authorized Distributor** 

Click to View Pricing, Inventory, Delivery & Lifecycle Information:

 $\frac{\text{Amphenol}}{\frac{252119}{}}$