

# Inductors for power circuits

Wound ferrite

**CLF-NI-D** series

# CLF7045NI-D type

CLF7045NI-D



### REMINDERS FOR USING THESE PRODUCTS

Before using these products, be sure to request the delivery specifications.

### SAFETY REMINDERS

Please pay sufficient attention to the warnings for safe designing when using these products.

# The storage period is less than 12 months. Be sure to follow the storage conditions (Temperature: 5 to 40°C, Humidity: 10 to 75% RH or less). If the storage period elapses, the soldering of the terminal electrodes may deteriorate. Soldering corrections after mounting should be within the range of the conditions determined in the specifications. If overheated, a short circuit, performance deterioration, or lifespan shortening may occur. Do not use products that have received any excessive mechanical shock such as by being dropped. When embedding a printed circuit board where a chip is mounted to a set, be sure that residual stress is not given to the chip due to the overall distortion of the printed circuit board and partial distortion such as at screw tightening portions. Self heating (temperature increase) occurs when the power is turned ON, so the tolerance should be sufficient for the set thermal design. Do not expose the products to magnets or magnetic fields. The performance of the product may deteriorate if coating materials are used, thus please assess the situation beforehand by taking this factor into consideration.

- Do not use for a purpose outside of the contents regulated in the delivery specifications.
- The products listed on this catalog are intended for use in general electronic equipment (AV equipment, telecommunications equipment, home appliances, amusement equipment, computer equipment, personal equipment, office equipment, measurement equipment, industrial robots) under a normal operation and use condition.

The products are not designed or warranted to meet the requirements of the applications listed below, whose performance and/or quality require a more stringent level of safety or reliability, or whose failure, malfunction or trouble could cause serious damage to society, person or property.

If you intend to use the products in the applications listed below or if you have special requirements exceeding the range or conditions set forth in the each catalog, please contact us.

- (1) Aerospace/Aviation equipment
- (2) Transportation equipment (electric trains, ships, etc.)
- (3) Medical equipment
- (4) Power-generation control equipment
- (5) Atomic energy-related equipment
- (6) Seabed equipment
- (7) Transportation control equipment

- (8) Public information-processing equipment
- (9) Military equipment
- (10) Electric heating apparatus, burning equipment
- (11) Disaster prevention/crime prevention equipment
- (12) Safety equipment
- (13) Other applications that are not considered general-purpose applications

When designing your equipment even for general-purpose applications, you are kindly requested to take into consideration securing protection circuit/device or providing backup circuits in your equipment.



# **Inductors for power circuits Wound ferrite**

Product compatible with RoHS directive
Halogen-free
Compatible with lead-free solder
AEC-Q200

# Overview of CLF7045NI-D type

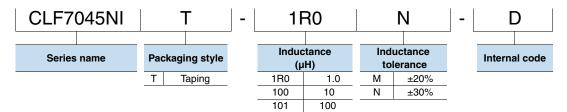
### FEATURES

- Magnetic shield type wound inductor for power circuits.
- It can be used at a wide temperature range. –55 to +150°C (Including self-temperature rise)
- 1 to 470µH, wide E-6 Series lineup allows for various usages.

### APPLICATION

Equipment used for automobiles (ECM, airbags, headlights, electronic power steering, meters, ABS, other)

### PART NUMBER CONSTRUCTION



### ■ OPERATING TEMPERATURE RANGE, PACKAGE QUANTITY, PRODUCT WEIGHT

	Temperat	ure range	Package quantity	Individual weight
Туре	Operating temperature*	Storage temperature**		
	(°C)	(°C)	(pieces/reel)	(g)
CLF7045NI-D	-55 to +150	-55 to +150	1000	0.8

<sup>\*</sup> Operating temperature range includes self-temperature rise.

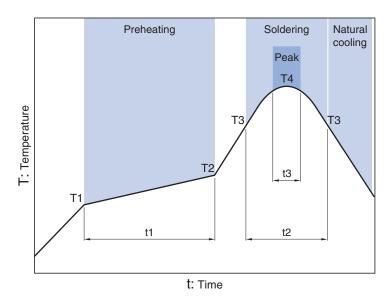
<sup>\*\*</sup> The Storage temperature range is for after the circuit board is mounted.

RoHS Directive Compliant Product: See the following for more details.https://product.tdk.com/info/en/environment/rohs/index.html

O Halogen-free: Indicates that CI content is less than 900ppm, Br content is less than 900ppm, and that the total CI and Br content is less than 1500ppm.



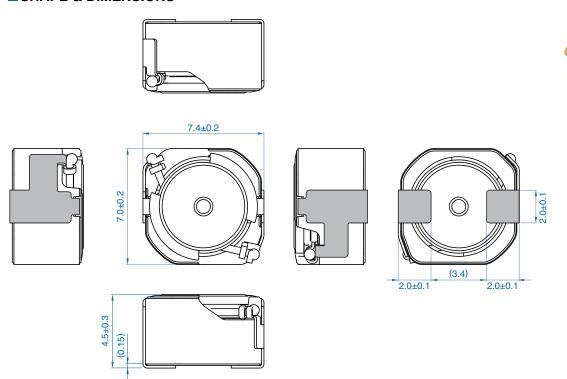
### ■ RECOMMENDED REFLOW PROFILE



Soldering Preheating Peak Temp. Time Temp. Time Temp. Time T1 T2 **T**4 Т3 t2 t3 t1 150°C 180°C 60 to 120s 230°C 10 to 30s 245°C 5s

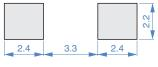


### ■SHAPE & DIMENSIONS



Dimensions in mm

### ■ RECOMMENDED LAND PATTERN



Dimensions in mm



### **■ ELECTRICAL CHARACTERISTICS**

### **CHARACTERISTICS SPECIFICATION TABLE**

L		Measuring	DC resistance	Rated curr	ent*		Part No.
		frequency		Isat		Itemp	
(μH)	Tolerance	(kHz)	$(\Omega)$	(A)max.	(A)typ.	(A)typ.	
1.0	±30%	100	0.009±30%	8.50	11.0	6.50	CLF7045NIT-1R0N-D
1.5	±30%	100	0.010±30%	6.30	8.60	5.40	CLF7045NIT-1R5N-D
2.2	±30%	100	0.013±30%	6.20	6.30	5.10	CLF7045NIT-2R2N-D
3.3	±30%	100	0.016±30%	4.70	6.00	4.80	CLF7045NIT-3R3N-D
4.7	±30%	100	0.018±30%	4.10	4.80	4.10	CLF7045NIT-4R7N-D
6.8	±30%	100	0.022±30%	3.10	4.10	3.90	CLF7045NIT-6R8N-D
10	±20%	100	0.033±20%	3.00	3.40	3.10	CLF7045NIT-100M-D
15	±20%	100	0.055±20%	2.30	2.80	2.60	CLF7045NIT-150M-D
22	±20%	100	0.069±20%	1.70	2.40	2.20	CLF7045NIT-220M-D
33	±20%	100	0.097±20%	1.60	1.90	1.80	CLF7045NIT-330M-D
47	±20%	100	0.130±20%	1.26	1.60	1.70	CLF7045NIT-470M-D
68	±20%	100	0.170±20%	1.08	1.30	1.50	CLF7045NIT-680M-D
100	±20%	100	0.260±20%	0.81	1.10	1.05	CLF7045NIT-101M-D
150	±20%	100	0.430±20%	0.69	0.89	0.95	CLF7045NIT-151M-D
220	±20%	100	0.550±20%	0.56	0.71	0.75	CLF7045NIT-221M-D
330	±20%	100	0.800±20%	0.50	0.60	0.58	CLF7045NIT-331M-D
470	±20%	100	1.200±20%	0.41	0.50	0.46	CLF7045NIT-471M-D

<sup>\*</sup> Rated current: smaller value of either Isat or Itemp.

Isat: When based on the inductance change rate (30% below the nominal value)

Itemp: When based on the temperature increase (Temperature increase of 40°C by self heating)

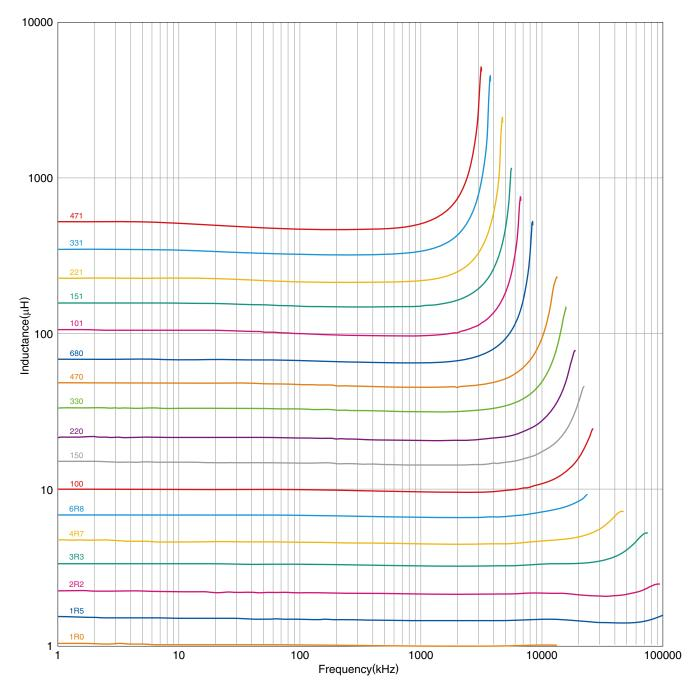
### O Measurement equipment

Measurement item	Product No.	Manufacturer
L	4285A	Keysight Technologies
DC resistance	AN-114N	ADEX
Rated current Isat	4285A+42841A+42842C	Keysight Technologies



### **ELECTRICAL CHARACTERISTICS**

### □L FREQUENCY CHARACTERISTICS GRAPH



### O Measurement equipment

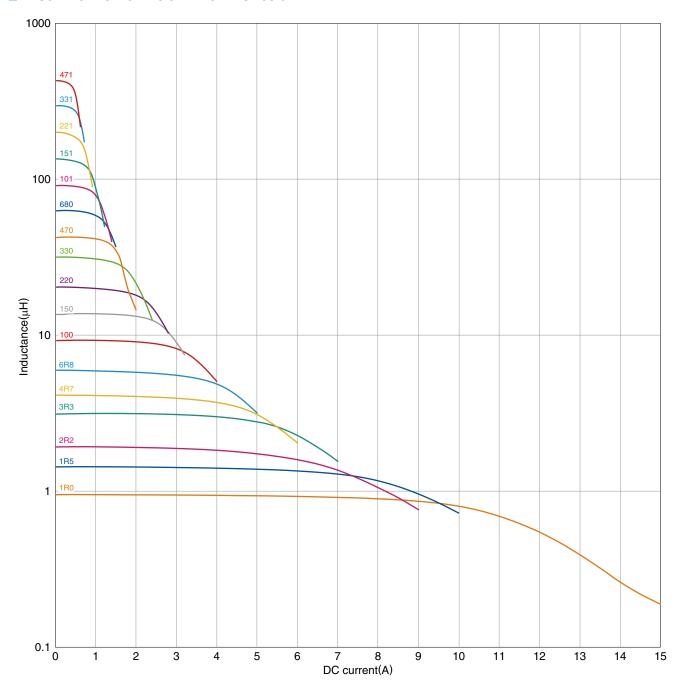
Product No.	Manufacturer
4294A	Keysight Technologies

<sup>\*</sup> Equivalent measurement equipment may be used.



### **ELECTRICAL CHARACTERISTICS**

### □INDUCTANCE VS. DC BIAS CHARACTERISTICS GRAPH



### O Measurement equipment

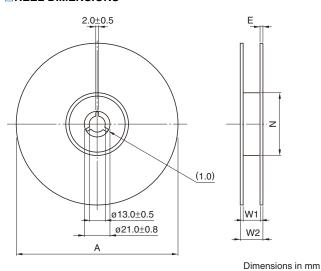
Product No.	Manufacturer
4294A	Keysight Technologies

<sup>\*</sup> Equivalent measurement equipment may be used.



### **■PACKAGING STYLE**

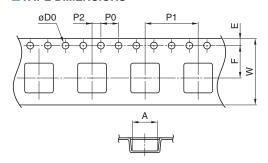
### □REEL DIMENSIONS



Type	Α	W1	W2	N	E	
CLF7045NI-D	ø330	16.4	22.4	ø100	2	

<sup>\*</sup> These values are typical values.

### **TAPE DIMENSIONS**





Dimensions in mm

Type	Α	В	øD0	E	F	P0	P1	P2	W	K2	t
CLF7045NI-D	7.8	7.4	1.5+0.1/-0	1.75±0.1	7.5±0.1	4.0±0.1	12.0±0.1	2.0±0.1	16.0±0.3	5.4	0.4

### **Mouser Electronics**

**Authorized Distributor** 

Click to View Pricing, Inventory, Delivery & Lifecycle Information:

### TDK:

CLF7045T-1R5N CLF7045T-3R3N CLF7045T-2R2N CLF7045T-150M CLF7045T-6R8N CLF7045T-100M CLF7045T-1220M CLF7045T-4R7N CLF7045T-6R8N-D CLF7045T-470M-D CLF7045T-471M-D CLF7045T-1R5N-D CLF7045T-100M-D CLF7045T-2R2N-D CLF7045T-331M-D CLF7045T-680M-D CLF7045T-221M-D CLF7045T-1R0N-D CLF7045T-101M-D CLF7045T-3R3N-D CLF7045T-151M-D CLF7045T-150M-D CLF7045T-220M-D CLF7045T-4R7N-D CLF7045T-330M-D CLF7045T-330M CLF7045T-1R0N CLF7045T-150M-H CLF7045T-680M-H CLF7045T-151M-H CLF7045T-1R0N-H CLF7045T-3R3N-H CLF7045T-220M-H CLF7045T-471M-H CLF7045T-1R5N-H CLF7045T-470M-H CLF7045T-4R7N-H CLF7045T-221M-H CLF7045T-330M-H CLF7045T-6R8N-H CLF7045T-331M-H CLF7045T-101M-H CLF7045T-321M-H CLF7045T-101M-H CLF7045T-101M-H CLF7045T-101M-H CLF7045T-101M-CLF7045T-101M-CLF7045T-101M-CLF7045T-101M-CLF7045T-101M-CLF7045T-101M-CLF7045T-101M-CLF7045T-101M-CA CLF7045T-101M-CA CLF7045T-470M-CA CLF7045T-383N-CA CLF7045T-680M-CA CLF7045T-151M-CA CLF7045T-150M-CA CLF7045T-18N-CA CLF7045T-150M-CA CLF7045T-18N-CA CLF7045T-11M-CA CLF7045T-330M-CA CLF7045T-6R8N-CA CLF7045T-150M-CA CLF7045T-18N-CA CLF7045T-150M-CA CLF7045T-18N-CA CLF7045T-150M-CA CLF7045T-18N-CA CLF7045T-150M-CA CLF7045T-18N-CA CLF7045T-150M-CA CLF7045T-18N-CA CLF7045T-101M-CA CLF7045T-330M-CA CLF7045T-6R8N-CA CLF7045T-18N-CA CLF7045T-6R8N-CA CLF7045T-18N-CA CLF7045T-18N-CA CLF7045T-18N-CA CLF7045T-6R8N-CA CLF7045T-18N-CA CLF7045T-18N-CA CLF7045T-6R8N-CA CLF7045T-18N-CA CLF7045T-18N-CA CLF7045T-18N-CA CLF7045T-6R8N-CA CLF7045T-18N-CA CLF7045T-18N-CA CLF7045T-18N-CA CLF7045T-6R8N-CA CLF7045T-18N-CA CLF7045T-18N-CA CLF7045T-6R8N-CA CLF7045T-18N-CA CLF7045T-18N-CA CLF7045T-18N-CA CLF7045T-18N-CA CLF7045T-18N-CA CLF7045T-18N-CA CLF7045T-18N-CA CLF7045