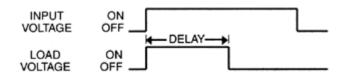


Timing Mode:

Upon application of power the load is energized and the time delay cycle is initiated. At the end of the delay time the load is de-energized. Reset is accomplished by removing input power.

Timing Diagram:




Contact Information:

Solid state switching device 1 form A; normally open series connection. Continuous current rating 2 amperes. Maximum inrush 20 amperes. Voltage drop 2.5 volts RMS or less @ 2 amperes. (For 10 ampere load current rating consult factory)

Timing Specifications:

Timing: Factory fixed, or .1 seconds to 100 hours in any of the ranges below. Timing is set by user supplied resistor or potentiometer. Custom timing available.



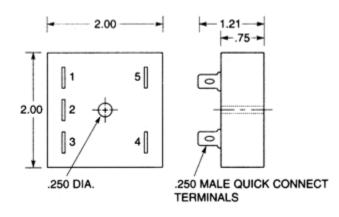
Timing ranges:

- .1 to 10 seconds
- .2 to 20 seconds
- 1 to 100 seconds
- 10 to 1000 seconds
- .1 to 10 minutes

1 to 100 minutes 10 to 1000 minutes .1 to 10 hours 1 to 100 hours


Timing tolerance: fixed units +/- 10% Timing repeatability: 2% Timing cycle interrupt transfer: none

Outline Dimensions:

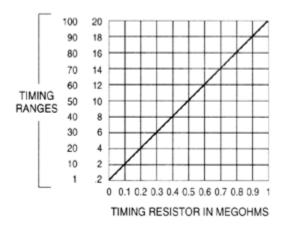


AC (60 Hz) and DC Input Voltages & Limits

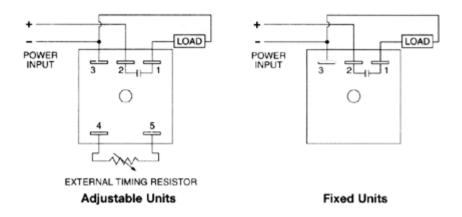
Nominal	Minimum	Maximum	
12V	10V	14V	
24V	20V	28V	
48V	41V	55V	
110V	95V	125V	
120V	105V	130V	
230V	190V	255V	



External Resistor Selection:

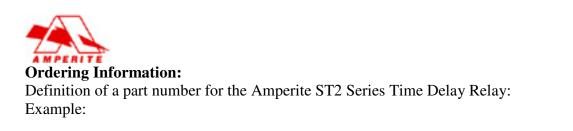



Wiring Diagrams:



Mechanical Information:

Enclosure 2 X 2 X 3/4 inch black plastic, epoxy sealed. Center hole mounting. Three or five 1/4 inch quick connect male terminals





<u>12</u>	<u>0 A</u>	. <u>1</u>	- <u>10</u>	M	<u>ST2</u>
1	1	1	1	1	1
A	В	С	D	E	F

A: Denotes nominal input voltage. Voltages available: 12V, 24V, 120V & 230V AC; 12V, 24V, 48V & 110V DC. **Custom voltages are available**.

B: Denotes type of input power required for operation: A = AC - Alternating Current; D = DC - Direct Current.

C & D: Denotes range of adjustability by using an external resistor or potentiometer, where C is the minimum timing and D is the maximum timing. Standard timing span is 100:1. For fixed timing units specify a single number.

E: Denotes unit of time delay: S=seconds; M=minutes; H=hours.

F: Denotes Amperite ST2 Series solid state, normally open time delay.

Solving Your Relay Requirements Since 1922