
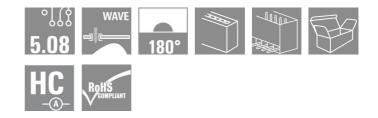


Weidmüller Interface GmbH & Co. KG

Klingenbergstraße 16 D-32758 Detmold Germany Fon: +49 5231 14-0 Fax: +49 5231 14-292083 www.weidmueller.com





Pin headers in glass-fibre-reinforced plastic with straight wire outlet; optimised for wave soldering. The flange variant (F) can be screwed onto the respective counter piece or the circuit board. There is no need for an extra screw to connect the circuit board when the solder flange (LF) version is used. This also protects the solder points from mechanical strain. All pin headers can be manually coded or ordered pre-coded. HC = High Current.

General ordering data

Туре	SL 5.08HC/10/180G 3.2SN OR BX		
Order No.	<u>1146910000</u>		
Version	PCB plug-in connector, male header, closed side, Solder connection, 5.08 mm, No. of poles: 10, 180°, Solder pin length (I): 3.2 mm, tinned, Orange, Box		
GTIN (EAN)	4032248108602		
Qty.	50 pc(s).		
Product data	IEC: 400 V / 24 A UL: 300 V / 18.5 A		
Packaging	Box		

Technical data

Dimensions and weights

Net weight	4.26 g		
System parameters			
Product family	OMNIMATE Signal - series BL/SL 5.08	Mounting onto the PCB	Solder connection
Outgoing elbow	180°	Pitch in mm (P)	5.08 mm
Pitch in inches (P)	0.2 inch	No. of poles	10
Solder pin length (I)	3.2 mm	Solder pin length tolerance	0 / -0.3 mm
Solder pin dimensions	d = 1.2 mm, Octagonal	Can be coded	Yes
Number of solder pins per pole	1	Solder eyelet hole diameter (D)	1.3 mm
Solder eyelet hole diameter tolerance (I		L1 in mm	45.72 mm
L1 in inches	1.8 inch	Insulation resistance	≥ 10 ⁸ Ω
Material data			
Inculating material	PA GF	Colour	Orango
Insulating material		UL 94 flammability rating	Orange V-0
CTI	<u> </u>	Contact material	Cu-Leg
Contact surface	tinned	Operating temperature, min.	-50 °C
Operating temperature, max.	100 °C	Temperature range, installation, min.	-50°C
Temperature range, installation, max.	100 °C	Max. relative humidity during storage	80 %
		wax relative naminary daming conage	
Rating data acc. to IEC 60664	-1 / IEC 0 1964		
Rated current, min. no. of poles		Rated current, max. no. of poles	
(TU=20°C)	24 A	(Tu=20°C)	19 A
Rated current, number of poles Tu=40°C), min	21 A	Rated current, number of poles (Tu=40°C), max.	16.5 A
Rated voltage for surge voltage class / pollution degree III/3	250 V	Rated impulse voltage for surge voltage class/ contamination degree III/3	4 kV
Rated voltage for surge voltage class /		Rated impulse voltage for surge voltage	
pollution degree III/2	320 V	class/ pollution degree III/2	4 kV
Rated voltage for surge voltage class / pollution degree II/2	400 V	Rated impulse voltage for surge voltage class/ pollution degree II/2	4 kV
CSA rating data			
Rated voltage (Use group B)	300 V	Rated current (use group B)	18.5 A
Rated voltage (Use group D)	300 V	Rated current (use group D)	18.5 A
	500 V	natou current luse group D	10.0 A
UL 1059 rating data			
Institute (cURus)		Certificate No. (cURus)	
	C T US		E60693
Rated voltage (use group B)	300 V	Rated current (use group B)	18.5 A
Rated voltage (use group D)	300 V	Rated current (use group D)	10 A
Classifications			
	FC002637	ETIM 5.0	EC002637
Classifications ETIM 4.0 ETIM 6.0	EC002637 EC002637	ETIM 5.0 eClass 6.2	EC002637 27-26-07-04

Weidmüller 🟵

Weidmüller Interface GmbH & Co. KG

Klingenbergstraße 16 D-32758 Detmold Germany Fon: +49 5231 14-0 Fax: +49 5231 14-292083 www.weidmueller.com

Creation date January 27, 2015 9:48:17 AM CET

Catalogue status xx.xx.xxxx / We reserve the right to make technical changes.

Technical data



Weidmüller Interface GmbH & Co. KG

Klingenbergstraße 16 D-32758 Detmold Germany Fon: +49 5231 14-0 Fax: +49 5231 14-292083 www.weidmueller.com

Notes	
Notes	Additional colours on request
	Gold-plated contact surfaces on request
	Rated current related to rated cross-section & min. No. of poles.
	• P on drawing = pitch
	 Rated data refer only to the component itself. Clearance and creepage distances to other components are to be designed in accordance with the relevant application standards.
IPC conformity	The products are developed, manufactured and delivered according to the internationally recognised IPC-A-610 standard, category "permissible". More extensive demands on the products can be evaluated on request.
Approvals	
Approvals	
ROHS	Conform

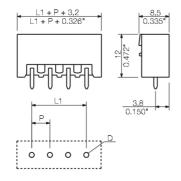
Creation date January 27, 2015 9:48:17 AM CET

Drawings

oad current I [A] 2!

20

10



BLZP 5.08HC/../180 - SL 5.08HC/../180

7V-K2.5 / IEC

40

50

60 70 90

ambi nt te

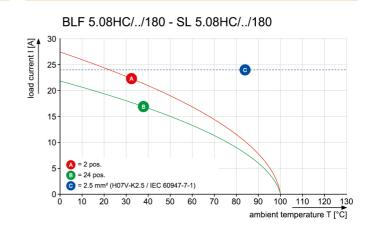
100 110 120

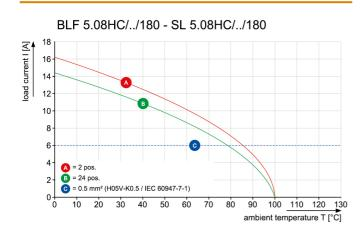
13 Ine T (°C)



Weidmüller Interface GmbH & Co. KG

Klingenbergstraße 16 D-32758 Detmold Germany Fon: +49 5231 14-0 Fax: +49 5231 14-292083 www.weidmueller.com





Creation date January 27, 2015 9:48:17 AM CET

Catalogue status xx.xx.xxxx / We reserve the right to make technical changes.