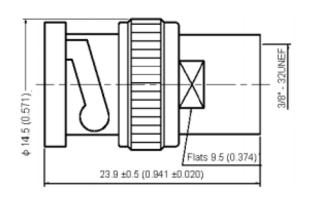
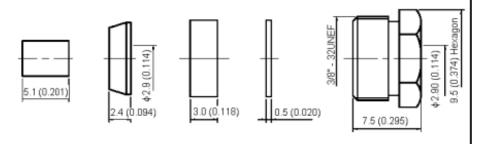


PART NO.

13-01-3 TGN RG179

REVISIONS								
ECN #	REV	DESCRIPTION	DRAWN	DATE	CHECKD	DATE	APPRVD	DATE
-	А	RELEASED	Nirosha	05/9/07	Suresh	05/9/07	G. C	20/9/07



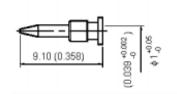


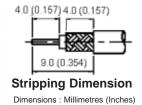
## Specifications:

Bodies : Brass per JIS-C3604. Centre Contact : Brass per JIS-C3604.

Insulation : PTFE per ASTM D1457 and ASTM D1710.

Part to be clean and free of burrs.





Inter data sheet and its Controls (the "Information") polong to the "Perferther Fairlet Lording her Croup') or a cliciosed to It. No licence is granted for the use of it of the thin for of any infolectual property rights is granted. The Information is subject to change with any ordine and property rights is granted. The Information is subject to change with soleleved to be accurate but the Group assumes no responsibility for its accuracy or completeness, any error in or omission from it or for any use made of it. Users of this lata sheet should check for themselves the Information and the suitability of the prodcentification of the Information and the Information are the Information or see of it (including liability resulting from negligence or where the Group was aware of the possibility of such loss or damage earling) is excluded. This will not operate to limit or restrict the Group's liability for death or personal injury resulting from its negligence.

TOLERANCES:

UNLESS OTHERWISE
SPECIFIED,
DIMENSIONS ARE
FOR REFERENCE
PURPOSES ONLY.

DRAWN BY:	DATE:
Nirosha	05/09/07
CHECKED BY:	DATE:
Suresh	05/09/07
APPROVED BY:	DATE:
G.Cook	20/09/07

DRAV	VING TITLE:						
		13-01-3 TGN RG179					
size A	DWG NO.	V10000571	ELECTRONIC FILE 1169722_DWG				REV <b>A</b>
SCALE: NTS		U.O.M.: mm (Inches)		SHEET:	1	OF	2



PART NO.

13-01-3 TGN RG179

Τ	REVISIONS								
E	ECN#	REV	DESCRIPTION	DRAWN	DATE	CHECKD	DATE	APPRVD	DATE
	-	Α	RELEASED	Nirosha	05/9/07	Suresh	05/9/07	G. C	20/9/07
Γ									

## **Specification Table**

Number	Description	Material	Finish	Part Number		
1	Shell	Zinc				
2	Body	Brass				
3	Insulation	PTFE	None			
4	Gasket	Rubber	None			
5	Washer	Brass	Nickel 100µ" Minimum			
6	Insulation	PTFE	None			
7	Spring Washer	SK-5		13-01-3 TGN RG179		
8	Washer	Brass	Nickel 100µ" Minimum			
9	Braid Clamp	biass				
10	Gasket	Rubber	None			
11	Washer		Niekal 400" Minimum			
12	Nut	Brass	Nickel 100μ" Minimum			
13	Centre Contact		Gold			

http://www.farnell.com

http://www.newark.com

http://www.cpc.co.uk

(the "Group") or are licensed to it. No licence is granted for the use of it other that information purposes in connection with the products to which it relates. No licence of any intellectual property rights is granted. The Information is subject to change with unfolce and repeaces all data sheets previously supplied. The Information supplied is believed to be accurate but the Group assumes no responsibility for its accuracy or completeness, any error in or omission from it not for any use made of it. Uses of this data sheet should check for themselves the information and the suitability of the products for their purpose and not make any assumptions based on information included or omitted. Liability for loss or damage resulting from any relation on the Information in Included or omitted. Liability of loss or damage resulting from any relation on the Information of the possibility of such loss or damage arising its excluded. This will not operate to limit or restrict the Group's liability for death or personal injury resulting from its negligence. SCF MULTICOMP is the registered trademark of the Group. O Premier Farnal Jior 200

TOLERANCES:
UNLESS OTHERWISE SPECIFIED, DIMENSIONS ARE FOR REFERENCE PURPOSES ONLY.

L	DRAWN BY:	DATE:	
Γ	Nirosha	05/09/07	l
Γ	CHECKED BY:	DATE:	r
Γ	Suresh	05/09/07	
I	APPROVED BY:	DATE:	ŀ
$\prod$	G.Cook	20/09/07	
_			_

:	DRAW	/ING TITLE:								
			13-01-3 T	13-01-3 TGN RG179						
	SIZE A	DWG NO.	M10000571	1/11/1/1/1/1/1/1/1/1/1/1/1/1/1/1/1/1/1			ELECTRONIC FILE 1169722 DWG			
-		E: NTS	U.O.M.: mm (Inches)		SHEET:		OI	2		