



- PC Board Mountable Pressure Sensor
- 0-50 mV Output
- Voltage Excitation
- Gage, Absolute, and Differential
- Temperature Compensated

## **DESCRIPTION**

The 1220 is a temperature compensated, piezoresistive silicon pressure sensor packaged in a dual-inline configuration and intended for cost sensitive applications where excellent performance and long-term stability are required.

When using the 1220 with a fixed voltage reference and current set resistor as shown in the application schematic, a span of 50mV and 1% interchangeability can be achieved. Integral temperature compensation is provided over a range of 0-50°C using laser-trimmed resistors. Gage, absolute, and differential pressure ranges from 0-2 psi to 0-100 psi are available. Multiple lead and tube configurations are available for specific applications.

Please refer to the 1220 1psi datasheet for low pressure applications. For current excitation, please refer to the Model 1210.

# **FEATURES**

- Dual-in-Line Package
- 0°C to 50°C Compensated Temperature Range
- ±0.1% Non Linearity
- 1.0% Interchangeable Span (provided by current set resistor)
- Solid State Reliability

## **APPLICATIONS**

- Medical Instruments
- Airspeed and Altitude Measurements
- Process Control
- Factory Automation
- Vacuum Measurement
- Handheld Calibrators

## STANDARD RANGES

Range	psia	psid	psig
0 to 2		•	•
0 to 5	•	•	•
0 to 15	•	•	•
0 to 30	•	•	•
0 to 50	•	•	•
0 to 100	•	•	•

**PARAMETERS** 



UNITS

mS

μV p-p

%Span

Rated

**NOTES** 

4

5

# PERFORMANCE SPECIFICATIONS

Ambient Temperature: 25°C (unless otherwise specified)

Supply Voltage: See application schematic

Span 49.5 50 50.5 mV 1 Zero Pressure Output -2 2 mV 2 Pressure Non Linearity -0.1 ±0.05 0.1 %Span 0.05 Pressure Hysteresis -0.05 ±0.01 %Span 2500 4400 6000 Input & Output Resistance Ω 0.5 Temperature Error - Span -0.5 ±0.3 %Span 3 Temperature Error – Zero -0.5 ±0.1 0.5 %Span 3 Thermal Hysteresis - Zero 3 ±0.1 %Span 1.235 Supply Voltage Reference ٧

MIN

TYP

1.0

1.0

±0.1

MAX

Compensated Temperature	0	50	°C	
Operating Temperature	-40	+125	°C	
Storage Temperature	-50	+150	°C	
Weight		3	grams	
Solder Temperature	250°C Max 5 Sec.			
Media	Non-Corrosive Dry Gases Compatible with Silicon, Pyrex, RTV, Ceramic, Nickel, Gold, and Aluminum			

#### Notes

1. Refer to application schematic.

Response Time (10% to 90%)

Long Term Stability (Offset & Span)

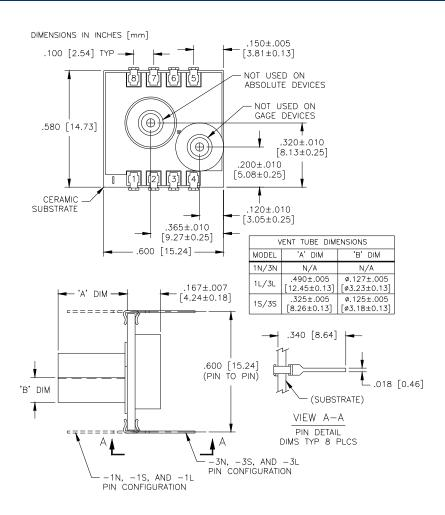
Output Noise (10Hz to 1kHz)

Pressure Overload

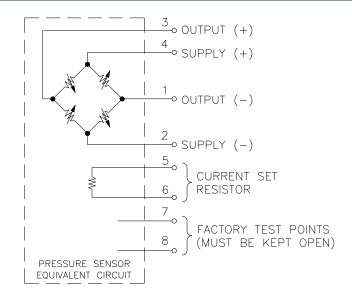
- Best fit straight line.
- 3. Maximum temperature error between 0°C and 50°C with respect to 25°C. For 2psi devices, Temperature Error -- Zero is ±1.25%.
- For a zero-to-full scale pressure step change.
- 5. Long term stability over a one year period with constant voltage and temperature.
- 6. 2X maximum for 100 psi device. 20psi maximum for 2 and 5 psi devices.



## **DIMENSIONS**

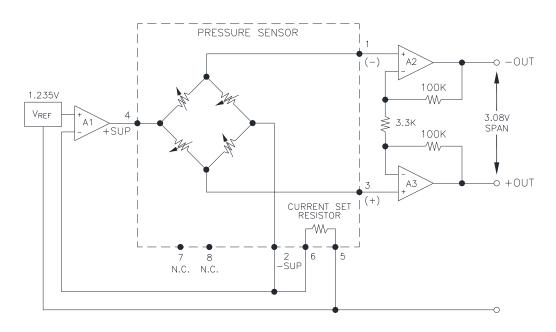


# **CONNECTIONS**

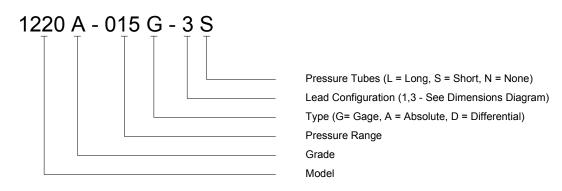




## **APPLICATION SCHEMATIC**



## **ORDERING INFORMATION**



### **NORTH AMERICA**

Measurement Specialties 45738 Northport Loop West Fremont, CA 94538 Tel: 1-800-767-1888

Fax: 1-510-498-1578

Sales: pfg.cs.amer@meas-spec.com

#### **EUROPE**

Measurement Specialties (Europe), Ltd. 26 Rue des Dames 78340 Les Clayes-sous-Bois, France Tel: +33 (0) 130 79 33 00

Fax: +33 (0) 134 81 03 59

Sales: pfg.cs.emea@meas-spec.com

### **ASIA**

Measurement Specialties (China), Ltd. No. 26 Langshan Road Shenzhen High-Tech Park (North) Nanshan District, Shenzhen 518057 China

Tel: +86 755 3330 5088 Fax: +86 755 3330 5099

Sales: pfg.cs.asia@meas-spec.com

The information in this sheet has been carefully reviewed and is believed to be accurate; however, no responsibility is assumed for inaccuracies. Furthermore, this information does not convey to the purchaser of such devices any license under the patent rights to the manufacturer. Measurement Specialties, Inc. reserves the right to make changes without further notice to any product herein. Measurement Specialties, Inc. makes no warranty, representation or guarantee regarding the suitability of its product for any particular purpose, nor does Measurement Specialties, Inc. assume any liability arising out of the application or use of any product or circuit and specifically disclaims any and all liability, including without limitation consequential or incidental damages. Typical parameters can and do vary in different applications. All operating parameters must be validated for each customer application by customer's technical experts. Measurement Specialties, Inc. does not convey any license under its patent rights nor the rights of others.