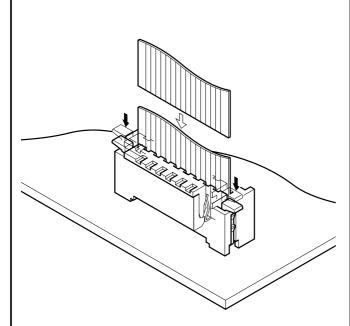


FDZ CONNECTOR



2.54mm pitch/Connectors for FPC and membrane switch leads



The FDZ connector, a Zero Insertion Force (ZIF) connector, was developed to connect FPC and membrane switch leads. This combination of features allows greater freedom in internal wiring designs. No force is required to insert the leads. Once inserted, the leads are securely held and locked by moving the slide. The contact is double-sided to ensure greater reliability.

- Double-sided contact
- Zero insertion force and locking mechanism
- Temporary board retention feature
- · Boss for polarity identification
- Flux is not a problem

Specifications -

 Current rating: Tin-plated copper foil lead/1.0A AC, DC Silver paste carbon-printed lead/50mA AC, DC

Voltage rating: 250V AC, DC
Temperature range: -40°C to +85°C

(including temperature rise in applying

electrical current)

Contact resistance: <Tin-plated copper foil lead>

Initial value/30m Ω max.

After environmental testing/50m Ω max. <Silver paste carbon-printed lead>

Initial value/10 Ω max.

After environmental testing/15 Ω max.

Insulation resistance: 1,000M Ω min.
 Withstanding voltage: 1,200V AC/minute
 Applicable FPC and membrane switch lead:

Conductor pitch/2.54mm Conductor width/1.3mm

Mating part thickness/125 micron

Applicable PC board thickness: 1.6mm

Note: FPC to be actually used should be checked for applicability.

- * RoHS compliant products are published.
- * Refer to "General Instruction and Notice when using Terminals and Connectors" at the end of this catalog.
- * Contact JST for details.

Standards -

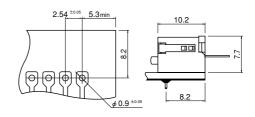
Recognized E60389

Certified LR20812

PC board layout (viewed from soldering side) and Assembly layout

Top entry type

Side entry type

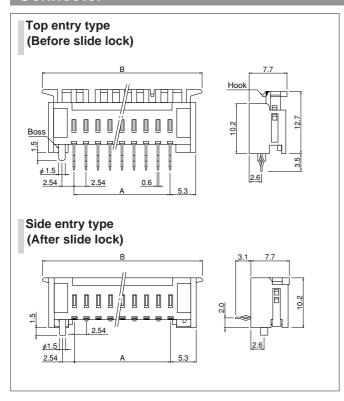


Note: 1. Tolerances are non-cumulative: ±0.05mm for all centers.

2. Hole dimensions differ according to the kind of PC board and piercing method. The dimensions above should serve as a guideline. Contact JST for details.

FDZ CONNECTOR

Connector



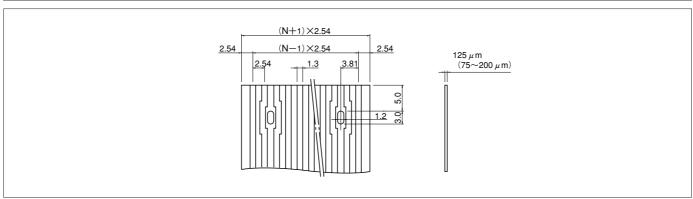
Circuits	Model No.		Dimensions (mm)		Oli (I
	Top entry type	Side entry type	Α	В	Q'ty / box
5	05FDZ-BT(S)	05FDZ-ST(S)	10.16	23.56	100
6	06FDZ-BT(S)	06FDZ-ST(S)	12.70	26.10	100
8	08FDZ-BT(S)	08FDZ-ST(S)	17.78	31.18	100
9	09FDZ-BT(S)	09FDZ-ST(S)	20.32	33.72	100
10	10FDZ-BT(S)	10FDZ-ST(S)	22.86	36.26	100
11	11FDZ-BT(S)	11FDZ-ST(S)	25.40	38.80	50
12	12FDZ-BT(S)	12FDZ-ST(S)	27.94	41.34	50
13	13FDZ-BT(S)	13FDZ-ST(S)	30.48	43.88	50
17	17FDZ-BT(S)	17FDZ-ST(S)	40.64	54.04	50
19	19FDZ-BT(S)	_	45.72	59.12	50

Material and Finish

Contact: Phosphor bronze, copper-undercoated, tin-plated (reflow treatment) Housing: Glass-filled PBT, UL94V-0

RoHS compliance This product displays (LF)(SN) on a label. Note: 19FDZ-BT(S) is not UL/CSA approved.

Lead section dimensions of FPC



Note: N --- Number of circuits