
Cree® XLamp® XQ-E LEDs











XQ-E High Intensity LEDs









PRODUCT DESCRIPTION

The XLamp[®] XQ-E LEDs are available in two versions: high density and high intensity. The XQ-E High Density LED enables lighting manufacturers to significantly reduce the size and total cost of their LED luminaires versus similar performance 3.5-mm footprint LEDs, without sacrificing lumen output, efficacy or reliability. The XQ-E's combination of optical symmetry, consistent design across all configurations and tiny 1.6 mm X 1.6 mm footprint simplifies manufacturing and design while providing excellent color mixing.

The new XQ-E High Intensity LED uses an innovative primary optic design optimized to deliver maximum candela, especially through narrow-beam secondary optics.

FEATURES

- Cree's smallest lighting class LED:
 1.6 mm X 1.6 mm
- Available in high-density & high-intensity versions for design flexibility
- Available in 70, 80, & 90 CRI white, royal blue, blue, green, PC amber, red-orange, red & photo red
- Maximum drive current: 1 A (high density & high intensity)
- Reflow solderable JEDEC J-STD-020C compatible
- Unlimited floor life at ≤ 30 °C/85% RH
- RoHS and REACh compliant
- UL[®] recognized component (E349212)



TABLE OF CONTENTS

Characteristics2
Flux Characteristics - High Density White .3
Flux Characteristics - High Density Color4
Flux Characteristics - High Intensity
White6
Flux Characteristics - High Intensity
Color7
Relative Spectral Power Distribution9
Relative Flux vs. Junction
Temperature 11
Electrical Characteristics14
Relative Flux vs. Current 16
Typical Spatial Distribution
Thermal Design 21
Reflow Soldering Characteristics
Notes 24
Mechanical Dimensions 26
Tape and Reel 28
Packaging 30

CREE 🚖

CHARACTERISTICS

Characteristics	Unit	Minimum	Typical	Maximum
Thermal resistance, junction to solder point - white, royal blue, blue	°C/W		6	
Thermal resistance, junction to solder point - green	°C/W		9	
Thermal resistance, junction to solder point - PC amber	°C/W		8	
Thermal resistance, junction to solder point - red-orange, red, photo red	°C/W		5	
Viewing angle (FWHM) - High Density white	degrees		110	
Viewing angle (FWHM) - High Density royal blue, blue, green, PC amber	degrees		125	
Viewing angle (FWHM) - High Density red-orange, red, photo red	degrees		130	
Viewing angle (FWHM) - High Intensity white	degrees		120	
Viewing angle (FWHM) - High Intensity royal blue, blue, green	degrees		130	
Viewing angle (FWHM) - High Intensity PC amber	degrees		120	
Viewing angle (FWHM) - High Intensity red-orange, red	degrees		125	
Temperature coefficient of voltage - white	mV/°C		-2.3	
Temperature coefficient of voltage - royal blue, blue	mV/°C		-3.3	
Temperature coefficient of voltage - green	mV/°C		-3.8	
Temperature coefficient of voltage - PC amber	mV/°C		-3.3	
Temperature coefficient of voltage - red-orange, red	mV/°C		-1.8	
Temperature coefficient of voltage - photo red	mV/°C		-2.8	
ESD withstand voltage (HBM per Mil-Std-883D)- High Density	V			8000
ESD classification (HBM per Mil-Std-883D) - High Intensity			Class 3A	
DC forward current	mA			1000
Reverse voltage	V			5
Forward voltage (@ 350 mA, 85 °C) - white	V		2.9	3.25
Forward voltage (@ 350 mA, 25 °C) - royal blue, blue	V		3.1	3.5
Forward voltage (@ 350 mA, 25 °C) - green	V		3.2	3.6
Forward voltage (@ 350 mA, 25 °C) - PC amber	V		3.1	3.5
Forward voltage (@ 350 mA, 25 °C) - red-orange, red, photo red	V		2.2	2.6
LED junction temperature	°C			150

FLUX CHARACTERISTICS - HIGH DENSITY WHITE (T, = 85 °C)

The following table provides several base order codes for XLamp XQ-E High Density white LEDs. It is important to note that the base order codes listed here are a subset of the total available order codes for the product family. For more order codes, as well as a complete description of the order-code nomenclature, please consult the XLamp XQ Family LEDs Binning and Labeling document.

Color	CCT Range		Minimum Luminous Flux (lm) @ 350 mA			Luminous	l Minimum Flux (lm)** 5 °C	Order Code
	Minimum	Maximum	Group	Flux (lm) @ 85 °C	Flux (lm) @ 25 °C*	700 mA	1.0 A	
0	5000 K	8300 K	R3	122	141	210	270	XQEAWT-00-0000-00000LFE1
Cool White	5000 K	8300 K	R2	114	132	196	252	XQEAWT-00-0000-00000LEE1
70-CRI	3700 K	8300 K	R3	122	141	210	270	XQEAWT-00-0000-00000BFE1
White	3700 K	0300 K	R2	114	132	196	252	XQEAWT-00-0000-00000BEE1
			R2	114	132	196	252	XQEAWT-00-0000-00000LEE4
Neutral White	3700 K	5300 K	Q5	107	124	184	237	XQEAWT-00-0000-00000LDE4
			Q4	100	116	172	221	XQEAWT-00-0000-00000LCE4
			Q5	107	124	184	237	XQEAWT-00-0000-00000LDE7
Warm White	2700 K	3500 K	Q4	100	116	172	221	XQEAWT-00-0000-00000LCE7
wann white	2700 K	3300 K	Q3	93.9	109	162	208	XQEAWT-00-0000-00000LBE7
			Q2	87.4	101	150	193	XQEAWT-00-0000-00000LAE7
			Q5	107	124	184	237	XQEAWT-00-0000-00000HDE7
80-CRI	2700 K	3500 K	Q4	100	116	172	221	XQEAWT-00-0000-00000HCE7
White	2700 K	3000 K	Q3	93.9	109	162	208	XQEAWT-00-0000-00000HBE7
			Q2	87.4	101	150	193	XQEAWT-00-0000-00000HAE7
			P4	80.6	93.3	139	178	XQEAWT-00-0000-00000U9E7
90-CRI	2950 K	2850 K 3000 K	P3	73.9	85.5	127	163	XQEAWT-00-0000-00000U8E7
White	2000 K		P2	67.2	77.8	116	149	XQEAWT-00-0000-00000U7E7
			N4	62	71.7	107	137	XQEAWT-00-0000-0000006E7

Notes:

Cree maintains a tolerance of ±7% on flux and power measurements, ±0.005 on chromaticity (CCx, CCy) measurements and ±2 on CRI measurements. See the Measurements section (page 24).

- Typical CRI for Cool White (5000 K 8300 K CCT) is 70. Typical CRI for Neutral White (3700 K 5300 K CCT) is 75.
- Typical CRI for Warm White (2700 K 3500 K CCT) is 80.
- Minimum CRI for 70-CRI White is 70.
- Minimum CRI for 80-CRI White is 80. .
- Minimum CRI for 90-CRI White is 90.
- * Flux values @ 25 °C are calculated and for reference only.
- ** Calculated flux values at 700 mA and 1 A are for reference only.

FLUX CHARACTERISTICS - HIGH DENSITY COLOR (T_j = 25 °C)

The following tables provide several base order codes for XLamp XQ-E High Density color LEDs. It is important to note that the base order codes listed here are a subset of the total available order codes for the product family. For more order codes, as well as a complete description of the order-code nomenclature, please consult the XLamp XQ Family LEDs Binning and Labeling document.

	Dominant Wavelength Range			Minimum	Radiant Flux		
Color	Minimum		Maximum		(mW) @ 350 mA		Order Code
	Group	DWL (nm)	Group	DWL (nm)	Group	Flux (mW)	
			36 (Q)	600	XQEROY-00-0000-000000Q01		
				35 (P)	575	XQEROY-00-0000-000000P01	
				465	34 (N)	550	XQEROY-00-0000-000000N01
Royal Blue	D36	450	D57		33 (M)	525	XQEROY-00-0000-000000M01
					32 (L)	500	XQEROY-00-0000-000000L01
				31 (K)	475	XQEROY-00-0000-000000K01	
			30 (J)	450	XQEROY-00-0000-000000J01		

	Dominant Wavelength Range				Minimum Luminous						
Color	Minimum		Maximum		Flux (lm) @ 350 mA		Order Code				
	Group	DWL (nm)	Group	DWL (nm)	Group Flux (Im)						
					M3	45.7	XQEBLU-00-0000-000000301				
Blue	B3	465	DC	DC	DC 40	B6	Dć	405	D6 40E	M2 39.8 XQEBLU-00-0	XQEBLU-00-0000-000000201
Blue	e B3 405 E	ВО	B6 485	K3	35.2	XQEBLU-00-0000-000000Z01					
					K2	30.6	XQEBLU-00-0000-000000Y01				

	Do	minant Wav	elength Rar	ıge	Minimum Luminous							
Color	Minimum		Maximum		Flux (lm) @ 350 mA		Order Code					
	Group	DWL (nm)	Group	DWL (nm)	Group	Flux (lm)						
					Q5	107	XQEGRN-00-0000-000000001					
Green	G2	520	G4	535	Q4	100	XQEGRN-00-0000-000000C01					
											Q3	93.9

Note

Cree maintains a tolerance of ±7% on flux and power measurements, ±0.005 on chromaticity (CCx, CCy) measurements and a tolerance of ±2 on CRI measurements. See the Measurements section (page 24).



FLUX CHARACTERISTICS - HIGH DENSITY COLOR (T_j = 25 °C) - CONTINUED

Color	Color Bin		iminous Flux 350 mA	Order Code	
Color		Group	Flux (lm) @ 25 °C*	Order Code	
PC Amber		P4	80.6	XQEAPA-00-0000-000000901	
PC Amber	Y2	P3	73.9	XQEAPA-00-0000-000000801	

	Dominant Wavelength Range				Minimum	Luminous			
Color	Minimum		Maximum		Flux (lm) @ 350 mA		Order Code		
	Group	DWL (nm)	Group	DWL (nm)	Group	Group Flux (Im)			
				620	Q3	93.9	XQERDO-00-0000-00000B01		
							Q2	87.4	XQERDO-00-0000-000000A01
Red- Orange	03 610	03 610 04 620 P4 80.6 XQERDO-00	04		XQERDO-00-0000-000000901				
				P3	73.9	XQERDO-00-0000-00000801			
					P2	67.2	XQERDO-00-0000-000000701		

	Dominant Wavelength Range			Minimum	Luminous							
Color	Minimum		Maximum		Flux (lm) @ 350 mA		Order Code					
	Group	DWL (nm)	Group	DWL (nm)	Group Flux (Im)							
					P3	73.9	XQERED-00-0000-00000801					
Red	R2	620	D0	52	D0 (00	R3 6	(00	(20)	630	P2	67.2	XQERED-00-0000-000000701
Reu	lea Rz 620 R3	RS	030	N4	62	XQERED-00-0000-000000601						
				N3	56.8	XQERED-00-0000-000000501						

	F	Peak Wavel	ength Rang	e	Minimum	Radiant Flux		
Color	Mi	Min. Max. (mW) @ 350 mA		Max.		@ 350 mA	Order Code	
	Group	PWL (nm)	Group	PWL (nm)	Group	Flux (mW)		
Photo	P2	(50	Р5	670	14	350	XQEPHR-00-0000-000000901	
Red	P2	650		670	13	300	XQEPHR-00-0000-00000801	

Note

•

Cree maintains a tolerance of ±7% on flux and power measurements, ±0.005 on chromaticity (CCx, CCy) measurements and a tolerance of ±2 on CRI measurements. See the Measurements section (page 24).

FLUX CHARACTERISTICS - HIGH INTENSITY WHITE (T, = 85 °C)

The following table provides several base order codes for XLamp XQ-E High Intensity white LEDs. It is important to note that the base order codes listed here are a subset of the total available order codes for the product family. For more order codes, as well as a complete description of the order-code nomenclature, please consult the XLamp XQ Family LEDs Binning and Labeling document.

Color	CCT Range		Minimum Luminous Flux (lm) @ 350 mA			Luminous	l Minimum Flux (lm)** 5 °C	Order Code	
	Minimum	Maximum	Group	Flux (lm) @ 85 °C	Flux (lm) @ 25 °C*	700 mA	1.0 A		
Cool White	5000 K	8300 K	R3	122	136	213	276	XQEAWT-H0-0000-00000LFE1	
Cool white	5000 K	8300 K	R2	114	127	199	258	XQEAWT-H0-0000-00000LEE1	
70-CRI	3700 K	8300 K	R3	122	136	213	276	XQEAWT-H0-0000-00000BFE1	
White	3700 K	8300 K	R2	114	127	199	258	XQEAWT-H0-0000-00000BEE1	
			R2	114	127	199	258	XQEAWT-H0-0000-00000LEE4	
Neutral White	3700 K	5300 K	Q5	107	119	187	242	XQEAWT-H0-0000-00000LDE4	
			Q4	100	111	175	226	XQEAWT-H0-0000-00000LCE4	
			Q5	107	119	187	242	XQEAWT-H0-0000-00000LDE7	
Warm White	2700 K	3500 K	Q4	100	111	175	226	XQEAWT-H0-0000-00000LCE7	
			Q3	93.9	105	164	213	XQEAWT-H0-0000-00000LBE7	
			Q5	107	119	187	242	XQEAWT-H0-0000-00000HDE7	
80-CRI White	2700 K	3500 K	Q4	100	111	175	226	XQEAWT-H0-0000-00000HCE7	
			Q3	93.9	105	164	213	XQEAWT-H0-0000-00000HBE7	
		3000 K	P4	80.6	89.9	141	182	XQEAWT-H0-0000-00000U9E7	
90-CRI White	2850 K		P3	73.9	82.4	129	167	XQEAWT-H0-0000-00000U8E7	
			P2	67.2	74.9	117	152	XQEAWT-H0-0000-00000U7E7	

Notes:

- Typical CRI for Cool White (5000 K 8300 K CCT) is 70. Typical CRI for Neutral White (3700 K 5300 K CCT) is 75. Typical CRI for Warm White (2700 K 3500 K CCT) is 80.
- Minimum CRI for 70-CRI White is 70.
- Minimum CRI for 80-CRI White is 80.
- Minimum CRI for 90-CRI White is 90. .
- * Flux values @ 25 °C are calculated and for reference only.
- ** Calculated flux values at 700 mA and 1 A are for reference only.

Cree maintains a tolerance of ±7% on flux and power measurements, ±0.005 on chromaticity (CCx, CCy) measurements and ±2 on CRI measurements. See the Measurements section (page 24).

FLUX CHARACTERISTICS - HIGH INTENSITY COLOR (T_j = 25 °C)

The following tables provide several base order codes for XLamp XQ-E High Intensity color LEDs. It is important to note that the base order codes listed here are a subset of the total available order codes for the product family. For more order codes, as well as a complete description of the order-code nomenclature, please consult the XLamp XQ Family LEDs Binning and Labeling document.

	Do	minant Wav	elength Ran	ige	Minimum Radiant Flux			
Color	Minimum		Maximum		(mW) @ 350 mA		Order Code	
	Group	DWL (nm)	Group	DWL (nm)	Group Flux (mW)			
				465	35 (P)	575	XQEROY-H0-0000-000000P01	
Royal Blue	D36	36 450 D57	D57		34 (N)	550	XQEROY-H0-0000-000000N01	
				33 (M)	525	XQEROY-H0-0000-000000M01		

	Do	minant Wav	elength Ran	ige	Minimum Luminous		
Color	Minimum		Maximum		Flux (lm) @ 350 mA		Order Code
	Group	DWL (nm)	Group	DWL (nm)	Group	Flux (lm)	
		465	B6	485	M2	39.8	XQEBLU-H0-0000-000000201
Blue	В3				К3	35.2	XQEBLU-H0-0000-000000Z01
					K2	30.6	XQEBLU-H0-0000-000000Y01

	Dominant Wavelength Range				Minimum Luminous		
Color	Minimum		Maximum		Flux (lm) @ 350 mA		Order Code
	Group	DWL (nm)	Group	DWL (nm)	Group	Flux (lm)	
	G2	520	G4	535	Q5	107	XQEGRN-H0-0000-000000D01
					Q4	100	XQEGRN-H0-0000-000000C01
Green					Q3	93.9	XQEGRN-H0-0000-000000B01
					Q2	87.4	XQEGRN-H0-0000-000000A01
					P4	80.6	XQEGRN-H0-0000-000000901

Color	Color Din		iminous Flux 350 mA		
Color	Color Bin	Group	Flux (lm) @ 25 °C*	Order Code	
PC Amber	Y2	P3	73.9	XQEAPA-H0-0000-000000801	
PC Amber		P2		XQEAPA-H0-0000-000000701	

Note

Cree maintains a tolerance of ±7% on flux and power measurements, ±0.005 on chromaticity (CCx, CCy) measurements and a tolerance of ±2 on CRI measurements. See the Measurements section (page 24).



FLUX CHARACTERISTICS - HIGH INTENSITY COLOR (T_j = 25 °C) - CONTINUED

Color	Do	minant Wav	elength Rar	nge	Minimum Luminous		
	Minimum		Maximum		Flux (lm) @ 350 mA		Order Code
	Group	DWL (nm)	Group	DWL (nm)			
	03	610	04	620	P3	73.9	XQERDO-H0-0000-000000801
Red- Orange					P2	67.2	XQERDO-H0-0000-000000701
<u> </u>					N4	62	XQERDO-H0-0000-000000601

Color	Do	minant Wav	elength Rar	nge	Minimum Luminous		
	Minimum		Maximum		Flux (lm) @ 350 mA		Order Code
	Group	DWL (nm)	Group	DWL (nm)	Group	Flux (lm)	
Red	R2	620	R3	630	M3	45.7	XQERED-H0-0000-000000301
Red					M2	39.8	XQERED-H0-0000-000000201

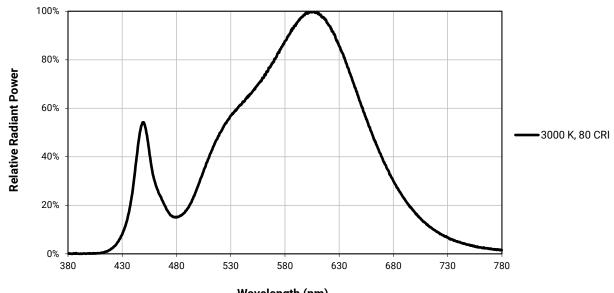
Note

•

Cree maintains a tolerance of ±7% on flux and power measurements, ±0.005 on chromaticity (CCx, CCy) measurements and a tolerance of ±2 on CRI measurements. See the Measurements section (page 24).

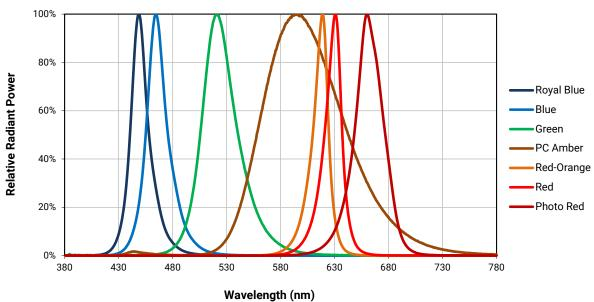
RELATIVE SPECTRAL POWER DISTRIBUTION

High Density



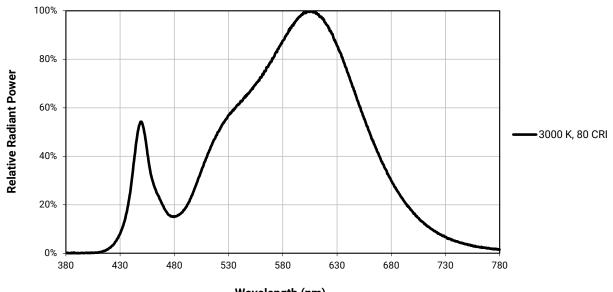
Wavelength (nm)

High Density Color



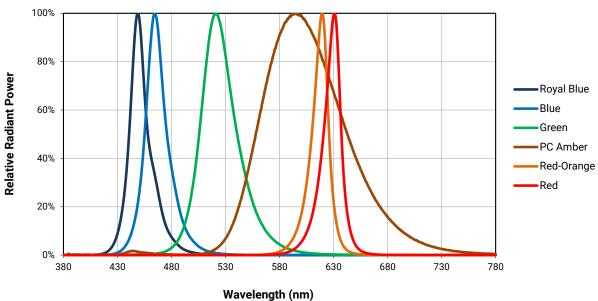
RELATIVE SPECTRAL POWER DISTRIBUTION - CONTINUED

High Intensity



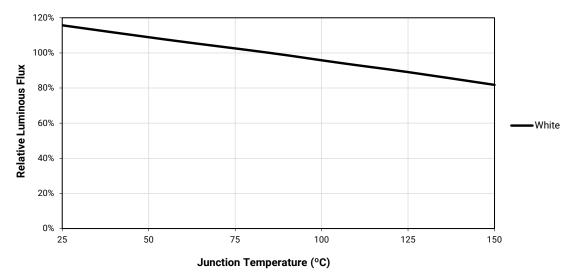
Wavelength (nm)

High Intensity Color

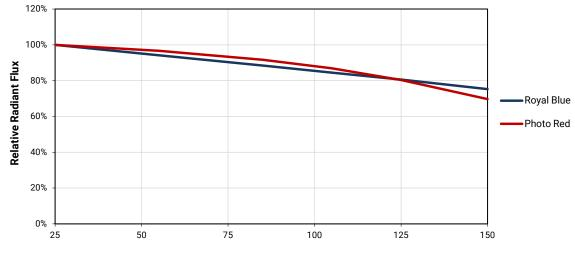


RELATIVE FLUX VS. JUNCTION TEMPERATURE (I_F = 350 mA)





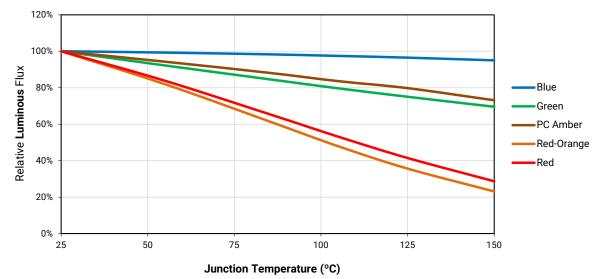
High Density Color



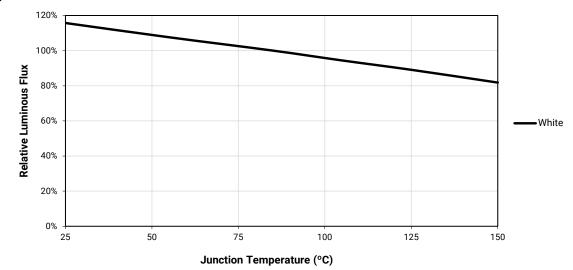
Junction Temperature (°C)

RELATIVE FLUX VS. JUNCTION TEMPERATURE ($I_F = 350 \text{ mA}$) - CONTINUED



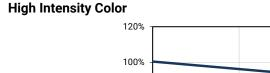


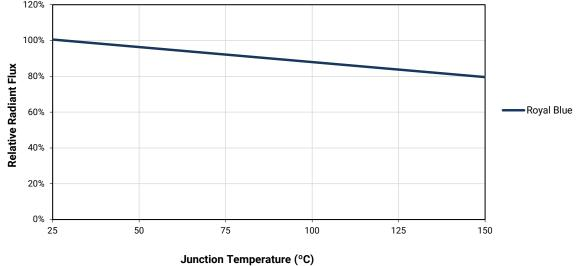
High Intensity



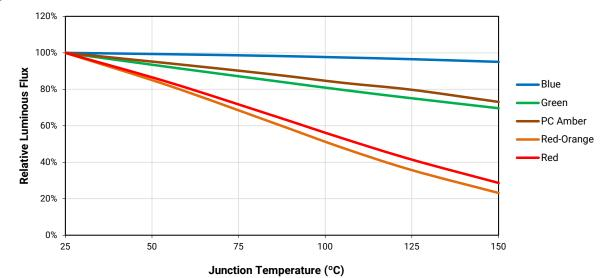


RELATIVE FLUX VS. JUNCTION TEMPERATURE ($I_F = 350 \text{ mA}$) - CONTINUED



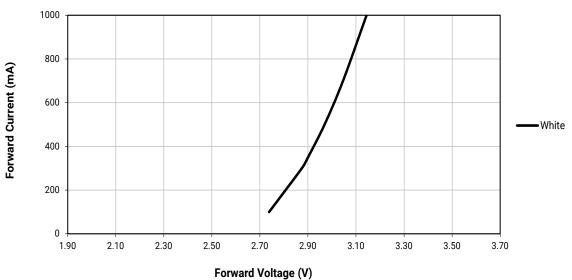


High Intensity Color

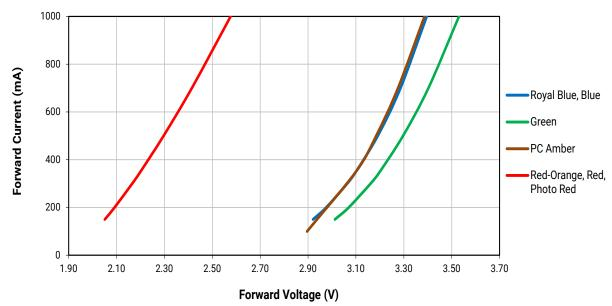


ELECTRICAL CHARACTERISTICS ($T_J = 85 °C$)



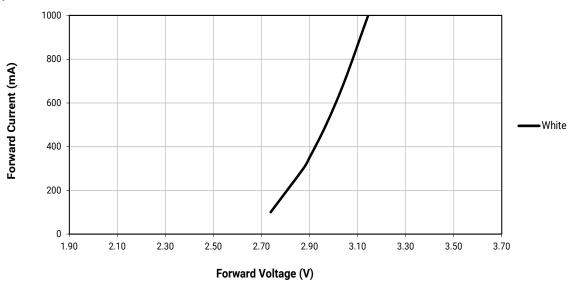


High Density Color

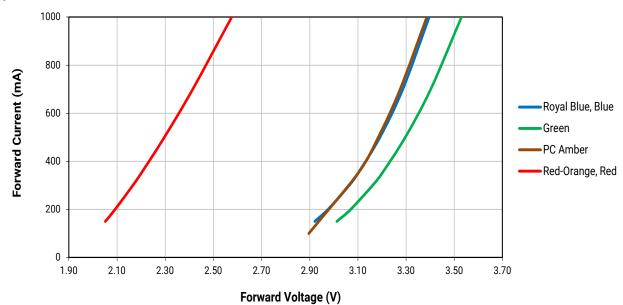


ELECTRICAL CHARACTERISTICS (T_J = 25 °C) - CONTINUED



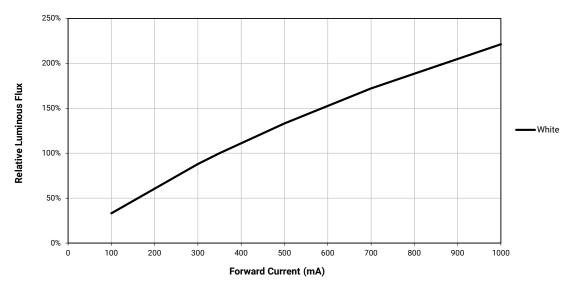


High Intensity Color

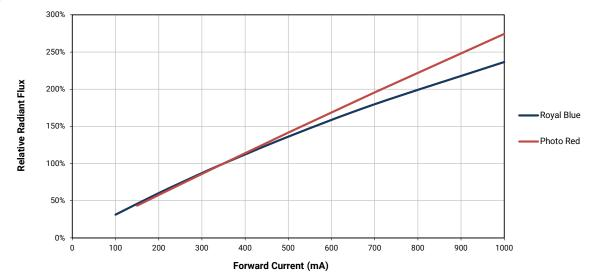


RELATIVE FLUX VS. CURRENT (T_J = 85 °C)

High Density

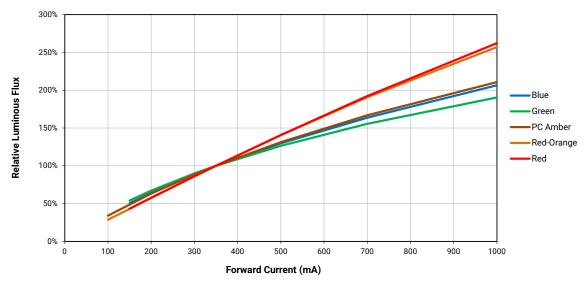


High Density Color

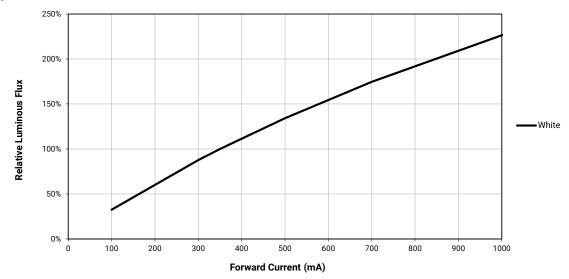


RELATIVE FLUX VS. CURRENT (T_J = 25 °C) - CONTINUED



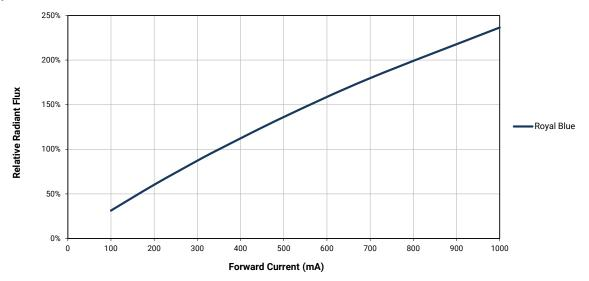


High Intensity

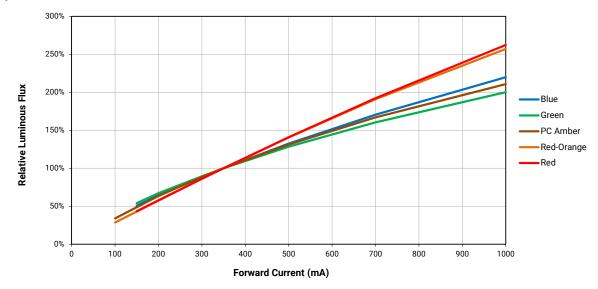


RELATIVE FLUX VS. CURRENT (T_J = 25 °C) - CONTINUED

High Intensity Color

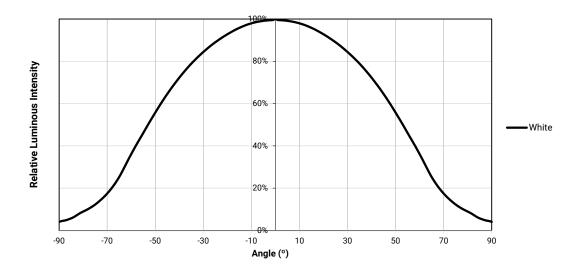


High Intensity Color

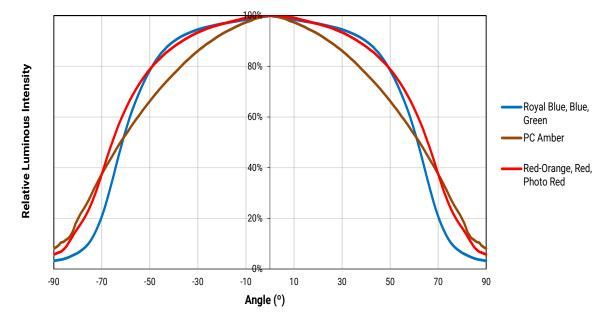


TYPICAL SPATIAL DISTRIBUTION

High Density

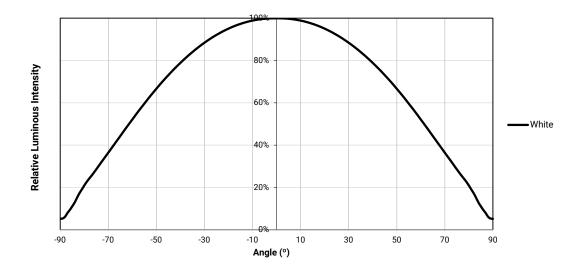


High Density Color

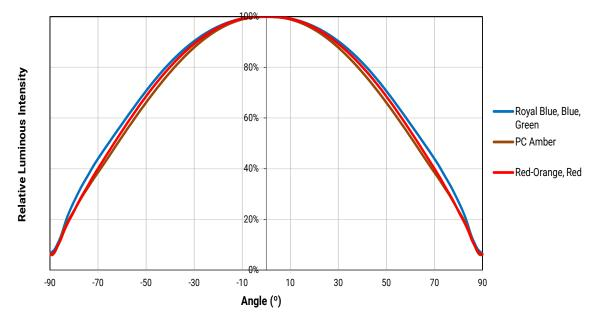


TYPICAL SPATIAL DISTRIBUTION - CONTINUED

High Intensity



High Intensity Color



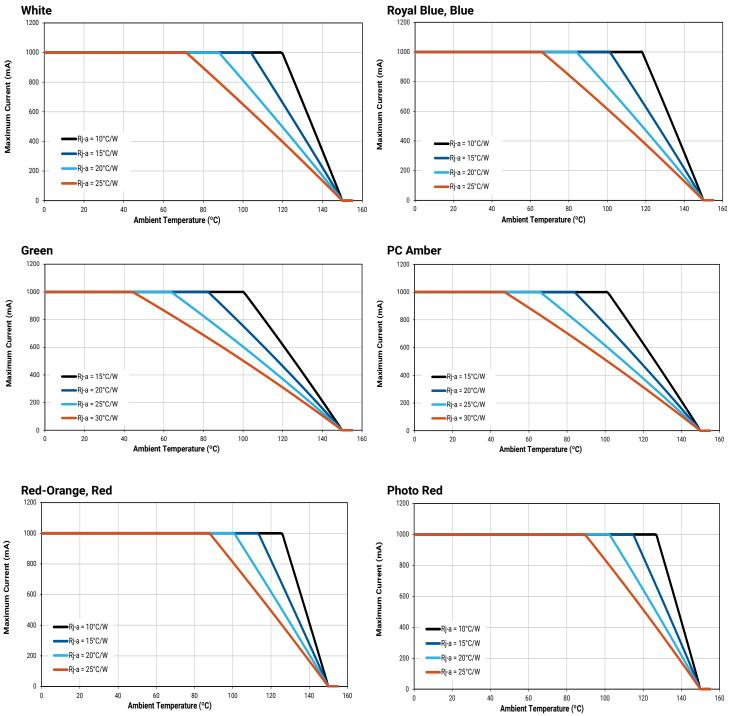


THERMAL DESIGN

CREE 🚖

The maximum forward current is determined by the thermal resistance between the LED junction and ambient. It is crucial for the end product to be designed in a manner that minimizes the thermal resistance from the solder point to ambient in order to optimize lamp life and optical characteristics.

High Density



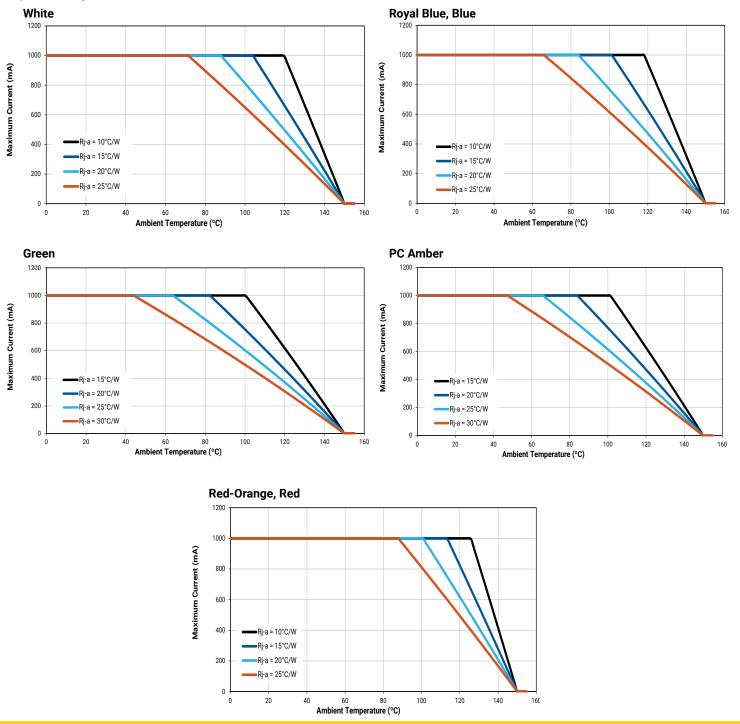
Copyright © 2013-2016 Cree, Inc. All rights reserved. The information in this document is subject to change without notice. Cree® and XLamp® are registered trademarks and the Cree logo is a trademark of Cree, Inc. UL® and the UR logo are registered trademarks of UL LLC.

CREE 🔶

THERMAL DESIGN - CONTINUED

The maximum forward current is determined by the thermal resistance between the LED junction and ambient. It is crucial for the end product to be designed in a manner that minimizes the thermal resistance from the solder point to ambient in order to optimize lamp life and optical characteristics.

High Intensity

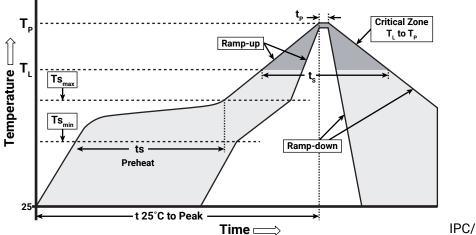


Copyright © 2013-2016 Cree, Inc. All rights reserved. The information in this document is subject to change without notice. Cree® and XLamp® are registered trademarks and the Cree logo is a trademark of Cree, Inc. UL® and the UR logo are registered trademarks of UL LLC.

REFLOW SOLDERING CHARACTERISTICS

In testing, Cree has found XLamp XQ-E LEDs to be compatible with JEDEC J-STD-020C, using the parameters listed below. As a general guideline, Cree recommends that users follow the recommended soldering profile provided by the manufacturer of the solder paste used.

Note that this general guideline may not apply to all PCB designs and configurations of reflow soldering equipment.



IPC/JEDEC	J-STD-020C
-----------	------------

Profile Feature	Lead-Free Solder
Average Ramp-Up Rate (Ts _{max} to Tp)	1.2 °C/second
Preheat: Temperature Min (Ts _{min})	120 °C
Preheat: Temperature Max (Ts _{max})	170 °C
Preheat: Time (ts _{min} to ts _{max})	65-150 seconds
Time Maintained Above: Temperature (T_L)	217 °C
Time Maintained Above: Time (t_L)	45-90 seconds
Peak/Classification Temperature (Tp)	235 - 245 °C
Time Within 5 °C of Actual Peak Temperature (tp)	20-40 seconds
Ramp-Down Rate	1 - 6 °C/second
Time 25 °C to Peak Temperature	4 minutes max.

Note: All temperatures refer to topside of the package, measured on the package body surface.

NOTES

Measurements

The luminous flux, radiant power, chromaticity and CRI measurements in this document are binning specifications only and solely represent product measurements as of the date of shipment. These measurements will change over time based on a number of factors that are not within Cree's control and are not intended or provided as operational specifications for the products. Calculated values are provided for informational purposes only and are not intended as specifications.

Pre-Release Qualification Testing

Please read the LED Reliability Overview for details of the qualification process Cree applies to ensure long-term reliability for XLamp LEDs and details of Cree's pre-release qualification testing for XLamp LEDs.

Lumen Maintenance

Cree now uses standardized IES LM-80-08 and TM-21-11 methods for collecting long-term data and extrapolating LED lumen maintenance. For information on the specific LM-80 data sets available for this LED, refer to the public LM-80 results document.

Please read the Long-Term Lumen Maintenance application note for more details on Cree's lumen maintenance testing and forecasting. Please read the Thermal Management application note for details on how thermal design, ambient temperature, and drive current affect the LED junction temperature.

Moisture Sensitivity

Cree recommends keeping XLamp LEDs in the provided, resealable moisture-barrier packaging (MBP) until immediately prior to soldering. Unopened MBPs that contain XLamp LEDs do not need special storage for moisture sensitivity.

Once the MBP is opened, XLamp XQ-E LEDs may be stored as MSL 1 per JEDEC J-STD-033, meaning they have unlimited floor life in conditions of \leq 30 °C/85% relative humidity (RH). Regardless of storage condition, Cree recommends sealing any unsoldered LEDs in the original MBP.

RoHS Compliance

The levels of RoHS restricted materials in this product are below the maximum concentration values (also referred to as the threshold limits) permitted for such substances, or are used in an exempted application, in accordance with EU Directive 2011/65/EC (RoHS2), as implemented January 2, 2013. RoHS Declarations for this product can be obtained from your Cree representative or from the Product Documentation sections of www.cree.com.

REACh Compliance

REACh substances of very high concern (SVHCs) information is available for this product. Since the European Chemical Agency (ECHA) has published notice of their intent to frequently revise the SVHC listing for the foreseeable future, please contact a Cree representative to insure you get the most up-to-date REACh SVHC Declaration. REACh banned substance information (REACh Article 67) is also available upon request.

NOTES - CONTINUED

UL® Recognized Component

Level 1 enclosure consideration. The LED package or a portion thereof has not been investigated as a fire enclosure or a fire and electrical enclosure per ANSI/UL 8750.

Vision Advisory

WARNING: Do not look at an exposed lamp in operation. Eye injury can result. For more information about LEDs and eye safety, please refer to the LED Eye Safety application note.

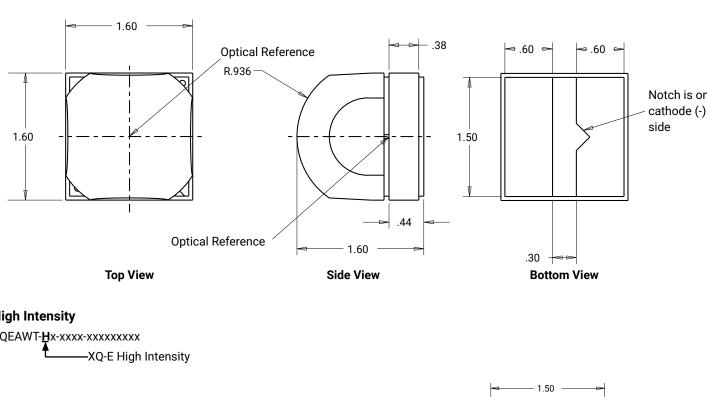
MECHANICAL DIMENSIONS Thermal vias, if present, are not shown on these drawings.

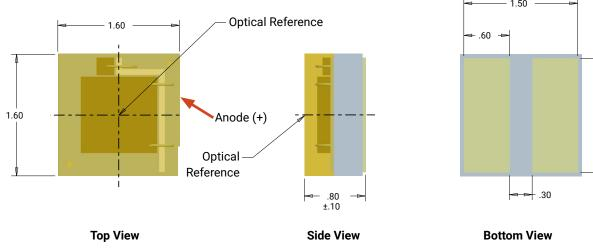
-XQ-E High Density

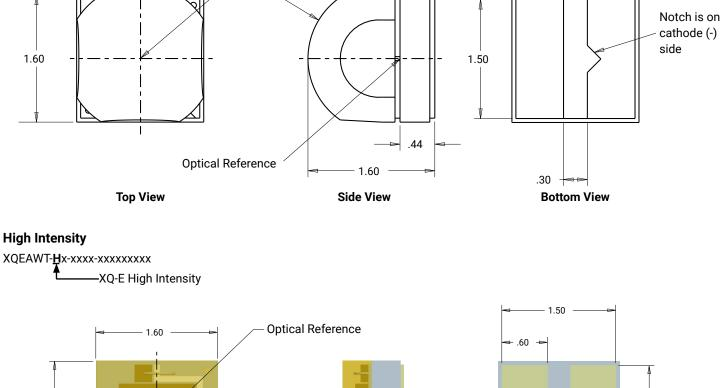
High Density

XQEAWT-<u>0</u>x-xxxx-xxxxxxxx

CREE 🔶







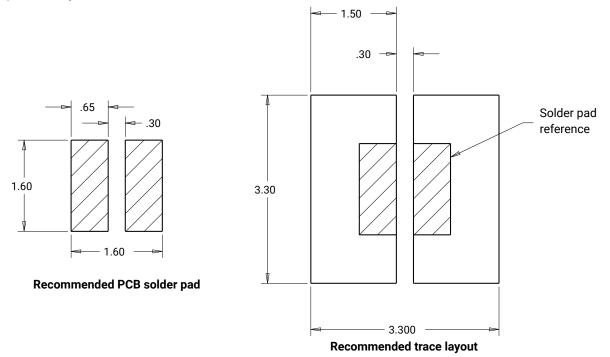
All dimensions in mm.

1 50

Measurement tolerances unless indicated otherwise: ±.13 mm

MECHANICAL DIMENSIONS - CONTINUED

High Density & High Intensity



CREE 🔶

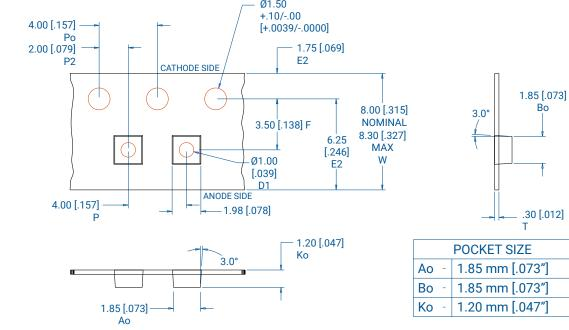
TAPE AND REEL

All Cree carrier tapes conform to EIA-481D, Automated Component Handling Systems Standard.

Except as noted, all dimensions in mm [in].

Measurement tolerances unless indicated otherwise: .xx = ±.10 mm

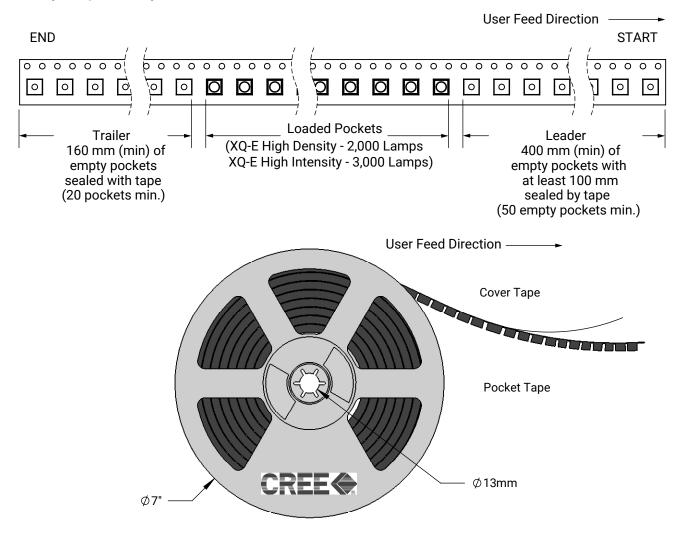
High Density XQEAWT-<u>0</u>x-xxxx-xxxxxxxx -XQ-E High Density Ø 1.500 +.10 -.00 4.000 CATHODE SIDE 1.750 1.65 A Ο Ο 8.000 \bigcirc Ο Ο Ο Ο Ο Ο Ο C \cap C NOMINAL 8.30 Q O 0 Q O 0 0 O O Ο Ο O षि A MAX 1.85 Ø1.000 A 🔫 3.50 ±.10 .30 ± .10 2.000 \rightarrow ANODE SIDE **High Intensity** XQEAWT-Hx-xxxx-xxxxxxxx -XQ-E High Intensity Ø1.50 +.10/-.00 4.00 [.157]



Copyright © 2013-2016 Cree, Inc. All rights reserved. The information in this document is subject to change without notice. Cree® and XLamp® are registered trademarks and the Cree logo is a trademark of Cree, Inc. UL® and the UR logo are registered trademarks of UL LLC.

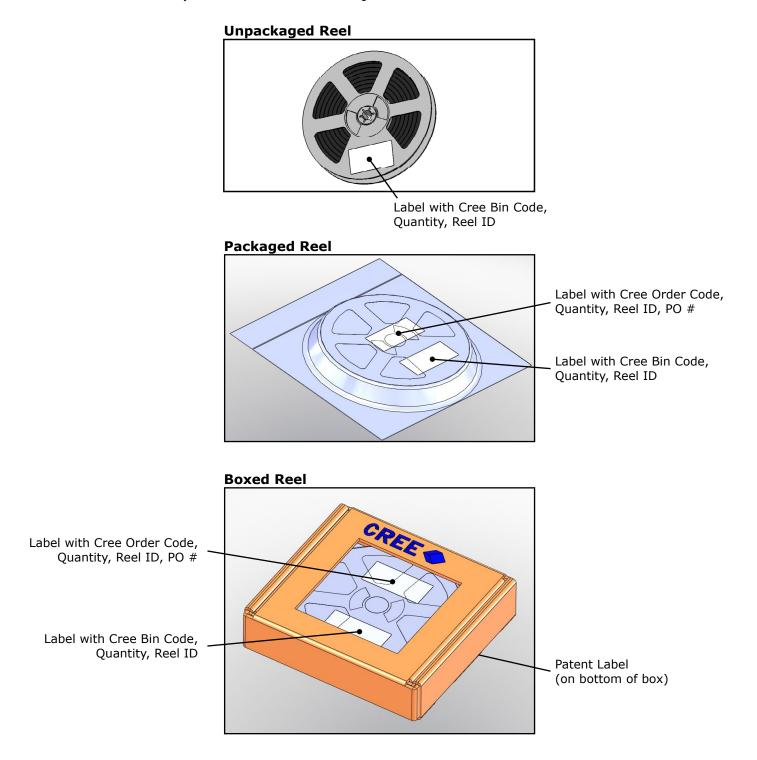
TAPE AND REEL - CONTINUED

High Density & High Intensity



PACKAGING

The diagrams below show the packaging and labels Cree uses to ship XLamp XQ-E LEDs. XLamp XQ-E LEDs are shipped in tape loaded on a reel. Each box contains only one reel in a moisture barrier bag.



Copyright © 2013-2016 Cree, Inc. All rights reserved. The information in this document is subject to change without notice. Cree® and XLamp® are registered trademarks and the Cree logo is a trademark of Cree, Inc. UL® and the UR logo are registered trademarks of UL LLC.