


EPCOS Sample Kit 2012

SMD NTC Thermistors

for LED Applications



Why thermal sensing?

Today's LED system designers face the challenge of reducing costs whilst satisfying the increasing demands for high lumen efficiency and long lifetime requirements.

The efficiency of LEDs depends very much on the LED junction temperature. Temperature extremes must be avoided, as these lead to faster power degradation, flux reduction, color shift, shortened life time, and even fatal damage to the LED. For maximum efficiency, the LED temperature must be controlled at its specific optimum. The LED temperature is finally an essential indicator of lumen efficiency and the thermal sensor is a key component in the control circuit.

Benefits of thermal sensing with SMD NTC thermistors

SMD NTC thermistors can be used as an integral part of the LED module and can easily be integrated in the assembly process. Small size, good thermal contact to the PCB and negligible self warming make SMD NTC thermistors very sensitive and accurate sensors. If an SMD NTC is integrated into an LED module, any deviation from the optimum operating temperature of the LED will cause a significant resistance change of the NTC. This will change the current flow through the SMD NTC thermistor and hence change the voltage drop across it. This change can be read by the comparator of the LED driver to adjust the LED driving current which will reduce the power dissipation in the LED increasing its' life-time.

Features

- Highly accurate temperature sensing with low resistance tolerance down to $\pm 1\%$
- High temperature capability up to +125 °C standard and +150 °C automotive
- Excellent long-term aging stability in high-temperature environments
- Nickel barrier termination and lead-free solderability
- Automotive product range AEC-Q200 qualified
- Resistance values 10 k Ω up to 470 k Ω
- Small EIA case sizes 0402 and 0603
- PSpice library available



Components



Automotive LED illumination (T $_{\rm op}$ –40 ... +150 °C)

B57232	B57251	B57332	B57332	B57352	B57352	B57352	B57352	B57352
D31232		D3/332	D3/332	D31332	D3/332	D3/332	D3/332	D3/332
V5103F360	V5103J060	V5103F360	V5103J360	V5103J060	V5223J060	V5473J060	V5104F360	V5104J360
49109L900	¥31033000	491091300	491099900	491099000	V32233000	V34733000	V31041300	V31043300



General LED illumination (T $_{\rm op}$ –40 ... +125 °C)

,	B57230	B57261	B57221	B57330	B57321	B57371	B57371	B57374	B57371
	/2103F260	V2223J060	V2473J060	V2103F260	V2103J60	V2223J60	V2473J60	V2104F60	V2474J60

Product range



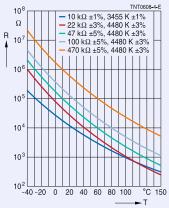
Electrical specifications and ordering codes							
Temperature range (min/max)	R_{25} ΔR_{R}		B _{25/50}	B _{25/85}	B _{25/100}	Ordering code	
	[kΩ]	%	[K]	[K]	[K]		
EIA case size 0402	- automo	tive LED illu	mination				
–40 + 150	10	±1	3380	3435	3455 ±1%	B57232V5103F360	
-40 + 150	10	±5	3380	3435	3455 ±1%	B57232V5103J360	
-40 + 150	10	±5	3940	3980	4000 ±3%	B57251V5103J060	
EIA case size 0603	- automo	tive LED illu	mination				
-40 + 150	10	±1	3380	3435	3455 ±1%	B57332V5103F360	
-40 + 150	10	±5	3380	3435	3455 ±1%	B57332V5103J360	
-40 + 150	10	±3	4386	4455	4480 ±3%	B57352V5103H060	
-40 + 150	10	±5	4386	4455	4480 ±3%	B57352V5103J060	
-40 + 150	22	±3	4386	4455	4480 ±3%	B57352V5223H060	
–40 + 150	22	±5	4386	4455	4480 ±3%	B57352V5223J060	
–40 + 150	47	±3	4386	4455	4480 ±3%	B57352V5473H060	
-40 + 150	47	±5	4386	4455	4480 ±3%	B57352V5473J060	
-40 + 150	100	±1	4386	4455	4480 ±1%	B57352V5104F360	
-40 + 150	100	±5	4386	4455	4480 ±1%	B57352V5104J360	
EIA case size 0402	– general	LED illumin	ation				
-40 + 125	10	±1	3380	3435	3455 ±1%	B57230V2103F260	
-40 + 125	10	±5	3380	3435	3455 ±1%	B57230V2103J260	
–40 + 125	10	±5	3940	3980	4000 ±3%	B57221V2103J060	
–40 + 125	22	±5	4473	4548	4575 ±3%	B57261V2223J060	
-40 + 125	47	±5	3940	3980	4000 ±3%	B57221V2473J060	
EIA case size 0603	– general	LED illumin	ation				
-40 + 125	10	±1	3380	3435	3455 ±1%	B57330V2103F260	
-40 + 125	10	±5	3380	3435	3455 ±1%	B57330V2103J260	
–40 + 125	10	±3	3940	3980	4000 ±3%	B57321V2103H060	
–40 + 125	10	±5	3940	3980	4000 ±3%	B57321V2103J060	
-40 + 125	22	±3	4386	4455	4480 ±3%	B57371V2223H060	
–40 + 125	22	±5	4386	4455	4480 ±3%	B57371V2223J060	
–40 + 125	47	±3	4386	4455	4480 ±3%	B57371V2473H060	
–40 + 125	47	±5	4386	4455	4480 ±3%	B57371V2473J060	
-40 + 125	100	±1	4386	4455	4480 ±1%	B57374V2104F060	
-40 + 125	100	±5	4386	4455	4480 ±1%	B57374V2104J060	
–40 + 125	470	±3	4386	4455	4480 ±3%	B57371V2474H060	
-40 + 125	470	±5	4386	4455	4480 ±3%	B57371V2474J060	

The table is a selection of recommended types. Special tolerances at selected working temperature can be offered upon request. See enclosed CD-ROM for data sheets and further details.

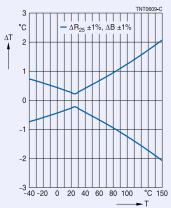
Application examples for SMD NTC thermistors

Characteristics

R (T) characteristics



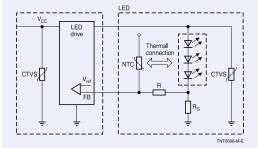
Temperature sensing accurancy



A web-based R/T curve calculation tool is available at http://www.epcos.com/designtools/ntc/index.html

Application examples

Simplified circuit example: LED module



- LED modules for indoor and outdoor illumination
- LED retrofit bulbs and tubes
- LED for consumer and entertainment applications
- LED automotive lighting
- LED industrial applications

CTVS is a ceramic transient voltage suppressor for the ESD protection of LEDs. More information about CTVS for LED applications is available upon request.

Simplified circuit example: RGB backlight

