# Schottky Barrier Rectifier multicomp



### Features:

- For Surface Mounted Applications
  - Low Profile Package
- Built-In Strain Relief
- Metal Silicon Junction, Majority Carrier Conduction
- High Surge Capability
- Low Power Loss, High Efficiency
- For Use In Low Voltage High Frequency Inverters, Free Wheeling And Polarity Protection Applications
- Guard Ring for over voltage protection
- High Temperature Soldering Guaranteed : 250°C/10 Seconds At Terminals

RoHS

**Compliant** 

## **Mechanical Data**

- · Case: JEDEC DO-214AC, molded plastic over passivated chip
- Terminals : Solder plated, solderable per MIL-STD-750, Method 2026
- Polarity : Colour band denotes cathode end
- Weight : 0.002oz, 0.064g

# **Maximum Ratings and Thermal Characteristics**

Ratings at 25°C ambient temperature unless otherwise specified

Characteristic	Symbol	B120-13-F	B130-13-F	B140-13-F	Units
Maximum repetitive peak reverse voltage	Vrrm	20	30	40	V
Maximum RMS voltage	VRWS	14	21	28	V
Maximum DC blocking voltage	V dc	20	30	40	V
Maximum average forward rectified current at $T_L$ = See Fig. 1.	IF(AV)		1		А
Peak forward surge current 8.3ms single half-sine-wave	Ігѕм		30		A
Maximum instantaneous forward voltage at $I_{FM}$ = 1A (Note 1)	VF		0.5		V
Maximum DC reverse current (Note 1) T <sub>A</sub> = 25°C at rated DC blocking voltage T <sub>A</sub> = 100°C	IR		0.5 10		mA
Typical thermal resistance (Note 2)	Reja Rejl		88 20		°C/W
Operating junction and storage temperature range	TJ, TSTG		-55 to +125		°C

#### Notes:

(1) Pulse test:300 $\mu$ S pulse width,1%duty cycle.

(2) PCB mounted with 0.2" × 0.2" (5 × 5mm<sup>2</sup>) copper pad areas.

www.element14.com www.farnell.com www.newark.com

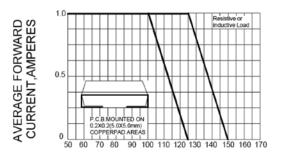


PEAK FORWARD SURGE

CURRENT, AMPERES

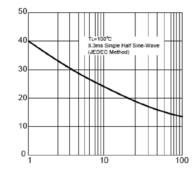
#### FIG.1 - FORWARD DERATING CURVE

#### FIG.2- PEAK FORWARD SURGE CURRENT



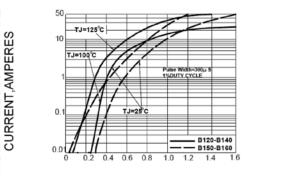
LEAD TEMPERATURE °C

FIG.3 - TYPICAL FORWARD CHARACTERISTICS

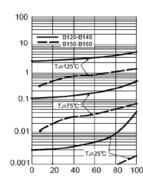


NUMBER OF CYCLES AT 60Hz

#### FIG.4 -- TYPICAL REVERSE CHARACTERISTICS



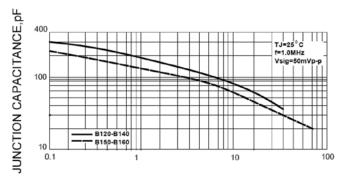
INSTANTANEOUS FORWARD VOLTAGE, VOLTS



PERCENT OF RATED PEAK REVERSE VOLTAGE,%

#### FIG.5-TYPICAL JUNCTION CAPACITANCE

INSTANTANEOUS REVERSE CURRENT, MICROAMPERES



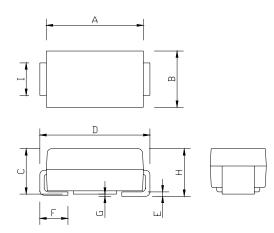
REVERSE VOLTAGE, VOLTS

www.element14.com www.farnell.com www.newark.com

INSTANTANEOUS FORWARD



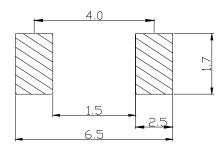
# Package Outline Dimensions



DO-214AC(SMA)				
Dim.	Min.	Max.		
А	4.25	4.65		
В	2.4	2.8		
С	1.85	2.15		
D	4.85	5.35		
E	0.2 Typ.			
F	0.9	1.5		
G	0.2 Max.			
н	1.9	2.3		
I	1.35	1.65		

**Dimensions : Millimetres** 

# **Soldering Footprint**



**Dimensions : Millimetres** 

## **Package Information**

Device	Package	Shipping
B120 -13-F B130 -13-F B140 -13-F	DO-214AC(SMA)	5,000 / Tape & Reel

## Part Number Table

Description	Part Number	
Schottky Barrier Rectifier	B120-13-F	
	B130-13-F	
	B140-13-F	

Important Notice : This data sheet and its contents (the "Information") belong to the members of the Premier Farnell group of companies (the "Group") or are licensed to it. No licence is granted for the use of it other than for information purposes in connection with the products to which it relates. No licence of any intellectual property rights is granted. The Information is subject to change without notice and replaces all data sheets previously supplied. The Information supplied is believed to be accurate but the Group assumes no responsibility for its accuracy or completeness, any error in or omission from it or for any use made of it. Users of this data sheets hould check for themselves the Information and the suitability of the products for their purpose and not make any assumptions based on information included or omitted. Liability for loss or damage resulting from any reliance on the Information or use of it (including liability resulting from negligence or where the Group was aware of the possibility of such loss or damage arising) is excluded. This will not operate to limit or restrict the Group's liability for death or personal injury resulting from its negligence. Multicomp is the registered trademark of the Group. © Premier Farnell plc 2012.

www.element14.com www.farnell.com www.newark.com

