

## **SAW Components**

SAW resonator Short range devices

## Series/type: Ordering code:

R821 B39321R 821H210

Date: Version: June 17, 2013 2.0

© EPCOS AG 2015. Reproduction, publication and dissemination of this publication, enclosures hereto and the information contained therein without EPCOS' prior express consent is prohibited.

EPCOS AG is a TDK Group Company.

## **公TDK**

315.00 MHz

**R821** 

## **SAW Components**

### **SAW** resonator

Data sheet

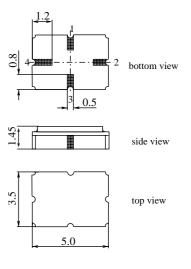
SMD

### Application

- 1-port resonator
- Provides reliable, fundamental mode, quartz frequency stabilization i.e. in transmitters or local oscillators

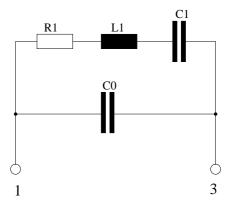
### Features

- Package size 5.0 x 3.5 x 1.45 mm<sup>3</sup>
- Package code QCC4A
- RoHS compatible
- Approximate weight 0.1 g
- Package for Surface Mount Technology (SMT)
- Ni, gold-plated terminals
- Lead free soldering compatible with J STD20C
- Passivation layer Elpas
- AEC-Q200 qualified component family
- Electrostactic Sensitive Device (ESD)



#### **Pin configuration**

- 1 Input
- 3 Output, grounded in 1-port conf.
- 2,4 Ground (case)



Please read *cautions and warnings and important notes* at the end of this document.

# **公TDK**

## **SAW Components**

## **SAW** resonator

**Data sheet** 

## **Characteristics**

Reference temperature:	Τ <sub>Α</sub>	= 25 °C
Terminating source impedance:	Z <sub>S</sub>	= 50 Ω
Terminating load impedance:	$Z_L$	= 50 Ω

		min.	typ.	max.	
Center frequency <sup>1)</sup>	f <sub>C</sub>	314.925	315.000	315.075	MHz
Minimum insertion attenuation	$lpha_{min}$	_	1.5	1.9	dB
Unloaded quality factor	Q <sub>U</sub>	9400	13000		
Ageing of f <sub>C</sub>		—		-50/+50	ppm
Equivalent circuit elements					
Motional capacitance	C <sub>1</sub>	_	2.136		fF
Motional inductance	L <sub>1</sub>	_	119.5		μH
Motional resistance	$R_1$	_	18	25	Ω
Parallel capacitance <sup>2)</sup>	C <sub>0</sub>	_	2.8	—	pF
Temperature coefficient of frequency <sup>3)</sup>	TC <sub>f</sub>	—	-0.032		ppm/K <sup>2</sup>
Turnover temperature	Τ <sub>0</sub>	20		50	°C

SMD

<sup>1)</sup> Center frequency is defined as maximum of the real part of the admittance. <sup>2)</sup> If used in two port configuration (pin 2 - input, pin 5 - output) C<sub>0</sub> is reduced by approx. 0.3 pF. <sup>3)</sup> Temperature dependence of  $f_C$ :  $f_C(T_A) = f_C(T_0) (1 + TC_f (T_A - T_0)^2)$ 

## **Maximum ratings**

Operable temperature range	Т	-45/+125	°C
Storage temperature range	T <sub>stg</sub>	-45/+125	°C
DC voltage	V <sub>DC</sub>	12	V
Source power	Ps	0	dBm

**R821** 

315.00 MHz

## **公TDK**

315.00 MHz

**R821** 

**SAW Components** 

#### SAW resonator

Data sheet

SMD

### References

Туре	R821
Ordering code	B39321R 821H210
Marking and package	C61157-A7-A86
Packaging	F61074-V8175-Z000
Date codes	L_1126
Soldering profile	S_6001
RoHS compatible	RoHS-compatible means that products are compatible with the requirements according to Art. 4 (substance restrictions) of Directive 2011/65/EU of the European Parliament and of the Council of June 8 <sup>th</sup> , 2011, on the restriction of the use of certain hazardous substances in electrical and electronic equipment ("Directive") with due regard to the application of exemptions as per Annex III of the Directive in certain cases.
Coils	See Inductor pdf-catalog <u>http://www.tdk.co.jp/tefe02/coil.htm#aname1</u> and Data Library for circuit simulation <u>http://www.tdk.co.jp/etvcl/index.htm</u>

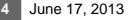
For further information please contact your local EPCOS sales office or visit our webpage at <a href="http://www.epcos.com">www.epcos.com</a>.

#### Published by EPCOS AG Systems, Acoustics, Waves Business Group P.O. Box 80 17 09, 81617 Munich, GERMANY

© EPCOS AG 2013. This brochure replaces the previous edition.

For questions on technology, prices and delivery please contact the Sales Offices of EPCOS AG or the international Representatives.

Due to technical requirements components may contain dangerous substances. For information on the type in question please also contact one of our Sales Offices.





The following applies to all products named in this publication:

- 1. Some parts of this publication contain statements about the suitability of our products for certain areas of application. These statements are based on our knowledge of typical requirements that are often placed on our products in the areas of application concerned. We nevertheless expressly point out that such statements cannot be regarded as binding statements about the suitability of our products for a particular customer application. As a rule, EPCOS is either unfamiliar with individual customer applications or less familiar with them than the customers themselves. For these reasons, it is always ultimately incumbent on the customer to check and decide whether an EPCOS product with the properties described in the product specification is suitable for use in a particular customer application.
- 2. We also point out that in individual cases, a malfunction of electronic components or failure before the end of their usual service life cannot be completely ruled out in the current state of the art, even if they are operated as specified. In customer applications requiring a very high level of operational safety and especially in customer applications in which the malfunction or failure of an electronic component could endanger human life or health (e.g. in accident prevention or life-saving systems), it must therefore be ensured by means of suitable design of the customer application or other action taken by the customer (e.g. installation of protective circuitry or redundancy) that no injury or damage is sustained by third parties in the event of malfunction or failure of an electronic component.
- 3. The warnings, cautions and product-specific notes must be observed.
- 4. In order to satisfy certain technical requirements, some of the products described in this publication may contain substances subject to restrictions in certain jurisdictions (e.g. because they are classed as hazardous). Useful information on this will be found in our Material Data Sheets on the Internet (www.epcos.com/material). Should you have any more detailed questions, please contact our sales offices.
- 5. We constantly strive to improve our products. Consequently, the products described in this publication may change from time to time. The same is true of the corresponding product specifications. Please check therefore to what extent product descriptions and specifications contained in this publication are still applicable before or when you place an order. We also reserve the right to discontinue production and delivery of products. Consequently, we cannot guarantee that all products named in this publication will always be

quently, we cannot guarantee that all products named in this publication will always be available. The aforementioned does not apply in the case of individual agreements deviating from the foregoing for customer-specific products.

- 6. Unless otherwise agreed in individual contracts, all orders are subject to the current version of the "General Terms of Delivery for Products and Services in the Electrical Industry" published by the German Electrical and Electronics Industry Association (ZVEI).
- 7. The trade names EPCOS, BAOKE, Alu-X, CeraDiode, CeraLink, CSMP, CSSP, CTVS, DeltaCap, DigiSiMic, DSSP, FilterCap, FormFit, MiniBlue, MiniCell, MKD, MKK, MLSC, MotorCap, PCC, PhaseCap, PhaseCube, PhaseMod, PhiCap, SIFERRIT, SIFI, SIKOREL, SilverCap, SIMDAD, SiMic, SIMID, SineFormer, SIOV, SIP5D, SIP5K, ThermoFuse, WindCap are trademarks registered or pending in Europe and in other countries. Further information will be found on the Internet at www.epcos.com/trademarks.

5

## **Mouser Electronics**

Authorized Distributor

Click to View Pricing, Inventory, Delivery & Lifecycle Information:

EPCOS: B39321R821H210 B39321R0821H210