Surface Mount WLAN Antenna (2710MHz)

AMCA52-2R710G-S1F-T



RoHS / RoHS II Compliant

5.2 x 2.1 x 1.0mm

Moisture Sensitivity Level (MSL) - MSL = 1

FEATURES:

- 2710MHz, Bandwidth ≥200MHz
- Suitable for RoHS compliant reflow
- Gain 2.5dBi (Peak) / 0.5dBi (Average)
- VSWR <2:1
- Small size 5.2 x 2.1 x 1.0mm (0.204 x 0.082 x 0.039inch)
- Non Ground Mounting type.
- Power Handling 3W Max
- Matched to 50 Ohm

> APPLICATIONS:

- Wireless application WiMax bands.
- User Equipments (UE), e.g. dongles, modems
- User Equipments applications covering 2710MHz WiMax bands.
- Alternative to larger PCB solution

> STANDARD SPECIFICATIONS

Maximum Ratings

Item	Value		
Operating Temperature Range	-40°C to + 85°C		
Storage Temperature Range	-10°C ~ +40 and RH °C 70% (Max.)		

Electrical Characteristics

Item	Spec		
Frequency	2710MHz		
Bandwidth ≥200 MHz			
Peak Gain	2.5 dBi typ.		
Average Gain	Gain 0.5 dBi typ		
VSWR	<2:1		
Impedance	Impedance 50 Ohm		
Power Capability	3W max		

PART IDENTIFICATION:

AMCA52-2R710G-S1F-T4

Packaging

Blank: Bulk or Cut Tape T4: T/R 4000pcs per reel

ABRACON III

CERTIFIED

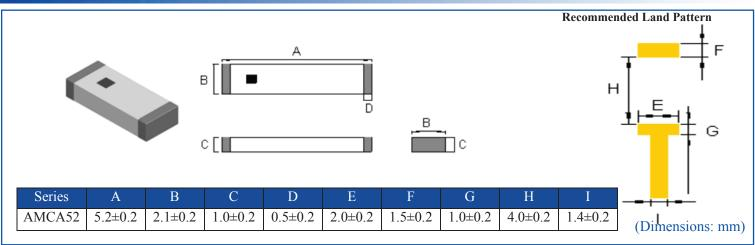
Surface Mount WLAN Antenna (2710MHz)

AMCA52-2R710G-S1F-T

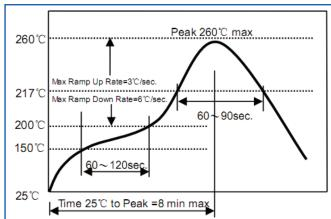


5.2 x 2.1 x 1.0mm

OUTLINE DIMENSIONS:



REFLOW PROFILE:

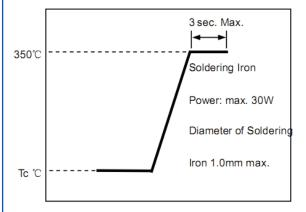


- Preheat condition: 150 ~200 /60~120°C sec.
- Allowed time above 217°C: 60~90sec.
- Max temp: 260°C
- Max time at max temp: 10sec.
- Solder paste: Sn/3.0Ag/0.5Cu
- Allowed Reflow time: 2x max

[Note: The reflow profile in the above table is only for qualification and is not meant to specify board assembly profiles. Actual board assembly profiles must be based on the customer's specific board design, solder paste and process, and should not exceed the parameters as the Reflow profile shows.]

MANUAL SOLDERING

Pre-heating Temperature: 120°C, 60°C ~ 300 sec.



- Iron soldering power: Max.30W.
- Pre-heating: 150 / 60 sec. °C.
- Soldering Tip temperature: 350 Max. °C.
- Soldering time: 3 sec Max.
- Solder paste: Sn/3.0Ag/0.5Cu.
- Max 1 times for iron soldering.
- Soldering Temperature: 340°C±5°C, 5sec max per each terminal.

[Note: Take care not to apply the tip of the soldering iron to the terminal electrodes.]



REVISED: 05.17.2017

ABRACON IS
ISO9001-2008

CERTIFIED

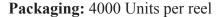
Surface Mount WLAN Antenna (2710MHz)

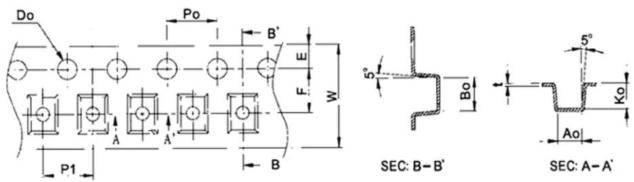
AMCA52-2R710G-S1F-T



5.2 x 2.1 x 1.0mm

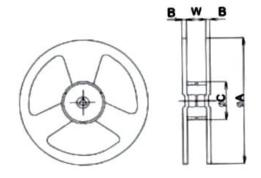
TAPE & REEL:





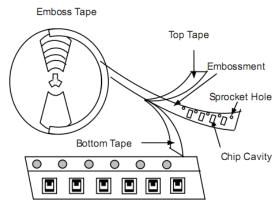
W	12.0±0.10	D0	1.50 +0.10 / - 0.0
P1	8.0±0.10	P0	4.0±0.10
E	1.75±0.10	K0	1.20±0.10
F	5.50±0.15	A0	2.35±0.10

Reel Dimensions



	Type	Spec	Dimensions (mm)			
	Туре		A	W	C	В
	AMCA52	13"*12mm	330±1	12.5±0.2	100±0.5	2.3±0.2
L	711VIC/132	15 1211111	330±1	12.3=0.2	100±0.5	2.3±0.2

Mounting Direction of Tape on Reel



Note: The sprocket holes are to the right as the tape is pulled toward the user.

www.abracon.com

(Dimensions: mm)

ATTENTION: Abracon Corporation's products are COTS - Commercial-Off-The-Shelf products; suitable for Commercial, Industrial and, where designated, Automotive Applications. Abracon's products are not specifically designed for Military, Aviation, Aerospace, Life-dependant Medical applications or any application requiring high reliability where component failure could result in loss of life and/or property. For applications requiring high reliability and/or presenting an extreme operating environment, written consent and authorization from Abracon Corporation is required. Please contact Abracon Corporation for more information.



REVISED: 05.17.2017

Mouser Electronics

Authorized Distributor

Click to View Pricing, Inventory, Delivery & Lifecycle Information:

ABRACON:

AMCA52-2R710G-S1F-T4 AMCA52-2R710G-S1F-T